STATE OF PUBLIC TRANSPORTATION REPORT 2022 - UPDATE

Pierre Gaunaurd Transportation Planner

Regional Public Transportation Subcommittee January 24, 2023



Presentation Items

- Purpose
- Background on the State of Public Transportation Report
- First Preview of 2022 Report Contents
- Next Steps



Purpose

- The purpose of the report is to provide a snapshot of public transportation activities in the region
- The report includes transit assets, ridership, and financial data, however the focus is on recent accomplishments and upcoming activities
- Data comes from the 2021 National Transit Database, which was released October 2022
- Accomplishments, plans, and studies come from past TPB RPTS meetings, input from organizational representatives, and web sources

STATE OF PUBLIC TRANSPORTATION

2021 Report July 6, 2022 DRAFT











Sections of the SOPTR

Executive Summary

 Overview of regional transit statistics in the national capital region by mode

Part I: COVID-19's Continued Impact on Public Transportation

- Overview of the health/safety actions taken and evolving responses by operators
- Impact on transit ridership numbers

Part II: Fixed Route Transit Services

 Profile sheets that include information on ridership, operational expenses, fleet size, number of routes, and bus stops.

Part III: Other Public Transit Services

Provides info. on other transit services
 (ex. paratransit and commuter services)

Part IV: Regional Public Transportation Organizations

 Information on organizations that operate, or provide research/project development for public transportation

Part V: Public Transportation Accomplishments

 Significant transportation projects or studies occurring during CY 2022

Part VI: Transportation Planning Board

 Information on how the TPB is assisting with regional public transportation



Review of 2022 Regional Activities

- Most onboard mask mandates lifted between April 18-19.
- Metrorail's Silver Line Phase 2 opens, extending heavy rail transit to Dulles International Airport and Loudoun County.
- Montgomery County's Brookville Bus Depot inaugurates its new solar microgrid, "the largest solar bus charging infrastructure project in the United States..."
- NVTC launches its transit dashboard, offering searchable and visualized fleet, ridership, performance, and other data on transit providers operating in Northern Virginia.
- PRTC/Omniride replaces an underutilized bus route with a new microtransit service operating in Manassas and Manassas Park







2022 SOPTR Preview: Bus Fleet Stats

Regional Bus Fleet Totals

(Local & Commuter)

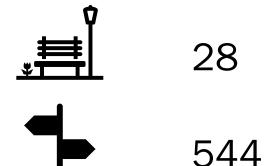


3,031

Not Including MetroBus Fleet

1,443

Regional LOTS Median Bus Stops/Routes



Maryland LOTS Totals

Routes





Stops

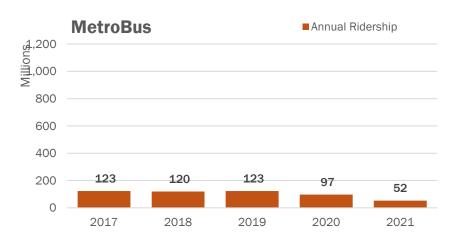
Virginia LOTS Totals

Routes Stops

5,872

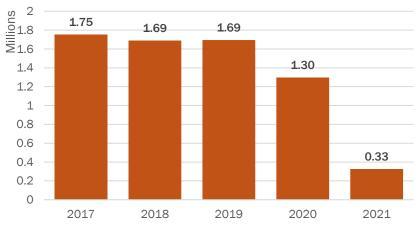


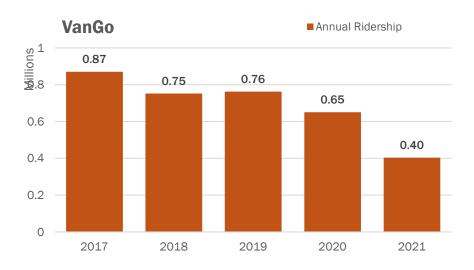
2022 SOPTR Preview: Ridership





Loudoun County







2022 SOPTR Preview: Revenue/Expenses











2022 SOPTR Preview: Electric Buses

64 Battery Electric Buses in Service Across COG Region (incl. MetroBus)



14

1 27

22

D.C. Circulator (14)

Ride-On (14)

DASH (14)

*Blue = State Operator with Highest BEB Share (BEB Total)



2022 SOPTR Preview: Electric Buses

<u>BUSES</u>	Operator	Fleet Tot.	ZEB Fleet Tot. (12/2022)	Charger Types	BEB Fleet %
DC	Circulator	72	14	Plug-in	19.44%
MD	RideOn	382	14	Plug- in/Pantograph	3.66%
				down	
	TheBus	105	4		3.81%
	TransIT	44	9	Plug-in	20.45%
	VanGO	24	0	n/a	0.00%
VA	Fairfax Connector	346	8	Plug-in	2.31%
	CUE	12	0	n/a	0.00%
	Loudoun County Transit	112	0	n/a	0.00%
	ART	78	0	n/a	0.00%
_	DASH	101	14	Plug-in	13.86%
	OmniRide/PRTC	167	0	n/a	0.00%
WMATA	MetroBus (Reg/Express)	1,588	1	Plug-in	0.06%
TOTAL		3,031	64		



Next Steps

- Receive and process questionnaires to gather information from public transit providers
- Catalog 2022's major transit events and operator accomplishments in the region
- Provide regular updates on the progress of the 2022 SOPTR
- Provide drafts for input, questions, or comments
- Presentation to TPB Tech
- Final report by June 2023



Pierre Gaunaurd

Transportation Planner pgaunaurd@mwcog.org

mwcog.org/TPB

Metropolitan Washington Council of Governments 777 North Capitol Street NE, Suite 300 Washington, DC 20002

