TFS Item # 3

2015 CLRP

Financially Constrained Long Range Transportation Plan for the National Capital Region

AIR QUALITY CONFORMITY ANALYSIS

of the 2015 CLRP Amendment and the FY2015-2020 TIP

Presentation to the Travel Forecasting Subcommittee September 28, 2015



Air Quality Conformity 2015 CLRP Amendment and FY2015-2020 TIP Technical Approach

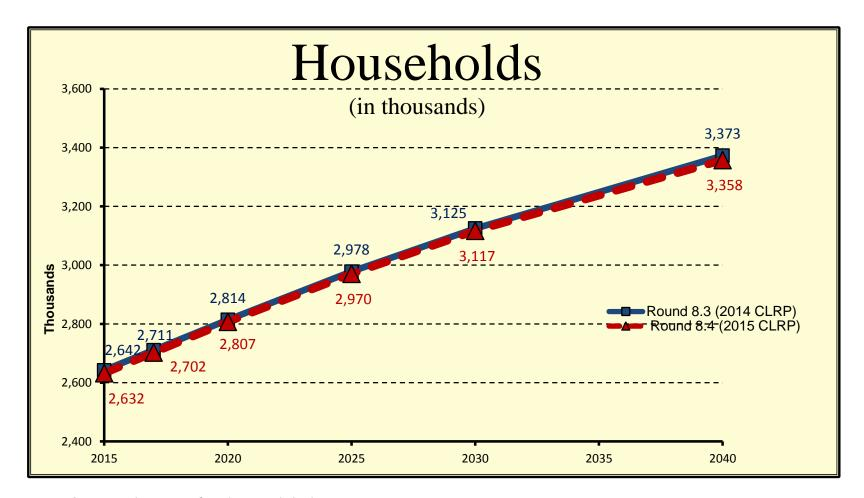
Key Technical Inputs and Tools:

- Round 8.4 Cooperative Forecasts NEW (presentations: <u>TPB Tech Feb 6 & TPB March 18</u>)
- "Regionally Significant" Transportation Projects NEW (presentation: TPB Feb 18- <u>major changes & project input table</u>)
- Version 2.3.57 Travel Demand Model
- 2014 Vehicle Registration Data (VIN) NEW (presentations: <u>TPB Tech Jan 9</u> & <u>MWAQC TAC</u> Jan 13)
- EPA's MOVES2014 Mobile Emissions Model NEW (presentation: <u>MWAQC TAC</u> Feb 10 & <u>TPB Tech April 3</u>)

NOTE: Detailed presentations were given to the TPB, the TPB Technical Committee, and MWAQC TAC on the 'NEW' items in the January – April timeframe. Links to the presentations are included with each item above.



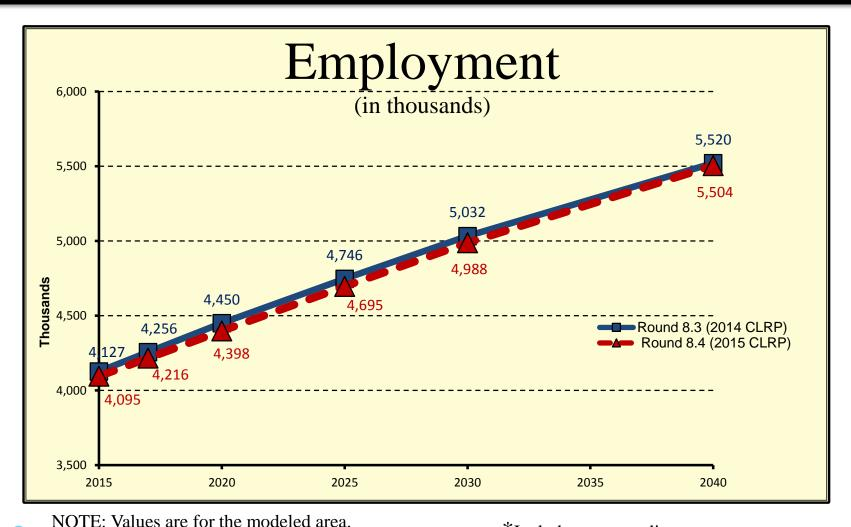
Air Quality Conformity 2015 CLRP Amendment and FY2015-2020 TIP Round 8.4 Cooperative Forecasts





NOTE: Values are for the modeled area. National Capital Region Transportation Planning Board

Air Quality Conformity 2015 CLRP Amendment and FY2015-2020 TIP Round 8.4 Cooperative Forecasts





NoTE: Values are for the mon National Capital Region Transportation Planning Board *Includes census adjustment

Air Quality Conformity 2015 CLRP Amendment and FY2015-2020 TIP 2014 Vehicle Registration Data

The Region's Vehicle Fleet:

- Inventoried every three years using VIN data
- ✤ 3.9 million vehicles increasing through time
- ✤ Average age 9.5 years aging through time
- Vehicle type and age distribution used in analysis



MOVES2014 (released in July 2014):

Includes New Federal Programs

- \checkmark Tier 3 emission standards for cars and trucks
- \checkmark Tier 3 fuel standards
- $\checkmark \quad CAFE \text{ standards}$
- ✓ Medium and heavy duty engine and vehicle GHG standards
- ✓ Light duty vehicle GHG standards

Includes New Science

- \checkmark Improved emission rates for gasoline sulfur and ethanol
- ✓ Improved temperature effects on emissions
- ✓ Improved evaporative and PM emissions calculations methods

Includes Methodological Changes

- ✓ Combination long-haul truck 'hoteling'
- ✓ Combination long-haul truck start emissions eliminated



Air Quality Conformity 2015 CLRP Amendment and FY2015-2020 TIP Technical Approach

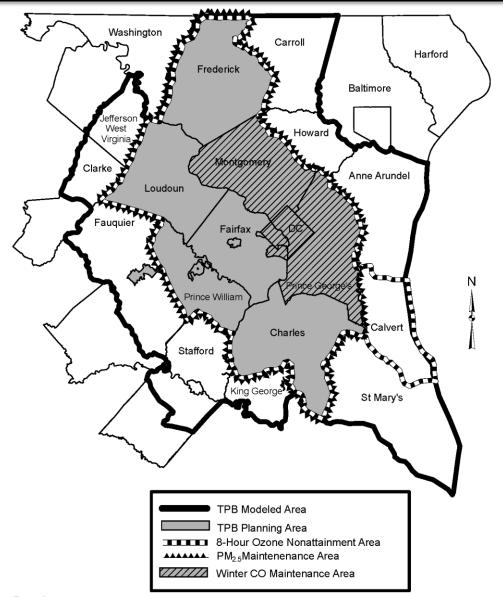
Analysis Years:

2015, 2017, 2020*, 2025**, 2030**, 2040**

*The 2020 analysis year is included only to provide transit constraint data for later years. **Includes Multiple VDOT I-66 Alternatives



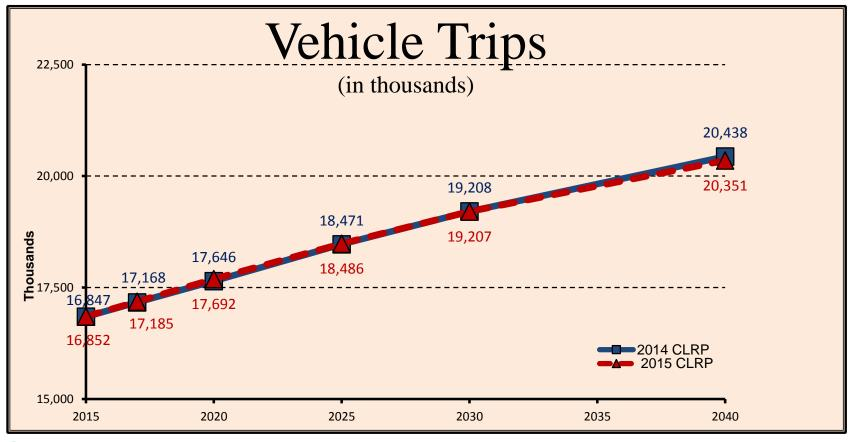
TPB Transportation Planning Area and Washington, DC-MD-VA Nonattainment & Maintenance Areas





Air Quality Conformity 2015 CLRP Amendment and FY2015-2020 TIP Travel Demand Summary

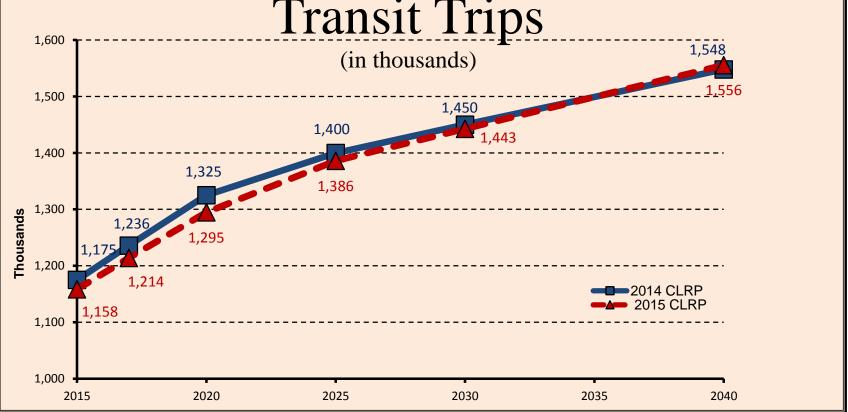
Average Weekday Traffic Modeled Area





Air Quality Conformity 2015 CLRP Amendment and FY2015-2020 TIP **Travel Demand Summary**

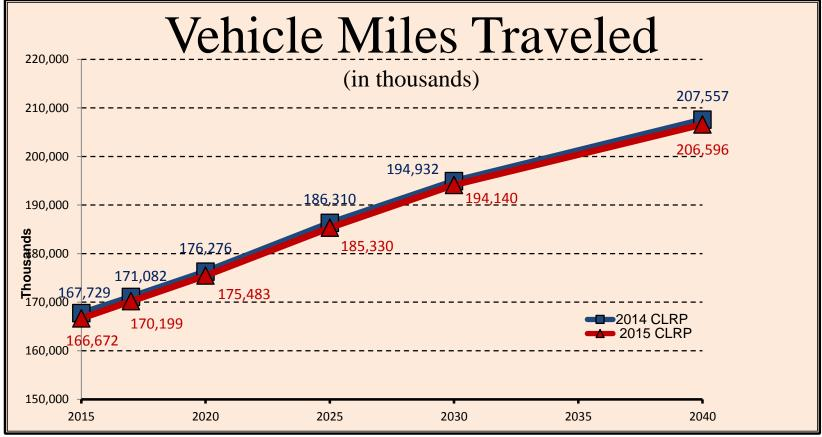
Average Weekday Traffic Modeled Area Transit Trips (in thousands)





Air Quality Conformity 2015 CLRP Amendment and FY2015-2020 TIP Travel Demand Summary

Average Weekday Traffic Modeled Area





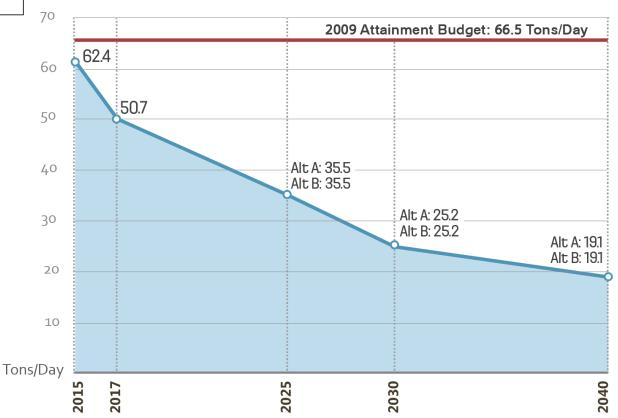
Air Quality Conformity 2015 CLRP Amendment and FY2015-2020 TIP **Pollutants**

- Volatile Organic Compounds (VOC)
- Nitrogen Oxides (NOx)
- PM_{2.5} Precursor NOx
- Direct Fine Particles (PM_{2.5})
- Wintertime Carbon Monoxide (CO)



NOTE: The Mobile Budget shown was developed in 2007, as part of the 8 Hour -Ozone SIP, in response to the 1997 Ozone Standard. This budget, as the most current approved by EPA, is required for use in any conformity analysis assessing ozone season pollutants.

Ozone Season VOC

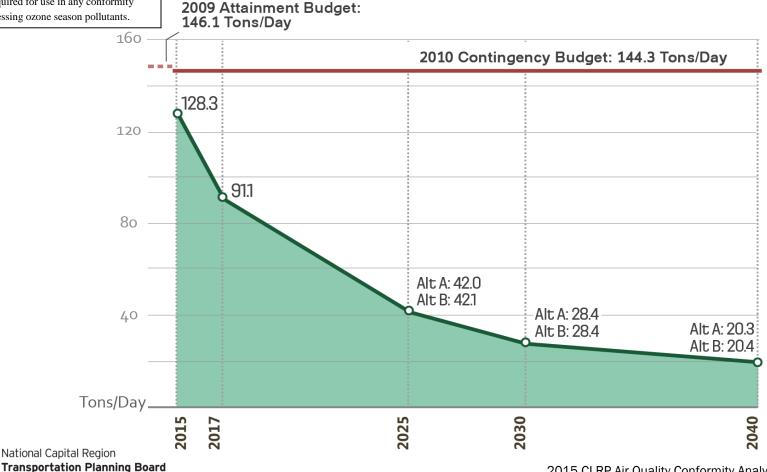


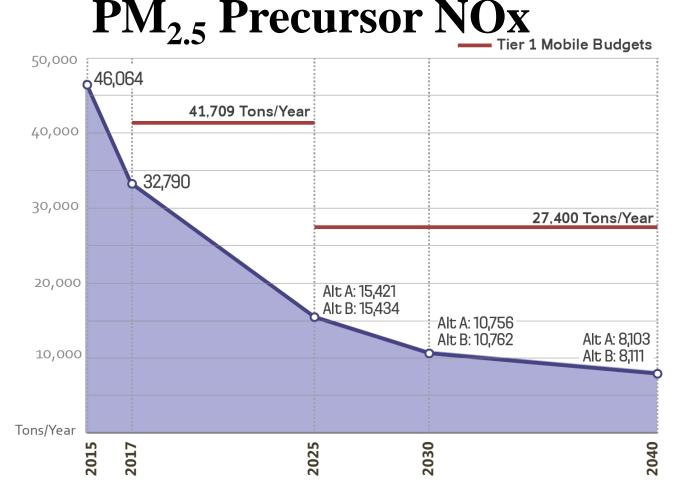


TCMs and TERMS are not included in totals.

NOTE: The Mobile Budgets shown were developed in 2007, as part of the 8-Hour Ozone SIP, in response to the 1997 Ozone Standard. These budgets, as the most current approved by EPA, are required for use in any conformity analysis assessing ozone season pollutants.

Ozone Season NOx

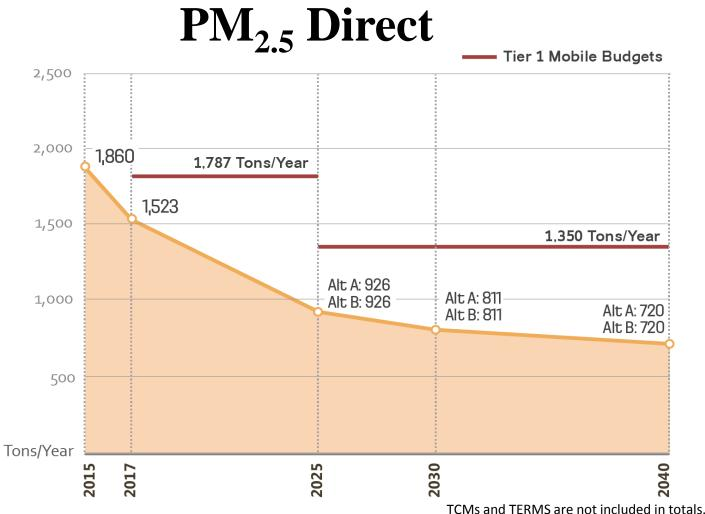






TCMs and TERMS are not included in totals.

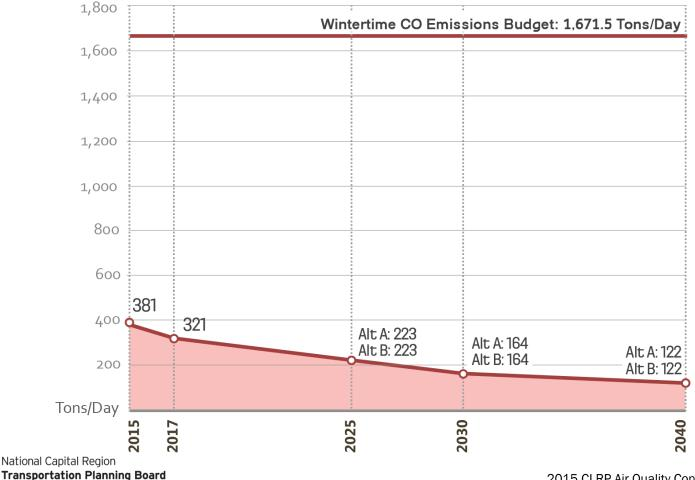
2015 CLRP Air Quality Conformity Analysis \mid 15





.

Wintertime CO



Air Quality Conformity 2015 CLRP Amendment and FY2015-2020 TIP Schedule

Current Disposition of the 2015 CLRP:

- ✤ TPB was briefed on AQC findings on Sept. 16th
- ✤ Public comment period has begun and will close on Oct. 10th
- TPB will consider approval of TIP/CLRP and AQC analysis on Oct. 21st
- Staff will prepare a transmittal package of the latest model inputs/applications files by the end of November



Air Quality Conformity 2014 CLRP Amendment and FY2015-2020 TIP

QUESTIONS?



2015 CLRP Air Quality Conformity Analysis | 19