



Draft Emissions Inventory - Annual PM2.5 SIP

Sunil Kumar

MWAQC Meeting

October 24, 2007



Emissions Inventory Requirements

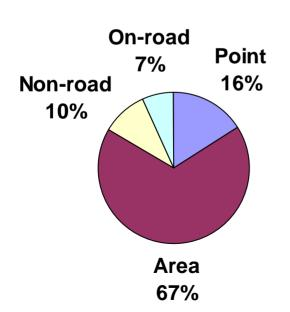
- Base Year 2002 Annual Inventory
 - NOx, SO2, PM2.5, PM10, VOC, NH3

- Attainment Year 2009 Annual Inventories (Controlled & Uncontrolled)
 - NOx, SO2, PM2.5

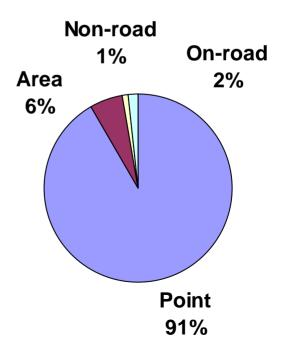


Draft BY 2002 Emissions Inventory

PM2.5BY 2002 Emissions = 25843.77 tpy



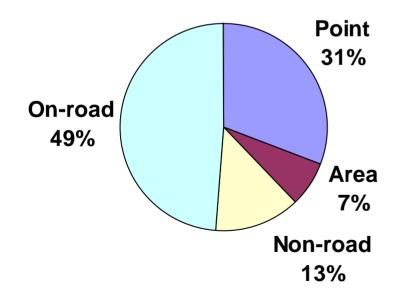
SO2BY 2002 Emissions = 223328.56 tpy



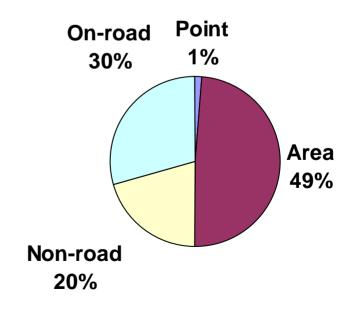


Draft BY 2002 Emissions Inventory

NOx



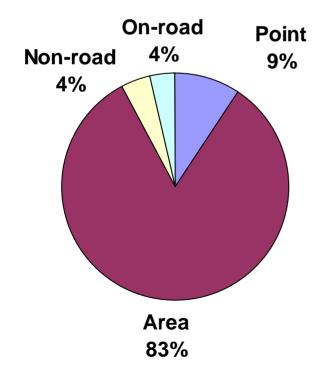
VOC BY 2002 Emissions = 199594.00 tpy BY 2002 Emissions = 148781.83 tpy



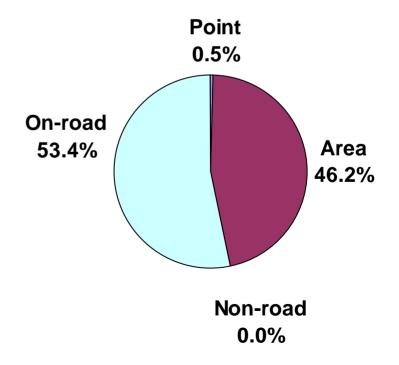


Draft BY 2002 Emissions Inventory

PM10BY 2002 Emissions = 67446.34 tpy



NH3BY 2002 Emissions = 7952.22 tpy





Significant Sources – BY 2002 PM2.5 & precursors Emissions

PM2.5

- Power Plants & Other Industries
- Open Burning Land Clearing Debris
- Residential wood combustion: Woodstoves
- Road Construction
- Nonroad Construction & Mining Equipments
- Lawn & Garden Equipments

NOx

- Motor vehicles
- Power Plants & Other Industries
- Nonroad Construction & Mining Equipments
- Lawn & Garden Equipments



Significant Sources – BY 2002 PM2.5 & precursors Emissions

SO2

- Power Plants & Other Industries
- Coal Combustion Industrial
- Coal Combustion Commercial/Institutional
- Residential Distillate Oil Combustion

VOC

- Motor vehicles
- Commercial & Consumer Solvent Use
- Surface Coating
- Portable Fuel Containers
- Gasoline Storage
- Lawn & Garden Equipments



Significant Sources – BY 2002 PM2.5 & precursors Emissions

PM10

- Power Plants & Other Industries
- Open Burning Land Clearing Debris
- Residential wood combustion: Woodstoves
- Road Construction
- Nonroad Construction & Mining Equipments
- Lawn & Garden Equipments

NH3

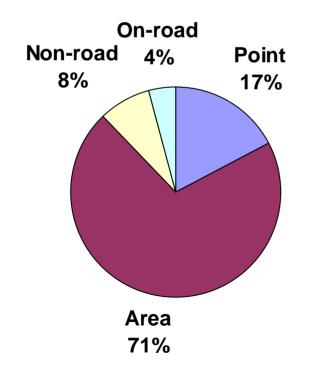
- Motor Vehicles
- Agricultural Production Livestock

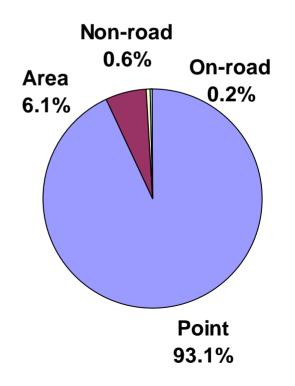


Draft AY 2009 Emissions Inventory

PM2.5

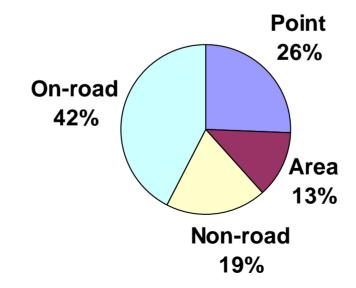
SO2 AY 2009 Emissions = 27158.50 tpy AY 2009 Emissions = 231855.61 tpy





Draft AY 2009 Emissions Inventory

NOX
AY 2009 Emissions = 123024.63 tpy





Significant Sources – AY 2009 PM2.5 & precursors Emissions

PM2.5

- Power Plants & Other Industries
- Open Burning Land Clearing Debris
- Residential wood combustion: Woodstoves
- Road Construction
- Nonroad Construction & Mining Equipments
- Lawn & Garden Equipments

NOx

- Motor vehicles
- Power Plants & Other Industries
- Nonroad Construction & Mining Equipments
- Lawn & Garden Equipments

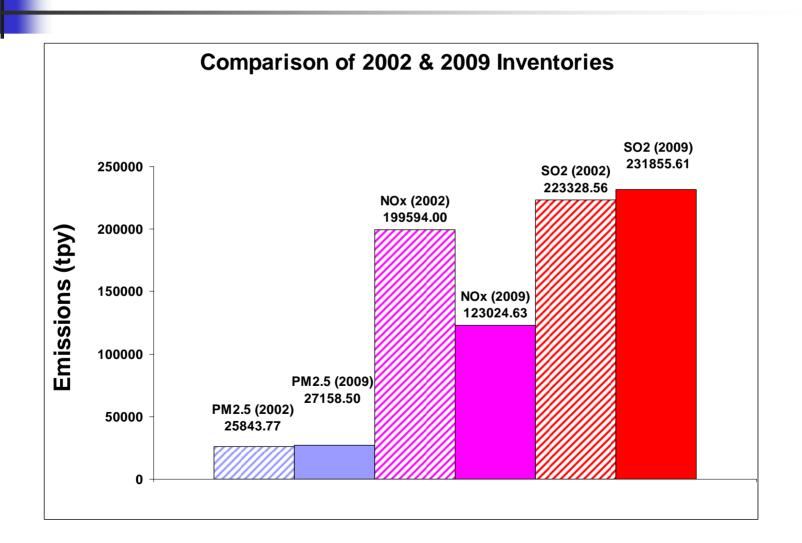


Significant Sources – AY 2009 PM2.5 & precursors Emissions

SO2

- Power Plants & Other Industries
- Coal Combustion Industrial
- Coal Combustion Commercial/Institutional
- Residential Distillate Oil Combustion

Comparison of 2002 & 2009 Emissions Inventories





Control Measures (2002 – 2009)

Point Source

- NOX SIP Call
- Clean Air Interstate Rule (CAIR) VA & DC
- Maryland Healthy Air Act MD
- Utility Reductions (Possum Point Fuel Conversion) -VA



Control Measures (2002 – 2009)

Area Source

 Additional phase-in of reductions from National Locomotives Rule

Nonroad Source

- 2004 Nonroad Heavy Duty Diesel Rule
- Additional phase-in of technology rules implemented by 2002.



Control Measures (2002 – 2009)

Onroad Source

- Heavy-Duty Diesel Engine Rule (2004)
- Heavy-Duty Diesel Engine Rule (2007)
- Tier 2 Motor Vehicle Emission Standards
- I&M Program with Cut-points