

# Guaranteed Ride Home Customer Satisfaction Survey

Fiscal Year 2016 Preliminary Results Baltimore Region

Regional TDM Marketing Group December 20, 2016

We'll get you home. Guaranteed.

# Survey - Online

#### Commuter Connections GRH Satisfaction Survey We'd like to know how you feel about our program. Please take a moment to complete this survey. Your response is greatly appreciated. How would you rate the service you received from our **GRH trip reservation staff?** O Poor O Fair O Good Excellent How would you rate the taxi or rental car service? O Poor O Fair O Good O Excellent How would you rate our response time? O Poor O Fair O Good O Excellent Overall how would you rate our GRH service? O Poor O Fair O Good O Excellent Approximately how many minutes did you wait until receiving your ride?

What was the reason for your GRH trip?
O Sick Child
O Personal Illness
O Unscheduled Overtime
Other Emergency
Please Provide us with any comments about your GRH experience.
<u></u>
Do you consider your comments to be a: (check all that apply)
□ Compliment
□ Suggestion
Complaint
General Comment

Do your comments refer to: (check all that apply)

☐ Taxi or Rental Car Service

Overall Service
Reservation Staff

Response Time

Submit

## Survey Card

#### Thank you for using Guaranteed Ride Home (GRH).

We'd like to know how you feel about our program.

Please take a moment to complete this card and drop it in the mail. Your response is greatly appreciated. Poor Fair Good Excellent 6. What was the reason for your GRH trip? How would you rate the service you received from our GRH trip reservations staff? ☐ Sick Child Overtime ☐ Personal Illness Other Emergency How would you rate the taxi or 7. Your name: (optional) rental car service? How would you rate our response time? 8. Comments: Overall, how would you rate our GRH service? Approximately how many minutes did minutes you wait until receiving your ride? We'll get you home. Guaranteed. 1-800-745-RIDE • www.commuterconnections.org



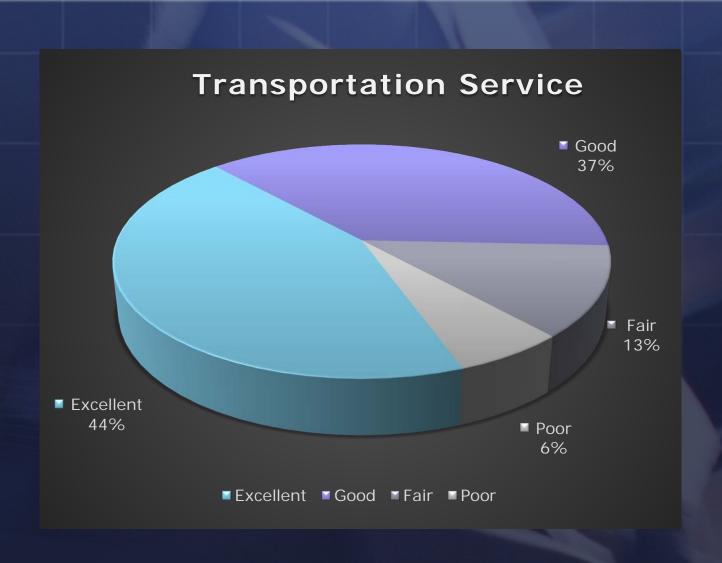
## Survey Response Rate

- 117 surveys sent
- 17 surveys received
- 14.5% return rate

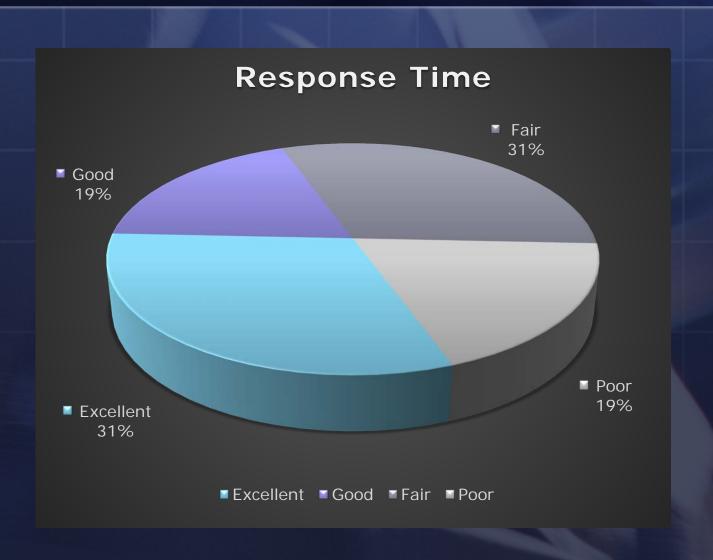
#### Reservations Staff



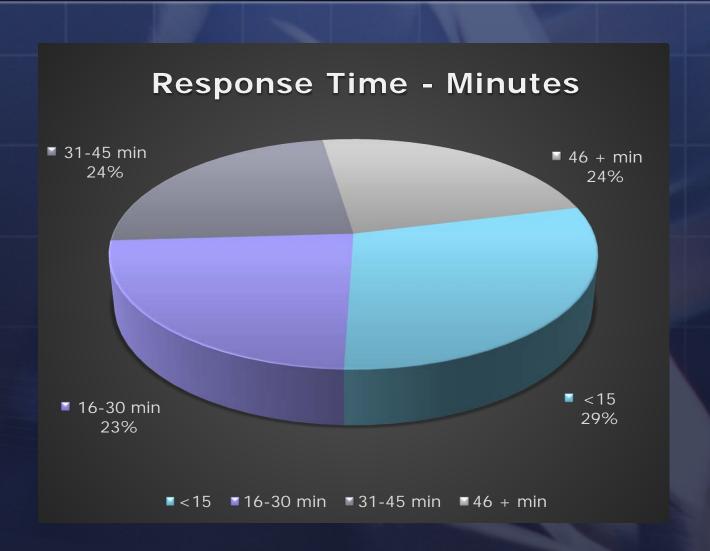
# Transportation Service



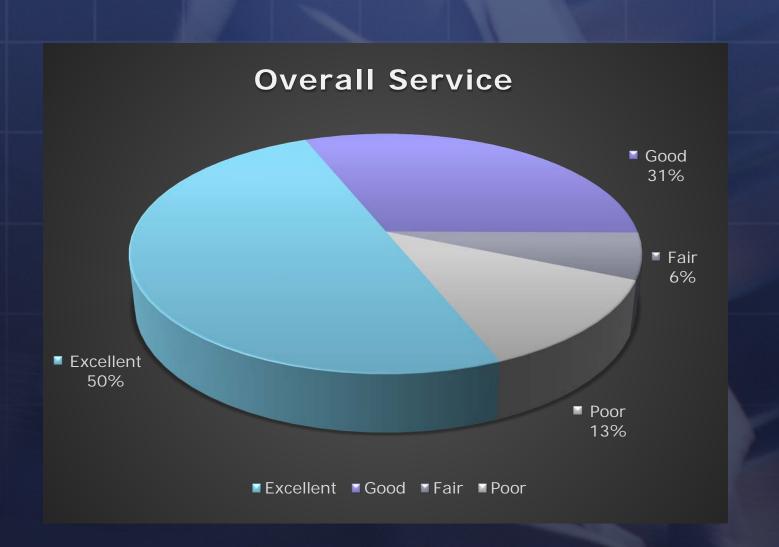
# Response Time Rating



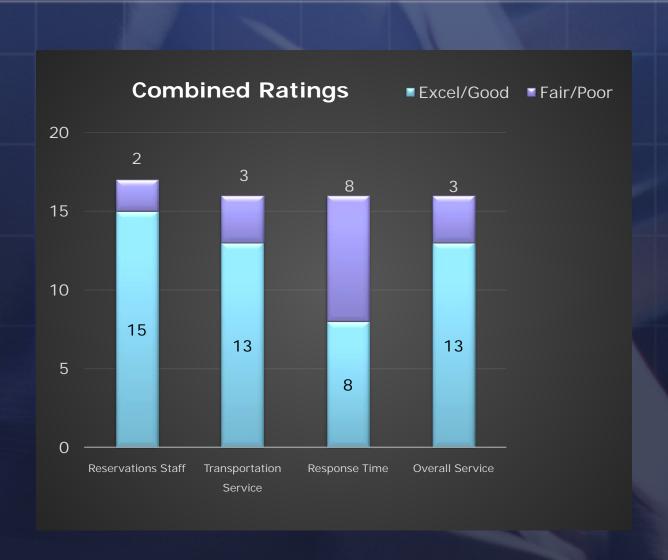
# Response Time Minutes



#### **Overall Service**



# Satisfaction - All Categories



# Trip Reason



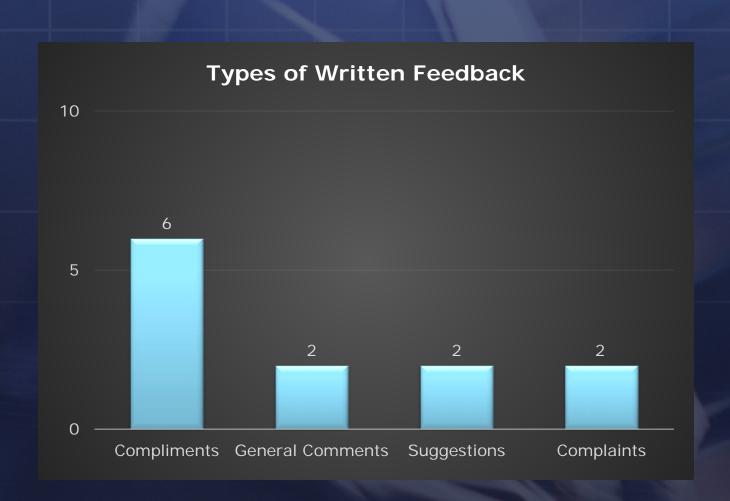
#### FY15 Customer Feedback



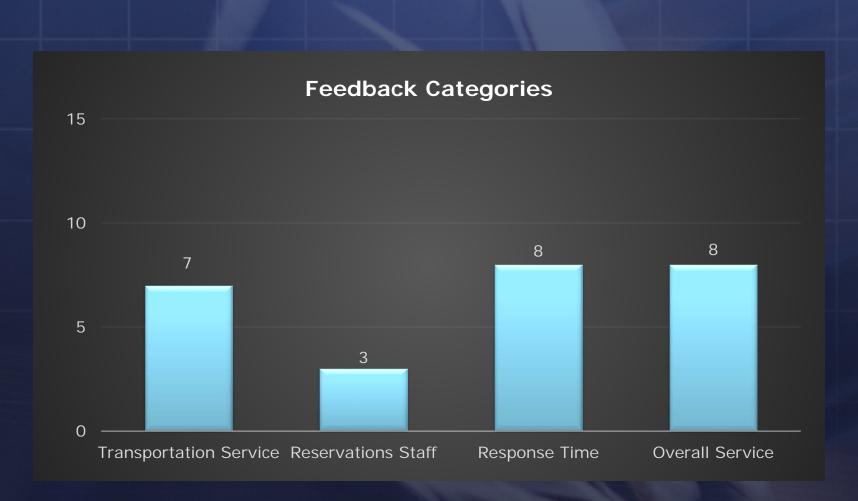
#### FY15 Customer Feedback

- 11 of 17 respondents (65%) provided written responses
  - 6 written responses (54.5%) were of a positive nature.
  - 2 written responses (19%) were regarding areas of improvement.
  - Other responses were either general in nature or suggestions.

# Written Responses - Types



# Written Response Categories



### FY14 Customer Compliments:)

- The driver was very pleasant and polite. This is a wonderful service and offers a peace of mind when unexpected situations arise.
- Driver was very professional and courteous.
- Excellent!
- I am pleased that I was able to get home. You provide a valuable service, which I would recommend to other commuters.
- It was fantastic!!! I had to wait a bit longer for my cab than I expected. But still would highly recommend this service.
- Would rate it overall excellent if wait time was less.

### FY14 Customer Complaints: (

- I work at UMMS and there seems to be a lot of difficulty when needing to use a ride from this location. It is extremely long wait times and very disorganized between GRH and the taxi company representative here. The driver also did not take the correct exit from the highway causing a bigger delay for me to get to my son.
- I was waiting over an hour for a cab in Fells Point (there were cabs just sitting there that were not the one called for me). I was told 20 minutes for my wait. After over an hour of waiting I called a friend to come pick me up and they arrived before the cab.

#### Recap

- 117 surveys distributed.
- 14.5% return rate.
- Overall satisfaction rating 81%.
- Average response wait was 35.5 minutes.
- 53% waited 30 minutes or less.
- Personal Illness was the reason most used GRH.
- Written responses from 65% of survey participants.
- Compliments out weighed criticism 3 to 1.

#### Questions

We'll get you home. Guaranteed.