

Metropolitan Washington Council of Governments

FY 2017 First Half Marketing Campaign Summary Draft Report

Commuter Connections Regional TDM Marketing Group

December 20, 2016



Table of Contents

Table of Contents

| Executive Summary | 1 |
|-----------------------------------|----|
| Introduction | |
| Car Free Day | 8 |
| Ridematching | 25 |
| Guaranteed Ride Home | 34 |
| Direct Mailer | 43 |
| Bike to Work Day | 45 |
| Employer Recognition Awards | 46 |
| 'Pool Rewards | 47 |
| Newsletter and Federal ETC Insert | 50 |

Appendix

| Α. | Performance Measures | 52 |
|----|---|----|
| В. | Digital Advertising Results | 54 |
| C. | Fall Media Schedules | 55 |
| D. | Fall Media Spend | 56 |
| Ε. | Car Free Day Earned Media | 57 |
| F. | Car Free Day Analytics | 59 |
| G. | Commuter Connections Web/Social Analytics | 61 |

Executive Summary

Overview

This document summarizes Commuter Connections marketing activity occurring between July and December 2016. Through the regional TDM Mass Marketing effort, Commuter Connections delivers a brand promise as the regional solution for commuters seeking alternative transportation options within the Washington region. The use of media and other forms of communication at high reach and frequency levels are used to influence commuters most likely to shift away from single occupant vehicle (SOV) travel. The regional marketing campaign also aims to encourage continued use of non-SOV modes of commuting.

The marketing initiative was built on TDM research (demographic, behavioral, and attitudinal aspects of commuters in the Washington region), past campaign experience, network member feedback, and economic conditions. The overall objective of the regional TDM Mass Marketing project is to meet Transportation Emission Reduction Measure (TERM) impact goals.

The regional TDM Mass Marketing initiative promotes Commuter Connections' Ridematching services and Guaranteed Ride Home (GRH) programs. Through effective outreach, the marketing campaign aims to persuade SOV commuters to switch to alternative modes of travel, and current alternative mode users to maintain and increase usage.

Other campaigns include the promotion of Bike to Work Day, Car Free Day, and 'Pool Rewards. Bike to Work Day, held on the third Friday in May celebrates bicycling as a clean, fun, and healthy way to get to work. Car Free Day, held on September 22, serves as an opportunity to promote alternative modes for both commute and non-commute transportation, and encourages commuters and the general public to take the pledge to use car free or car-lite transportation. 'Pool Rewards is a program geared toward encouraging SOV commuters to carpool or vanpool through monetary incentives.

Mass Marketing Campaign

The FY 2017 first half media campaign promoting Ridesharing and GRH uses advertising developed for spring FY 2016, in both audio and visual forms. Radio ads, two Rideshare and two GRH, are running for a total of seven weeks, alternating weeks between Rideshare and GRH. The GRH and RS campaigns kicked-off the last week of September and first week of October, respectively, and continues through December. The total cost of the Rideshare media buy was \$334,547.05, and the total cost of the GRH media buy was \$222,976.25. Estimated total impressions netted by the first half FY 2017 Fall Umbrella campaign are around 83.4 million.

The FY 2017 first half media campaign also included promoting GRH in the Baltimore region using advertising developed for spring FY 2016 radio. Two GRH radio ads ran for a total of eight weeks, starting mid-October through mid-December. The total cost of the GRH Baltimore media buy was \$37,496.90, and estimates to net 3.7 million impressions.

Value Add Promotions

Based on paid media, an estimated \$159,036.00 in value add was negotiated in the form of additional Rideshare and GRH exposure. Value add varies from no-charge radio ads, brief promotional messages, and banner ads on station web sites.

Messaging Strategy

The TDM Mass Marketing campaign promoted Ridesharing with a focus on quality of life - "it's never too early to form good habits." Every day offers the opportunity to make an impression on our younger generation by setting an example of good habits, and allows them to see the good that comes from starting early. While shifting driving responsibility, commuters can spend more time napping, reading, working, talking, or relaxing. Quality of life is improved, stress is reduced, and the overall effort to reduce congestion is positively impacted. Rideshare advertising was placed on network and cable TV, with a mix of music, news, and Hispanic reach on radio stations, as well as social media.

The messaging for GRH is "for life's little emergencies." Simply by registering ahead of time, commuters who use alternative transportation can rest assured that when unexpected issues arise, they can get home - guaranteed. By addressing the worry that using transportation alternatives will leave one stranded in an emergency, Commuter Connections positively overcomes an area of concern and opens the possibility of alternatives to SOV commuting to such an audience. GRH advertising was placed on a mix of music and news radio stations, on social media, and digital media.

Car Free Day

Radio, posters, social media, text messages, donated transit space, and earned media were used to promote Car Free Day 2016. Sponsorships netted 30 prize donations. An additional \$25,945 was negotiated in the form of value added media and promotions. In part, this year's event targeted SafeTrack-impacted commuters and employers. Pledges reached 4,497 which included the 952 college pledges raised during the Car Free Day College Campus Challenge. The total cost of the Car Free Day media buy was \$44,609.65. Total impressions netted by the FY 2017 Car Free Day campaign reached over 5.9 million.

'Pool Rewards

TV, Facebook, and LinkedIn ads are being used to promote 'Pool Rewards during the fall campaign. The campaign started October 3rd and will run through December 25th, alternating on Rideshare weeks only. The campaign is promoting the benefits and cost savings of the 'Pool Rewards program for carpools and vanpools. Communications were created to simplify the steps and help explain how commuters can register for the program. The total cost of the 'Pool Rewards media buy was \$25,000. An estimated net total of 30.5 impressions are targeted to be delivered.

Employer Recognition Awards

Winners will be honored at an awards ceremony in June 2017. An application to solicit nominees was created, mailed early December, and also made available online.

Introduction

The FY 2017 Marketing Communications Plan and Schedule, distributed to network members in September 2016, served as a tool to outline marketing plans for FY 2017. The strategy behind the FY 2017 campaign reflects the state of events for the regions' commuters and built upon findings from the following reports:

- 2013 State of the Commute Survey Report.
- 2013 Commuter Connections GRH program Survey Report.
- FY 2015 Commuter Connections Applicant Database Annual Placement Survey Report.
- FY 2012-FY 2014 Commuter Connections TERM Analysis Report.
- 2013 Bike to Work Survey TERM Analysis Report.

The first half of FY 2017 includes the following:

- The continuation of the spring FY 2016 marketing campaign that emphasizes moneysavings of commuting by Ridesharing and the added free benefit of GRH in case of an unexpected emergency.
- The promotion of Car Free Day 2016 to remind commuters to explore alternative transportation options to work, school, or anywhere they need to go.
- The continuation of the 'Pool Rewards program through a TV and paid social media campaign.
- Newsletters that provide a number of articles on transportation updates and changes that benefit employers, including infographics for quick glances at commuter statistics.
- The CarpoolNow App introduction.
- SafeTrack e-notification alerts.
- A nomination brochure for the Employer Recognition Awards.
- The kick-off of the Bike to Work Day 2017 sponsor drive and development of poster concepts.
- The development of a new umbrella campaign to launch in February 2017.

About Commuter Connections

Commuter Connections is a regional network of transportation organizations coordinated through the National Capital Region Transportation Planning Board at the Metropolitan Washington Council of Governments (MWCOG). Commuter Connections offers free commuter services to those who work in the Washington metropolitan area. Major services include ridematching for carpools and vanpools, and administration of the GRH program in both Washington and Baltimore. Through its Employer Outreach Representatives, Commuter Connections also helps employers establish commuter benefit programs for their employees, including teleworking.

Organizations represented in the Commuter Connections Regional TDM Marketing Group include:

Arlington County Commuter Services Annapolis Regional Transportation Management Association **Bethesda Transportation Solutions** City of Alexandria Local Motion **District Department of Transportation Dulles Area Transportation** Association Fairfax City Fairfax Connector Fairfax County Office of Transportation **General Services Administration** GW Ride Connect LINK Loudoun County Office of **Transportation Services** Maryland Department of Transportation Maryland State Highway Administration Maryland Transit Administration Montgomery County Commuter Services Montgomery County Ride On National Institutes of Health

North Bethesda Transportation Center Northern Neck Rideshare/PDC Northern Virginia Transportation Commission Potomac and Rappahannock **Transportation Commission** Prince George's County Department of Transportation Rappahannock Area Development Commission Rappahannock-Rapidan Regional Commission TransIT Services of Frederick County Tri-County Council for Southern Maryland **Tysons Partnership Transportation** Council Virginia Department of Rail and Public Transportation Virginia Department of Transportation Virginia Railway Express vRide Washington Area Bicyclist Association Washington Metropolitan Area **Transit Authority**

Cornerstones of the Marketing Campaign

The primary services featured in the marketing campaign are the GRH and Ridematching programs. Both are integral to growing the regional database and making it easier for commuters to find and maintain shared ride arrangements. Other areas included in marketing outreach include transit, bicycling and teleworking.

The objectives of the marketing campaign are to:

- Emphasize the cost savings benefits of ridesharing, specifically through the use of simple, direct messages that communicate how sharing a ride saves money.
- Emphasize the time saving benefits of using HOV and Express Lanes.
- Capitalize on the Commuter Connections mobile ridematching and real-time ridesharing capabilities to position Commuter Connections as the trusted, convenient regional provider of ridematching services for forty years.
- Draw on the additional savings of 'Pool Rewards as another incentive within Rideshare ads.
- Drive inner core commuters who use public transportation, bicycling, or walking to register for GRH.
- For middle and outer ring commuters, leverage carpooling and vanpooling by positioning GRH as a safety net for ridesharing and public transportation use, available to commuters in case of unscheduled overtime or an unexpected personal or family emergency or illness.
- Promote Guaranteed Ride Home to alternative commute mode users in both the Washington and Baltimore metropolitan regions, plus St. Mary's County.
- Increase the number of participants in special events and promotions such as Car Free Day and Bike to Work Day, based on set committee goals.
- Promote employer efforts to ease regional commuting issues through earned media placements and highlight the Employer Recognition Awards; incorporate human interest stories of commuters using alternative commute modes and/or employers offering outstanding commuter benefits.
- Increase reach to younger demographic, Spanish, and African American.
- Focus more on 'Pool Rewards through realtors and direct mail resources.
- Explore opportunities to advertise with transit and/or bus wraps.
- Reduce work trips.
- Leverage umbrella campaign value add to support SafeTrack messaging.
- Promote CarpoolNow, the real-time on demand Ridematching app.

Brand Character

Commuter Connections is a network of organizations working to improve commutes. Through Commuter Connections' online ridematching system, commuters registering for the service will be given direct access to others who are looking to carpool, along with an access to commute routes and other alternative mode options such as transit, bicycling and teleworking. As more people share the ride to work, they collectively affect the commute in a positive manner for the region through less traffic congestion and cleaner air.

Car Free Day 2016

Car Free Day was held on September 22nd and promoted alternative travel modes for both commute and non-commute purposes, by encouraging commuters and the general public to take the pledge to use car free or car-lite transportation. The total number of CFD pledges reached nearly 4,500, a 30% increase above 2015. Some of the outreach targeted SafeTrack-impacted commuters and employers

Highlights of the Car Free Day campaign:

- Promotional kits were designed for business community participation, to encourage event sponsorships in the form of discounts, coupons and prizes. Kits were distributed to various associations, business improvement districts (BIDs), and chambers of commerce.
- A College Campus Challenge promotional tool kit included an email template, website content, social media recommendations, a Car Free Day flyer and logo which was distributed to colleges and universities through the Consortium of Universities of the Washington Metropolitan Area. As a result, five new colleges and universities were added to the challenge. For the second consecutive year, Georgetown University dominated the competition with 88% of the pledges.
- In tandem with MWCOG's Office of Communications, outreach was conducted that included targeted press releases that raised awareness, leveraged SafeTrack and focused on the benefits of going car free or car-lite on September 22, 2016.

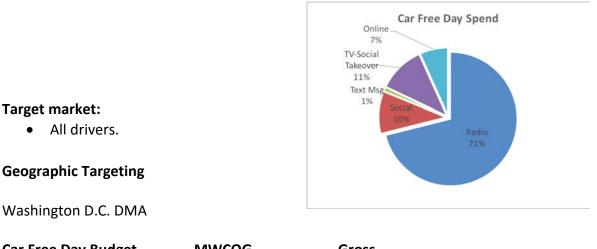


Media Objectives

•

The Car Free Day campaign promoted more sustainable modes of transportation and raised public awareness. Car Free Day challenged drivers to leave their cars home for the day and go car free or car-lite by joining a team that fit their mobility best.

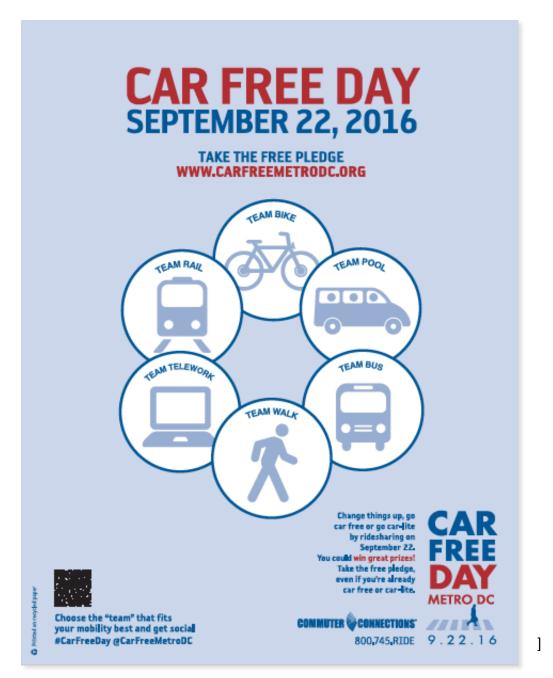
In addition to paid media of radio and text messaging, radio promotions, posters, stickers, bus kings and shelters, banner ads (both radio and on the Metro website), social media, and an earned media effort were created to bring attention to this event and drive the public to www.carfreemetrodc.org to take the pledge.



| Car Free Day Budget | MWCOG | Gross | |
|---------------------|-------------|----------------------|-------------|
| | Cost | Dollars | Impressions |
| | | | |
| Radio | \$31,709.65 | \$37,305.48 | 2,220988 |
| Social Media | \$ 4,500.00 | \$ 5,294.25 | 1,678,800 |
| TV-Social Takeover | \$ 5,000.00 | \$ 5 <i>,</i> 882.50 | 180,000 |
| Online | \$ 3,000.00 | \$ 3 <i>,</i> 529.00 | 352,900 |
| Text Messaging | \$ 400.00 | \$ 471.00 | 10,000 |
| | | | |
| Total Budget | \$44,609.65 | \$52,482.23 | 5,942,865 |

Car Free Days Poster

Messaging requested drivers to "Take the Free Pledge" with a call to action to extend going carlite if it wasn't possible to go car free. The poster displayed the alternate commute modes available and gave a call to action to visit carfreemetrodc.org to take the pledge.



The poster was modified to referrence the College Campus Challenge to help grow the friendly competition and increase visibility and participation between area colleges.



Radio

Radio informed the single occupant vehicle driving public of Car Free Day on iheart stations WIHT (99.5 Top 40) and WWDC (DC101/Alternative Rock). Both stations provided a combined value of \$18,445, 40.9% of the total Car Free Day budget. A total of 57 no-charge :30 second promotional spots over the 3-week schedule that netted 744,232 total gross impressions. Both stations also provided 728x90 and 300x250 banner ads on their station websites delivering 290,724 impressions. Value add (no charge) :10 sponsorship mentions aired weekly on another iheart station WMZQ, with Fall Fest concert ticket giveaways. Guaranteed Ride Home received a total of 1,042 mentions.

A :30 second radio spot, "A New Tune", was created for Car Free Day to encourage listeners to take the pledge on September 22nd by going to <u>www.carfreemetrodc.org</u>.

Car Free Day: :30 – A New Tune

Listeners were urged to take the free pledge using an alternate mode of travel. Try a new routine, something different with a light message and upbeat and fun sound effects. Listeners were reminded how free and easy it is to make the pledge to go car free or car-lite on September 22.

Radio Script

"A New Tune" :30 seconds

- *SFX:* Sound of a train. Sound of a bus. Sound of bicycle. Sound of walking/steps. [Sounds of modes made up a beat that was fun.]
- Announcer: This September 22 press play on a new routine and try something different! Go car free or rideshare. Take the free pledge today at carfreemetrodc.org for a chance to a win a bicycle and other great prizes!

Car Free Day. Thursday, September 22. Visit carfreemetrodc.org. Sponsored by Commuter Connections.

Car Free Day Social Media

Social Media was used to keep friends of the event up to date on activities prior to and after the event. Car Free Day was "liked" by over 4,100 Facebook fans. Twitter was used to follow Car Free Day activities in the region as well as to promote Car Free Day activities and sponsors. Car Free Day had over 700 followers on Twitter.

| face | ebook. | |
|--|---|--|
| RERODC 9.22.16 Car Free Day @carfreemetrodc Home | TRANSPORT | READY TO TAKE THE CAR FREE DAY TEAM PLEDGE? JOIN A TEAM THAT FITS YOUR MOBILITY BEST & TAKE THE FREE PLEDGE! AT CARFREEMETRODC.ORG |
| About Photos | 🔹 Liked 🔻 💿 Message \cdots More 🔻 | Sign Up |
| Pledge Likes | Car Free Day August 9 at 11:47am · @ | Non-Profit Organization |
| Events Videos Posts Create a Page | The Car Free Day web site for 2016 is now live at www.carfreemetrodc.org Please take the pledge today to go car free or rideshare (car-lite) on September 22, 2016. It's free and you could win some cool prizes! | Q Search for posts on this Page Image: Search for posts on this Page ABOUT Image: Search for Car Free Day's address |

Paid Social Media Facebook and Instragram Sponsored Ads



28 Likes & 22 Shares



89 Likes & 34 Shares!

twitter





NBC4 Mobile Social Referral Takeover

An estimated 90,000 impressions per day on NBC4's Facebook, Twitter and Instagram social media ran September 14th and 21st.



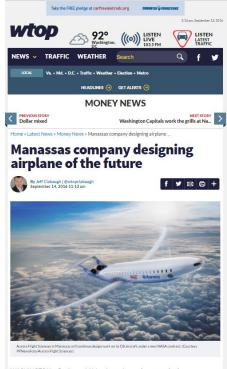


:15 Pre-Roll

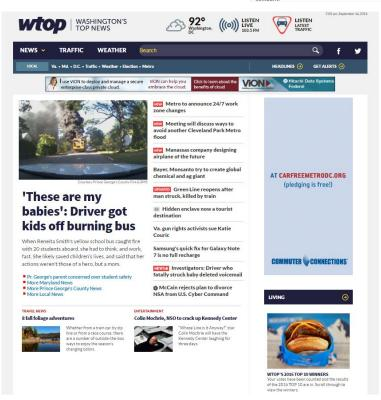
WTOP.com Digital Media

A minimum of 352,900 impressions were served run-of-site across all devices: desktop, mobile and tablet with banner ads in various sizes.



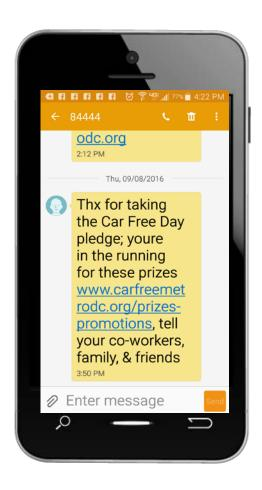


WASHINGTON – Boeing and Airbus have plenty of concepts for future commercial aircraft on the drawing board, but so does a Manassas, Virginia, company



Text Messages

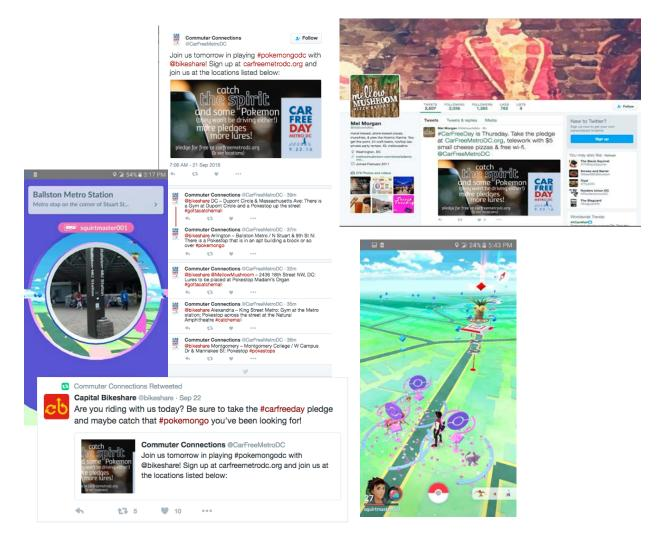
When event registrants took the Car Free Day pledge on carfreemetrodc.org, they could opt-in to receive text messages about the event. Messages asked them to encourage their friends, family, and co-workers to take the pledge.



Pokémon Go

The social media craze that captured imaginations around the world and generated pedestrians in pursuit of fictional Pokémon creatures was combined with Car Free Day. Leading up to September 22nd, a social media campaign by Commuter Connections challenged the general public to find Pokemon near Car Free Day sponsors, Mellow Mushroom of Adams Morgan and at select Capital Bikeshare stations around the region. The whereabouts of the Pokémon were revealed on the Car Free Day and sponsors social media sites. Participants were asked to take the pledge to go car free or car-lite at CarFreeMetroDC.org, then catch Pokémon on Thursday, September 22nd between 9:00 a.m. - 6:00 p.m.

Capital Bikeshare participating locations were Dupont Circle, Old Town Alexandria, Ballston and Montgomery College.




Transit Signage

Complimentary transit ad space was donated by Arlington, Prince George's, Montgomery, and Fairfax Counties, and Metrobus. The use of Quick Response (QR) codes was used on interior cards to allow smartphone users to directly connect to the Car Free Day pledge page.

- Arlington Interior Bus Cards
- Fairfax Connector Bus Tails
- Prince George's County Bus Shelters
- Montgomery County Bus Juniors and Tails
- Metrobus Interior Bus Cards

Montgomery County Ride On Bus Juniors and Tails



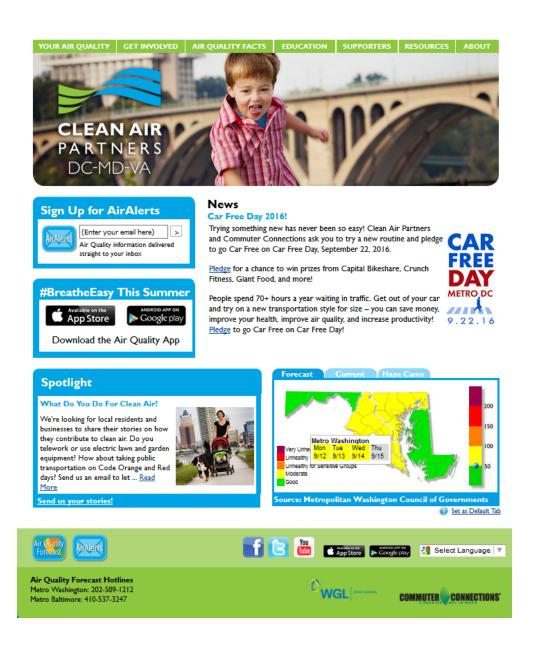
Clean Air Partners

Commuter Connections provided a sponsorship toward the Clean Air Partners marketing campaign for FY 2017*. Clean Air Partners promoted Car Free Day on their web site and social media sites and encouraged its membership to take the pledge to go Car Free or Carlite. Clean Air Partners also produced a video for the Car Free Day web site about ways to go car free or car-lite.



*Commuter Connections dollars spent were from the previous fiscal year.

Clean Air Partners Home Page



Clean Air Partners Video



Earned Media

Media coverage of Car Free Day was through a collaborative outreach effort with MWCOG's Office of Communications. Outreach was conducted that included targeted press releases that raised awareness, leveraged SafeTrack and focused on the benefits of going car free or car-lite for 2016 CFD. The following press releases were pitched to media outlets around the region:

- **Calendar Listing:** August 19, 2016; "Car Free Day 2016—Take the pledge to go car free or car-lite at www.CarFreeMetroDC.org."
- Press Release #1: August 30, 2016; "Car Free Day Registration Opens Metropolitan Washington Gets Ready to Green the Commute on September 22". Press release announced the official opening of registration for CFD as well as information about SafeTrack Surge #9.
- Press Release #2: September, 19, 2016; "Regional Businesses, Transit Agencies Support Upcoming Car Free Day, Sept. 22 – *Residents Who Take Car Free Day Pledge Eligible for Great Prizes*". Press release announced sponsor donated raffles prizes and taking the pledge to go Car Free or car-lite to circumvent SafeTrack Surge #9.

Following each press release, the publicity team conducted a series of coordinated media pitches to secure interviews and news stories. Resulting in 40 earned media placements, including:

- 37 Print/Online
- 2 Radio Interviews
- 1 Television Interview











13 1

Prizes

Each event registrant who pledged to go car free or car-lite was entered into a raffle for a chance to win any of the following sponosor donated prizes. Social media posts also mentioned businesses who donated prizes.

- 1 Year Gym membership (\$600), courtesy Crunch Fitness Reston, VA
- Capital Bikeshare annual memberships, courtesy goDCgo
- Commuter train round-trip passes, courtesy Virginia Railway Express
- Fall Fest concert pair of tix and backstage passes, courtesy WMZQ and iheart radio
- KIND Healthy Snacks gift bag, courtesy KIND
- Pizzeria Restaurant \$25 gift cards, courtesy Mellow Mushroom Adams Morgan
- SmarTrip cards with \$25 in fare, courtesy <u>Washington Metropolitan Area Transit</u> <u>Authority</u>
- Supermarket \$25 gift cards, courtesy Giant Food
- \$50 bike shop gift card, courtesy The Bike Rack















Fall 2016 Campaign

The Fall Media campaign promoting GRH and Ridesharing started at the end of September, and will run through December. Radio is the primary media for the campaigns with spots running for a total of fourteen weeks.

Ridematching Campaign

Messaging Strategy

The first half of the FY 2017 Rideshare campaign messaging "it's never too early to form good habits" is relatable and fun, inviting the young, and young at heart, to use ridesharing options as early adopters. The ads place ridesharing among the good choices people make, leading to happy, reliable and improved commutes, with money-saving benefits.



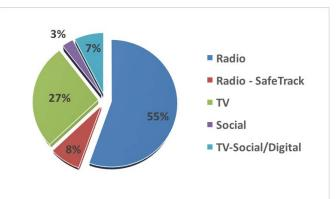


Media Objectives: Rideshare

The fall media campaign is promoting the Ridematching program using a mix of traditional approaches to maintain and increase awareness of shared ride modes, retain current ridership in these modes and gain new riders and new applicants to the regional database. Ridesharing is an ideal commute alternative for longer distance commutes, especially around HOV cooridors, due to severe highway congestion and fewer transit options.

Target market (from <u>FY2015 Commuter Connections Applicant Database Annual Placement</u> Survey Report):

- 35-64 years old (84%)
- Caucasian (68%) and African-American (18%)
- \$80,000+ annual household income (71%)
- Commute of more than 20 miles/30 minutes
- Live in Virginia (60%) or Maryland (36%); work in D.C. (54%) or Virginia (27%)
- Work for employers with 100+ employees (80%), with 1,000+ employees (45%)
- Work for federal agencies (67%) and private sector (20%)



Geographic Targeting Washington D.C. DMA

| Rideshare Fall | MWCOG Cost | Gross Cost | Estimated |
|-------------------|--------------|--------------|-------------|
| Budget | | | Impressions |
| Radio | \$186,027.60 | \$218,856.00 | 47,313,970 |
| Radio - SafeTrack | \$ 25,000.20 | \$ 29,412.00 | 23,200,300 |
| Television | \$ 89,930.00 | \$105,800.00 | 32,800,500 |
| TV-Social/Digital | \$ 24,926.25 | \$ 29,325.00 | 2,600,000 |
| Social Media | \$ 9,870.00 | \$ 11,612.05 | 1,678,800 |
| Totals | \$335,754.05 | \$395,005.05 | 107,593,570 |

Radio

Radio is the anchor media for the Rideshare campaign, with a mix of stations including music, news, and Hispanic.

- WTOP (103.5 News/Talk)
- WFRE (99.9 Country)
- WFMD (930 AM News/Talk)
- WLZL El Zol (107.9 Spanish)
- WPGC (95.5 Urban AC)
- WIHT-FM (99.5 Top 40)

The Rideshare radio campaign is alternating for seven weeks, starting October 3rd through December 31st. The following ads are promoting the Ridematching program in both English and Spanish languages:

Ridesharing :30 "Kids Stock Market" English

Girl: (SFX: newspaper pages) Did you hear what the market did yesterday?
Boy: (SFX: slurping) Yeah, it really took a hit...
Girl: (SFX: newspaper pages) So glad I diversified.
Boy: What're you in?
Girl: (SFX: newspaper pages) I have two new baseball card packs with high expectations, and a coin collection worth a bundle. My piggy bank is full too!
Boy: Impressive!
Girl: I owe it all to ridesharing. Get a buddy or two and spend 1/2 or less.

Announcer: It's never too early to start good habits. Ridesharing saves you money and gets you to work without the stress. Rideshare. Sign up is free at commuterconnections.org, or call 800.745.RIDE.

Ridesharing :30 "Kids Stock Market" Spanish

Niña: ¿Oíste lo que hizo hoy el mercado de valores? Niño: Sí vistes? recibió un golpe... Niña: Estoy contenta de haber diversificado. Niño: En que? Girl: Tengo dos nuevos paquetes de tarjetas de béisbol con altas expectativas, Boy: ¡Wow Que Bueno! Girl: Se lo debo a viajes compartidos.

Anunciante: Nunca es demasiado temprano para empezar buenos hábitos. Rideshare ahorra dinero y llegas al trabajo sin estrés. Rideshare. Regístrate gratis en commuterconnections.org, eso es commuterconnections.org, o llama al 800.745.7433.

Ridesharing :30 "Kids Stressed Out" English

Girl: I think I've aged like 3 months, I'm SO stressed!
Boy: Yeah, me too! I mean I was... but I got it together!
Girl: How?... Yoga? Therapy?
Boy: Actually... ridesharing. I can sit back and chill.
Girl: That's great!
Boy: I've definitely de-stressed. Look at this face... And I'm even caught up on Real Housekids.
(giggles)

Announcer: It's never too early to start good habits. Ridesharing saves you money and gets you to work without the stress. Rideshare. Sign up is free at commuterconnections.org, or call 800.745.RIDE.

Ridesharing :30 "Kids Stressed Out" Spanish

Niña: (sfx: exasperación) Creo que he envejecido como tres meses, estoy tan estresada!
Niño: ¡Sí yo también! Bueno estuva ... pero ya estoy tranquilo!
Niña: ¿cómo?... ¿meditación? Yoga? Terapia?
Niño: En realidad... compartiendo un viaje.
Niña: Wow! Eso es genial!

Anunciante: Nunca es demasiado temprano para empezar buenos hábitos. Rideshare ahorra dinero y llegas al trabajo sin estrés. Rideshare. Regístrate gratis en commuterconnections.org, eso es commuterconnections.org, o llama al 800.745.7433.

SafeTrack Reports

The SafeTrack plan is a massive yearlong effort to improve safety, and service reliability throughout the Metrorail system. The extensive track work is being performed on an accelerated basis,



completeing repair work in one year what would normally take three. Safety surges require some complete station closures, and single-tracking on various segments of the rail system for several weeks at a time, even including rush hour.

WTOP-FM wrote, produced, and aired 20 total :30-second SafeTrack Transit Reports adjacent to a :30-second Commuter Connections SafeTrack radio spot, weekdays for four weeks during the Rideshare radio campaign, September 19th through October 14th.

The SafeTrack Transit Reports were created to assist with advising commuters and employers about the repair work and how Commuter Connections can provide alternative solutions such as ridematching, commuter rail, bus, telework, bicycling and walking.

All editorial content included a :05 lead-in billboard:

The SafeTrack Transit Report, brought to you by Commuter Connections.

SafeTrack :30 Radio Ad

Metrorail SafeTrack is continuing in the region. Single-tracking or station shutdowns on certain segments will occur for specified weeks at a time. Crowding and longer wait times are expected. Shuttle bus service will bridge gaps for all station closures. Other travel options are recommended. Commuter Connections can help you find free rideshare options and information on bus, commuter rail, cycling, walking, and telework. Visit commuterconnections.org, or call 800 745-RIDE.

Value Add

Rideshare

In addition to paid media spots, an estimated \$74,455 was negotiated in no charge promotional media. Select radio and TV stations are providing bonus spots at no charge. Radio no charge :30 spots are being used to promote SafeTrack and the new dynamic Rideshare App, CarpoolNow.

CBS Radio stations, WPGC and EL Zol, provided an interview with COG's Nicholas Ramfos and Jose Diaz.

SafeTrack Surges Value Add :30

Metro's SafeTrack surges continue. Chances are whether or not you take Metrorail, you're going to feel it - with shutdowns spanning over the next few weeks.

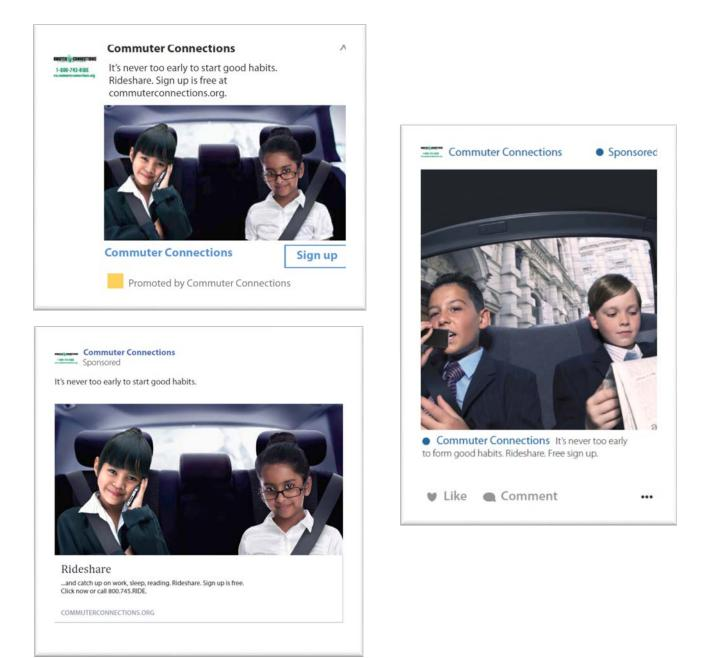
Commuter Connections has options! From our new CarpoolNow dynamic carpooling app to bus, bicycling, and telecommuting – we have great alternatives to get you over this hump. As always, Commuter Connections services are free!

Download our CarpoolNow app at the App Store, Google Play, BlackBerry World, or visit commuter connections dot org or call 800.745.RIDE for info.

Social Media Advertising

Social Media advertising utilizing Facebook, Instagram, and Twitter sites, is promoting the Ridematching program. Geo-targeting capabilities allow Ridematching messages to reach audiences withing the region. Banner ads will be posted for seven weeks, from October 3rd through the end of December, with performance monitoring and optimization throughout the campaign.

The ads will display Rideshare visuals with a call to action to visit commuterconnections.org.



Television

The Rideshare Television NBC4 campaign is alternating every other week from October 3rd through December 31^{st} .

Ridesharing :30 "Save your Sanity"



Television - Social Media Advertising

NBC 4 ran three social media mobile takeovers for one day in October, November, and December to promote Ridematching. Each social media takeover included a :15 Rideshare pre-roll video in addition to static ads in various sizes. Geo-targetting capabilities allow Ridematching messages to reach audiences throughout the region.





Guaranteed Ride Home Campaign

Messaging Strategy

The first half of the FY 2017 campaign messaging is "for life's little emergencies. Recorded 30 second spots reinforce the assurance that GRH provides a free guaranteed way to get home in case of an unexpected emergency, illness, or unscheduled overtime.



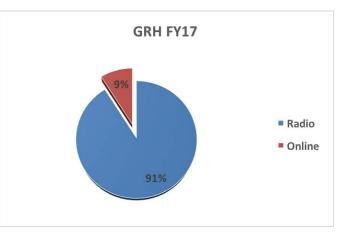
Media Objectives: Guaranteed Ride Home

The campaign is focusing on raising awareness of the GRH program among commuters and increasing registrants. GRH leverages alternative transportation by removing one of the perceived problems: how to get home in case of an unexpected emergency.

Target market

2013 Commuter Connections Guaranteed Ride Home (GRH) program Survey Report :

- 35-64 years old (86%)
- Male (52%)/Female (48%).
- Caucasian (73%) and African-American (16%)
- \$80,000+ annual household income (84%), \$120,000+ annual household income (53%)
- Avg one-way distance 35.4 miles. 61% commute 30 or more miles to work one-way.
- Lives in Virginia (60%) or Maryland (36%) or District of Columbia (2%).
- Top five home jurisdictions are Prince William (19%), Fairfax, (12%), Stafford (8%), Loudoun (7%), and Montgomery (6%).
- Works in D.C (61%), Maryland (11%) and Virginia (28%)
- Avg one-way commute time 66 minutes; 71% commute more than 45 minutes each way, and 45% commute more than an hour each way.



Geographic Targeting Washington D.C. DMA

| GRH Fall Budget | MWCOG Cost | Gross Cost | Estimated |
|-----------------|--------------|--------------|-------------|
| | | | Impressions |
| Radio | \$202,975.75 | \$238,795.00 | 46,426,680 |
| Online | \$ 20,000.50 | \$ 23,530.00 | 76,088 |
| Totals | \$222,976.25 | \$262,325.00 | 46,502,768 |

Radio

Radio is serving as the anchor media for the GRH campaign. Station types include a mix of news and music:

- WTOP (103.5 News Talk)
- WBIG (100.3 Oldies/Classic Hits)
- WASH (97.1 AC)
- WMZQ (98.7 Country)
- WWDC (DC101.1 Rock)
- WIHT-FM (99.5 Top 40)

The GRH radio campaign started in early October and is running every other week through the end of December 2016. The following spots are promoting GRH for the first half of FY 2017, every other week over a seven week span.

Guaranteed Ride Home :30 "Working Late"

| Sfx: copier ma | achine |
|----------------|---|
| Сору. Сору. С | ору. |
| (Copier jam.) | |
| (Husband frus | strated talking out loud to himself): |
| | Why does everything break when I have a deadline? |
| Sfx: | Phone dial / ring / pickup |
| Wife: | Hi honey |
| Husband: | Hey babe, my boss wants this report done before I leave. Gonna be here for a while. |
| Wife: | Awwh seriously. Can you make the last bus? |
| Husband: | That's the good part, I Signed up for Guaranteed Ride Home. Everyone here loves it! |
| Wife: | Ahh, Great! |
| Husband: | And, it's free!What's not to love. |
| | |

Announcer: Guaranteed Ride Home, for life's little emergencies. Sign up at commuterconnections.org. Some restrictions apply.

Guaranteed Ride Home: :30 "Baby"

| SFX: | (phone dialing) |
|---------|---|
| Male: | Hey babe |
| Female: | (sfx heavy breathing.) Honeyyy The baby's coming. |
| Male: | What? |
| Female: | (breathlessly) I think the baby's coming. |
| Male: | NOW? You have 3 weeks to go. |
| Female: | (sfx breathing in & out) I'm telling you, you need to |
| | come now! |
| | |

| Male: | I can't. I carpooled (sfx expletive bleep) |
|---------|---|
| Female: | (sfx breathing heavily) Remember Hon, Guaranteed. |
| | (sfx breathing heavily) Ride. |
| | (sfx breathing heavily) Home. |

Announcer: If you sign up for Guaranteed Ride Home, we make sure you get where you need to be for life's little emergencies as well as unscheduled overtime. Sign up today for free at commuterconnections.org, or call 800.745.RIDE. Some restrictions apply.

Value Add

In addition to paid media spots, an estimated \$69,461 (an additional 31.1%) was negotiated in no charge promotional media. All radio stations will provide no charge bonus spots and banner ads promoting SafeTrack and the new dynamic rideshare app, CarpoolNow.

9:39 am. November 2, 2016 WASHINGTON'S TOP NEWS 57° (((o))) LISTEN UVE 103.5 FM LISTEN WOD LATEST WEATHER Search Q, NEWS ¥ TRAFFIC Va. • Md. • D.C. • Traffic • Weather • Election • Metro HEADLINES 🛞 GET ALERTS 🕣 PREVIOUS STORY 10 Things to Know for Today NEXT STORY NATIONAL NEWS **Ouotations in the News** e » Latest News » National News » Another earthquake hits Oklahoma. CarpoolNow with Another earthquake hits our free app! Oklahoma area shook by major ••• temblor AP By The Associated Press November 2, 2016 7:32 am ¥ 🖾 🖨 + PAWNEE, Okla. (AP) - A magnitude 4.5 earthquake has shaken north-central Oklahoma, hitting the same area where a record-setting 5.8 magnitude quake struck two months ago. The earthquake occurred at 11:27 p.m. Tuesday. The U.S. Geological Survey reports the epicenter was near Pawnee, about 70 miles northeast of Oklahoma City. Pawnee Police say that preliminary reports show no significant damage COMMUTER According to social media reports, the guake Tuesday night could be felt as far away as Kansas City and St. Joseph, Missouri. CLICK HERE An increase in magnitude 3.0 and stronger earthquakes in Oklahoma has been linked to the

WTOP.com is running several different sized banner ads.

underground disposal of wastewater from oil and natural gas production. State regulators have

Digital Advertising

Mobile/web advertising is running on WTOP's digital sites to promote the GRH program. Banner ads, reinforce the benefits of the GRH program to audiences in Washington DC regions, for thirteen weeks from October through December. Performance is monitored and optimized throughout the campaign.

The ads display CarpoolNow visuals with a call to action to visit commuterconnections.org.

WTOP.com Ads



GRH Baltimore Media

The GRH Baltimore campaign focused on raising awareness of the GRH program among commuters in the Baltimore region and increasing registrants. Radio ads used from the DC region Fall Umbrella campaign were used in Baltimore to increase awareness on how to get home in case of an unexpected emergency, illness, or unscheduled overtime.

Target market for Baltimore Metropolitan Region

2013 Commuter Connections Guaranteed Ride Home (GRH) program Survey Report :

- 25-64 years old (93%).
- Caucasian (64%) and African-American (21%), Asian (8%).
- Male (54%)/Female (46%)
- Annual household income \$40,000 \$79,999 (27%), \$80,000-119,999 (32%), \$120,000-\$159,999 (20%).
- Commute 40+ miles (33%) / more than 45 minutes (51%).
- Lives in Maryland (72%), Virginia (14%) or Pennsylvania (6%).
- Top five home jurisdictions are Baltimore City (21%), Baltimore County (15%), Harford (13%), Howard (6%), and Fairfax, VA (6%).
- Works in Maryland (100%).

Geographic Targeting

Baltimore, MD DMA

| GRH-Baltimore Fall Budget | MWCOG Cost | Gross Cost | Estimated Impressions |
|------------------------------|--------------|--------------|--------------------------|
| Radio | \$ 37,500.00 | \$ 37,496.90 | 3,701,150 |
| | \$ | \$ | |
| Totals | \$ 37,500.00 | \$ 37,496.90 | 3,701,150 |

Radio

Radio served as the anchor media for the GRH Baltimore campaign. Station types included a mix of sports, news, and music:

- WBAL (WBAL Radio 1090 AM News/Talk)
- WPOC (93.1 New Country)

The GRH Baltimore radio campaign started October 17th and ran every week, except the week of November 7th, through December 18, 2016. The ads ran for a total of eight weeks on air. The following spots promoted GRH for the first half of FY 2017:

Guaranteed Ride Home :30 "Working Late"

| c (| |
|------------|---|
| Sfx: | copier machine |
| | Сору. Сору. |
| | (Copier jam.) |
| | (Husband frustrated talking out loud to himself): |
| | Why does everything break when I have a deadline? |
| Sfx: | Phone dial / ring / pickup |
| Wife: | Hi honey |
| Husband: | Hey babe, my boss wants this report done before I leave. Gonna be here for a while. |
| Wife: | Awwh seriously. Can you make the last bus? |
| Husband: | That's the good part, I Signed up for Guaranteed Ride Home. Everyone here loves it! |
| Wife: | Ahh, Great! |
| Husband: | And, it's free! What's not to love. |
| Announcer: | Guaranteed Ride Home, for life's little emergencies. Sign up at commuterconnections.org. Some restrictions apply. |
| | |

Guaranteed Ride Home: :30 "Baby"

| SFX: | (phone dialing) |
|---------|---|
| Male: | Hey babe |
| Female: | (sfx heavy breathing.) Honeyyy The baby's coming. |
| Male: | What? |
| Female: | (breathlessly) I think the baby's coming. |
| Male: | NOW? You have 3 weeks to go. |
| Female: | (sfx breathing in & out) I'm telling you, you need to |
| | come now! |
| Male: | I can't. I carpooled (sfx expletive bleep) |
| Female: | (sfx breathing heavily) Remember Hon, Guaranteed. |
| | (sfx breathing heavily) Ride. |
| | (sfx breathing heavily) Home. |

Announcer: If you sign up for Guaranteed Ride Home, we make sure you get where you need to be for life's little emergencies as well as unscheduled overtime. Sign up today for free at commuterconnections.org, or call 800.745.RIDE. Some restrictions apply.

Value Add


In addition to paid media spots, an estimated \$13,120 was negotiated in no charge promotional media. Both radio stations provided no charge bonus spots. Commuter Connections is estimated to receive 740,230 impressions.

Spring 2017 Campaign

Direct Mail

This first element of the new FY 2017 campaign will be delivered to 500,000 households within the metropolitan Washington region in December. The mailers promote Ridematching and GRH programs, the new dynamic Rideshare app CarpoolNow and remind residents that they may be eligible to participate in 'Pool Rewards. Recipients are households within the MWCOG footprint, ages 25-54 with annual incomes \$75,000 and above. Mailers included a postage paid reply mechanism containing a dual Ridematching and GRH application form. Commuters were also encouraged to go online to commuterconnections.org to apply. Through the application form, additional information on other options such as transit, SmartCard, bicycling, telework, HOV Lanes etc. could be requested. Total Cost including printing, mailing list purchase and postage was \$86,990.

Rideshare Mailer



Guaranteed Ride Home Mailer



Bike to Work Day

Sponsorship Drive

Commuter Connections began its annual sponsorship drive in November 2016 for the May 2017 Bike to Work Day event. Letters were sent and phone calls were made to past and prospective sponsors. Commuter Connections has secured three sponsors to date totaling \$6,000. Silver – Bike Arlington, and Bronze - General Dynamics and Arlington Transportation Partners. The Sponsorship Drive will remain open until the end of January 2017.

bike to work da 201

Employer Recognition Awards

The Employer Recognition Awards program recognizes employers who initiate outstanding worksite commute and/or telework programs to assist their employees. Winners and nominees will be honored at the twentieth annual awards ceremony in June 2017. A nomination brochure for the 2017 awards was developed and distributed in early December. The application form was also made available online.

Nomination Brochure

INCENTIVES

MARKETING

TELEWORK te or exp ind a ers who initiate or exp sful telework program

Has your organization made a difference in any of the following areas? If so, 2017 WINNER EMPLOYER RECOGN[T]ON apply now.

TELEWORKING Providing management support, training, and to enable employees to work from home or a remo on a part-time, full-time or occasional basis. TELEWORKING oute office at

TRANSIT AND VANPOOLS Offering monthly transit and vanpool pre-tax or direct benefits, through SmartBenefits*. Providing shuttle services to and from the BICYCLING AND WALKING Providing bike racks, lockers and/or shower facilities for bicyclists and walkers. Offering a direct monthly bicycle benefit for purchase improvement, repair, or storage.

RIDESHARING

oting Commuter Connections' free Ridematching serv sols and vanpools, or providing your own on-site emplo

A bit about last year's 2016 winners: MARKETING

MITRE Corporation, McLean, VA

The MITRE Corporation is a private not-for-profit or ne ma inte. Larporatuon is a private not-for-profit company perates foderally funded research and development can he U.S. government. Of MITRE's 3,820 employees in the Vashington, D.C. region, 890 (23%) participate in comm Iternatives; 279 (7%) use public transit; 149 (4%) use enpools; 107 (3%) bike or walk; and 355 (9%) telework fiv

nic signage, tran les and an ege. Employees are provided with commuter links and reso cluding an internal message board for car/vancool users. sage bo ing events, f rents, the bus are les for the company's dedicated M splay tables are regularly set up or "monstive commuting and answe





165 1

'Pool Rewards

Fall Campaign

A paid TV and social media campaign is running in the fall promoting the benefits of the 'Pool Rewards program. 'Pool Rewards is a program geared toward encouraging SOV commuters to carpool or vanpool through monetary incentives.

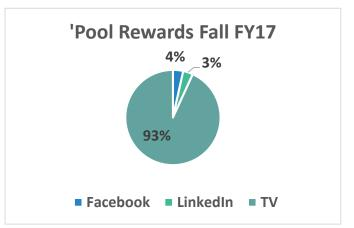
Message Strategy

The ads are running on alternate Rideshare weeks, October 17 through December 25. The ads encourage commuters to find a partner to start a new carpool/vanpool; mention the incentive offered; and encourage commuters to contact Commuter Connections.

Target Market

Rideshare demographics (see pg. 24)

Geographic Targeting Washington D.C. DMA



| 'Pool Rewards | MWCOG | Gross Cost | Impressions | |
|---------------|-------------|-------------|-------------|--|
| Fall Budget | Cost | | | |
| TV | \$23,290.00 | \$27,400.00 | 29,800,000 | |
| Facebook | \$ 870.00 | \$ 1,023.55 | 750,000 | |
| LinkedIn | \$ 840.00 | \$ 988.26 | 580,000 | |
| Totals | \$25,000.00 | \$29,411.81 | 31,130,000 | |



'Pool Rewards TV Ad

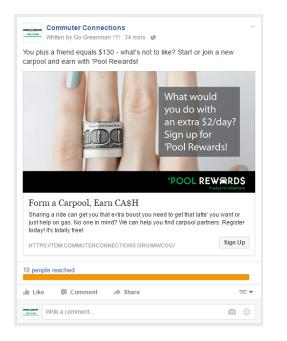


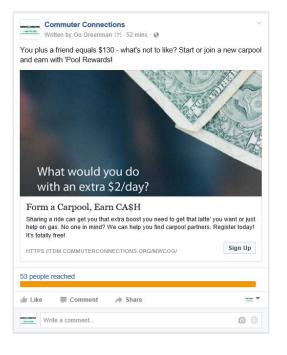




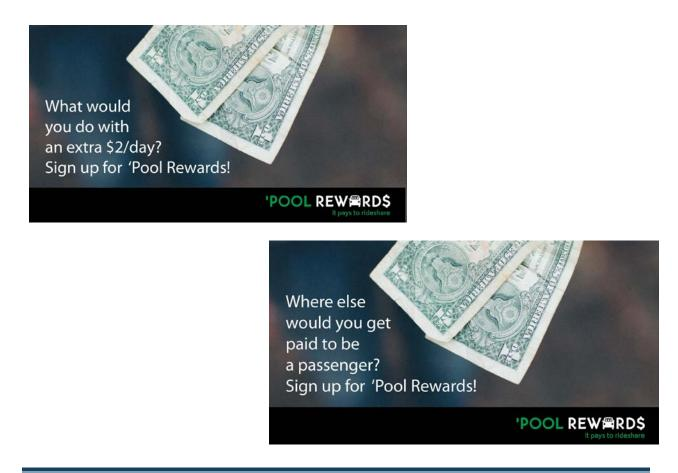
commuterconnections.org

'Pool Rewards Facebook Ads





LinkedIn Ads



Commuter Connections Newsletter and Federal ETC Insert

The summer and fall editions of the Commuter Connections newsletter were produced during the first half of FY 2017. The six page 4-color newsletters are produced and distributed quarterly to employers and stakeholders. It is also placed in .pdf format on the Commuter Connections web site. Newsletters with a black & white Federal ETC insert were distributed in PDF form to Federal Employee Transportation Coordinators via GSA and also placed online at <u>www.federaletc.org</u>.

Fall 2016 Newsletter and Federal ETC Insert



Continued on page 3



Employee Transportation Coordinator

EDERAL ETC UPDATES

The U.S. Department of Transportation (D0T) was one of the first generatorst agancies to embrance traveil benefits when it began distributing for set-balacies to employees in the 1990s. In fact, DDTs leadership with TRMServe was no Drganization Adversement Award from Commuter Connections in 2003 Stadio, DDT has introduced an effective and cost-efficient way for generators to epispess to receive information and the efficient way for generators the objects to receive and the travel of the travel bell Card to a Visa brandel debt cards. The TRMServe Debt Card is a Visa brandel debt detravic thrase community options the improve air quality and reduce traffic congestion.

Under the program, government employees use a personalized VisioU debit card to purchase fare media from a ticket agent, online, and a station lick. This assess the forederal government exponsimately \$270,000 annually in eliminated shipping travel, and on-site distribution costs. Unused benefits will be networked to the government automatically, which could lead to additional savings.

This process also allows greater oversight through monthly reports detailing where benefits are purchased and used. Lost cards can be quickly canceled and easily replaced, further safeguarding government funds.

To read more about the TRANServe Cardvisit http://transerve.dot.gov/debit-card.html.





Commuter Connections E-Newsletter

The summer and fall 2016 editions of the Commuter Connections e-newsletters were distributed to the same recepients as the print version.



Appendix A

Performance Measures

| Web Visits | | | | |
|------------|-----------------------|-----------------------|------------------|--------|
| Month | FY 2016 Web Visits | FY 2017 Web Visits | +/- | +/- % |
| July | 14,851 | 17,685 | 2,834 | 19.1% |
| August | 13,839 | 19,736 | 5,897 | 42.6% |
| September | 16,579 | 15,120 | (1,459) | -8.8% |
| October | 17,777 | 14,938 | (2 <i>,</i> 839) | -16.0% |
| November | 17,657 | 17,402 | (255) | -1.4% |
| December | | | | |
| | 80,703 | 84,881 | 4,178 | 5.18% |

Phone Calls

| Month | FY 2016 Phone Calls | FY 2017 Phone Calls | +/- | +/- % |
|-----------|------------------------|------------------------|-------|--------|
| July | 1,260 | 1,026 | (234) | -18.6% |
| August | 1,159 | 1,059 | (100) | -8.6% |
| September | 1,305 | 1,237 | (68) | -5.2% |
| October | 1,396 | 1,133 | (263) | -18.8% |
| November | 1,085 | 1,081 | (4) | -0.4% |
| December | | | | |
| · · · · · | 6,205 | 5,536 | (669) | -10.8% |

Guaranteed Ride Home Applications

| Month | GRH FY 2016 Applications | GRH FY 2017 Applications | Change | % |
|-----------|-----------------------------|-----------------------------|--------|-------|
| July | 811 | 846 | 35 | 4.3% |
| August | 721 | 907 | 186 | 25.8% |
| September | 775 | 802 | 27 | 3.5% |
| October | | | | |
| November | | | | |
| December | | | | |
| | 2,307 | 2,555 | 248 | 10.7% |

Rideshare Applications

| Month | Rideshare FY 2016 Applications | Rideshare FY 2017 Applications | Change | % |
|-----------|--------------------------------------|--------------------------------------|--------|--------|
| July | 1,908 | 2,279 | 371 | 19.4% |
| August | 490 | 1,094 | 604 | 123.3% |
| September | 591 | 902 | 311 | 52.6% |
| October | | | | |
| November | | | | |
| December | | | | |
| | 2,989 | 4,275 | 1,286 | 43.0% |

Appendix B

Digital Advertising – WTOP.com Results October 3 – December 31, 2016

| WTOP.com Digital Campaign Performance | Ad Server Impressions Delivered | Ad Server Clicks | Ad Server CTR |
|--|---------------------------------------|---------------------|------------------|
| Cross Platform Week of 10/3/16 | 186,763 | 622 | 0.33% |
| Cross Platform Week of 10/10/16 | 178,591 | 597 | 0.33% |
| Cross Platform Week of 10/17/16 | 174,422 | 366 | 0.31% |
| Cross Platform Week of 10/24/16 | 171,698 | 247 | 0.14% |
| Cross Platform Week of 10/31/16 | 170,977 | 247 | 0.14% |
| Cross Platform Week of 11/7/16 | 204,232 | 270 | 0.13% |
| Cross Platform Week of 11/14/16 | 116,902 | 310 | 0.27% |
| Cross Platform Week of 11/21/16 | 250,977 | 296 | 0.12% |
| Cross Platform Week of 11/28/16 | | | 0.% |
| Cross Platform Week of 12/5/16 | | | 0.% |
| Total / Averages | 1,454,562 | 2,955 | |

Note: National average CTR is .09%

Appendix C

FY 2017 Fall Media Schedules

| | | Commuter Connec | tions FY2017 Fall U | Imbrella | Commelante | | | | | Media | Schedu | ile: Spe | cific Da | tes Spo | ts Run | (Week o | of) | | | |
|--------------------------------------|------------|-------------------|---------------------|-----------------|--------------------|------|------|------|-------|-------|--------|----------|----------|---------|--------|---------|------|-------|-------|------|
| | | Media Outlet | Format | Dial Position | Campaign to Run | 9/19 | 9/26 | 10/3 | 10/10 | 10/17 | 10/24 | 10/31 | 11/7 | 11/14 | 11/21 | 11/28 | 12/5 | 12/12 | 12/19 | 12/2 |
| | | WTOP-FM | News Talk | 103.5 | 9/26 - 12/25/16 | 5/15 | 5/20 | 10/5 | 10,10 | 10/1/ | 10/24 | 10/31 | 11,7 | 11/14 | 11/21 | 11/20 | 12/5 | 12/12 | 12/15 | 14/1 |
| | | WBIG-FM | Oldies/Classic Hits | 100.3 | 9/26 - 12/25/16 | | | | | | | | | | | | | | | - |
| | | WWDC-FM | Rock | DC101.1 | 9/26 - 12/25/16 | | | | | | | | | | | | | | | - |
| E I | <u>e</u> . | WASH-FM | AC | 97.1 | 9/26 - 12/25/16 | | | | | | | | | | | | | | | - |
| ß | Rad | WIHT-FM | Top 40 | 99.5 | 9/26 - 12/25/16 | | | | | | | | | | | | | | | - |
| - | _ | WMZQ-FM | Country | 987 | 9/26 - 12/25/16 | | | | | | | | | | | | | | | |
| | | WPOC-FM/Baltimore | New Country | 93.1 | 10/17-12/18/16 | | | | | | | | | | | | | | | |
| | | WBAL-AM/Baltimore | News/Talk | 1090 AM | 10/17-12/18/16 | | | | | | | | | | | | | | | |
| | | WLZL-FM | Spanish | 107.9 | 10/3-12/31/16 | | | | | | | | | | | | | | | |
| | | WIHT-FM | Top 40 | 99.5 | 10/3-12/31/16 | | | | | | | | | | | | | | | |
| | .0 | WFRE-FM | Country | 99.9 | 10/3-12/31/16 | | | | | | | | | | | | | | | |
| | ipe | WFMD | News/Talk | 930AM | 10/3-12/31/16 | | | | | | | | | | | | | | | |
| Rides hare Bado Palie Regel | ~ | WTOP-FM | News Talk | 103.5FM | 10/3-12/31/16 | | | | | | | | | | | | | | | |
| | | WPGC-FM | Urban AC | 95.5 | 10/3-12/31/16 | | | | | | | | | | | | | | | |
| are | | WTOP/SafeTrack | News Talk | 103.5FM | 9/19-10/16/16 | | | | | | | | | | | | | | | |
| shi | > | NBC4/WRC | News | Channel 7 | 10/3-12/31/16 | | | | | | | | | | | | | | | |
| qe | - | | | | | | | | | | | | | | | | | | | |
| Ri. | | NBC4 Takeover | Mobile | | 10/19-12/31/15 | | | | | | | | | | | | | | | |
| | cial | Facebook | | | | | | | | | | | | | | | | | | |
| | Me So | Twitter | | | 10/19-12/31/15 | | | | | | | | | | | | | | | |
| | | Instagram | | | 10/19-12/31/15 | | | | | | | | | | | | | | | |
| | e | | | | | | | | | | | | | | | | | | | |
| | iii | WTOP.com | Web/Mobile/Tablet | audio & display | 10/5-12/31/15 | | | | | | | | | | | | | | | |
| | 5 | | | | | | | | | | | | | | | | | | | |

Guaranteed Ride Home Radio Coverage Rideshare Radio Coverage

Rideshare TV Coverage

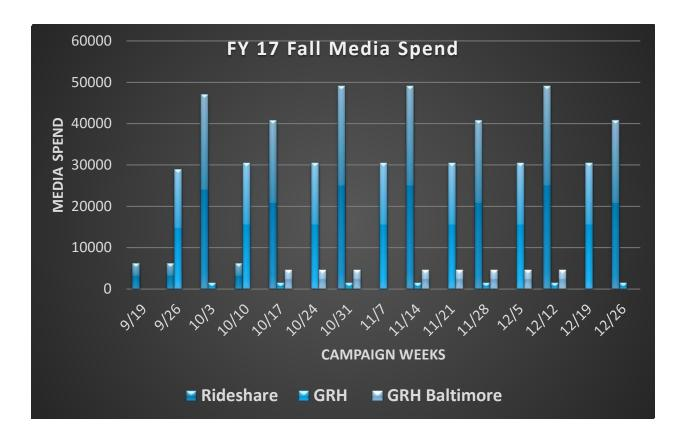
Rideshare Social Media Coverage Rideshare Online Coverage

| | | Commuter Connec | tions FY2017 Fall | Umbrella | | | Me | dia Sch | edule: Sp | ecific Da | ates Spo | ots Run (| Week of) | |
|----------|-----------------|---------------------|-------------------|---------------|-----------------|------|-----|---------|-----------|-----------|----------|-----------|----------|-------|
| | | Media Outlet | Format | Dial Position | Campaign to Run | 8/29 | 9/5 | 9/12 | 10/17 | 10/24 | 10/31 | 11/7 | 12/12 | 12/19 |
| ds | ≥ | NBC4/WRC | News | Channel 7 | 10/3-12/31/16 | | | | | | | | | |
| ards | | | | | | | | | | | | | | |
| Rew | ledia | Facebook | | | 10/19-12/31/15 | | | | | | | | | |
| Pool | Social Media | LinkedIn | | | 10/19-12/31/15 | | | | | | | | | |
| <u>ě</u> | Soc | | | | | | | | | | | | | |
| | Radio | WWDC-FM | Alternative Rock | 101 | 8/29-9/22/16 | | | | | | | | | |
| Day | a a | WIHT-FM | Top 40 | 99.5 | 8/29-9/22/16 | | | | | | | | | |
| | Social Media | Facebook | | | 8/29-9/22/16 | | | | | | | | | |
| Free | Sγ | Twitter | | | 8/29-9/22/16 | | | | | | | | | |
| Car F | ge | Text to 53 cell #s | | | 9/1/15 | | | | | | | | | |
| Ö | Text Message | Text to 456 cell #s | | | 9/8/16 | | | | | | | | | |
| | ž | Text to 221 cell #s | | | 9/19/16 | | | | | | | | | |

Legend

Pool Rewards TV Coverage Pool Rewards Social Media Coverage CFD Radio CFD Social Media CFD Text Message

Appendix D FY 2017 1st Half Paid Media Spend



Appendix E

Featured below is a list of Car Free Day 2016 media placements, across print, internet, radio and television outlets, along with a selection of social media placements.

| | CFD 2016 Print | & Online Coverage - 37 |
|---------|--|--|
| Date | Outlet | Topic linked to URL |
| 5/18/16 | EcoWatch | Paris Goes Car-Free First Sunday of Every Month |
| 7/12/16 | National Capital Region | Freight Plan, Car Free Day, and SafeTrack are all on |
| | Transportation Planning Board | the July 20 TPB agenda |
| 8/13/16 | Adams Morgan BID | News You Can Use |
| 8/23/16 | National Capital Region Transportation Planning Board | Change things up. Go car free or car-lite Sept. 22! |
| 8/25/16 | Adams Morgan BID | News You Can Use |
| 8/31/16 | Gallaudet University | Car Free Day: College Campus Challenge |
| 9/1/16 | Wash Cycle | Eyes on the Prizes: Car Free Day 2016 |
| 9/1/16 | Capitol Hill BID | Capitol Hill BID News |
| 9/2/16 | Northern Virginia Community College | This week @ NOVA – September 6, 2016 |
| 9/6/16 | Arlington Transportation Partners | Car Free Day - Team Bus, Bike & Walk |
| 9/9/16 | Red Brick Town | Go Car FREE in Alexandria on World Car Free Day! |
| 9/9/16 | goDCgo | Car Free Day is on Thursday, September 22. Are you ready to take the pledge? |
| 9/9/16 | Gallaudet University | Upcoming Events |
| 9/14/16 | Prince William Chamber | Try Transit Week and Car Free Day Encourage Driving Alternatives |
| 9/16/16 | Howard University - Office of Communications | CAR FREE DAY COLLEGE CAMPUS CHALLENGE |
| 9/16/16 | The Frederick-News Post | Car-free day is Sept. 22 |
| 9/17/16 | Washington Post | Prince William County news in brief |
| 9/17/16 | Prince William Living | Try Transit Week And Car Free Day Encourage Driving Alternatives |
| 9/19/16 | Inside NOVA | Try Transit Week, Car Free Day encourage driving alternatives |
| 9/19/16 | Greater Greater Washington | Join us for happy hour on Tuesday! |
| 9/19/16 | Reston Now | Alternative Transportation in the Spotlight This Week |
| 9/19/16 | Adams Morgan BID | News You Can Use |
| 9/21/16 | Yahoo News | World Car Free Day is Thursday: 5 cities taking part and what they're doing |

| 9/21/16 | goDCgo | Only One Day Left to Take the Pledge |
|---------|-------------------------------|---|
| 9/21/16 | CTV News | Five cities ditching four wheels for two on World Car |
| | | <u>Free Day</u> |
| 9/21/16 | Washington Post | Here's a good reason to ditch your car Thursday: It's |
| 5/21/10 | Washington Post | World Car Free Day |
| 9/21/16 | Mindful Healthy Life of Metro | Car Free Day September 22 and Bike and Walk to |
| 9/21/10 | DC | School October 5 |
| 9/22/16 | sNewsi | Ditching your Car on World Car Free Day |

| | CFD | 2016 Radio Coverage - 2 |
|---------|--------|--|
| Date | Outlet | Topic linked to URL |
| 9/21/16 | WMAL | Regional Businesses, Transit Agencies Support Upcoming Car Free Day, Sept. 22 |
| 8/30/16 | WMAL | Car Free Day Registration Opens |

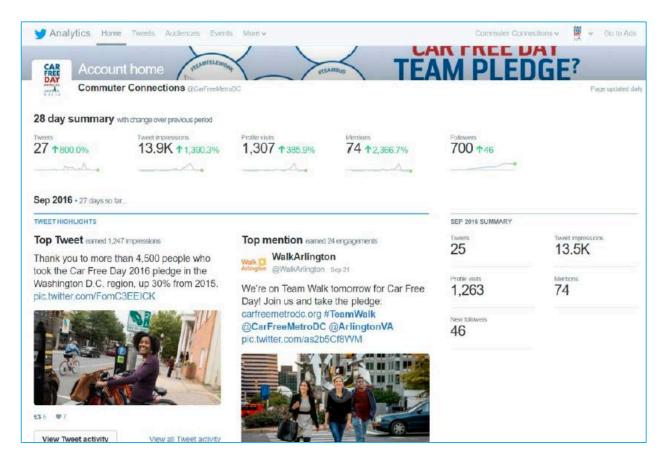
| | CFD 2016 Te | levision Coverage - 1 | | | | | | |
|---------------------------------|-------------|-----------------------------|--|--|--|--|--|--|
| Date Outlet Topic linked to URL | | | | | | | | |
| 9/22/2016 | WJLA | https://vimeo.com/184909397 | | | | | | |

Appendix F

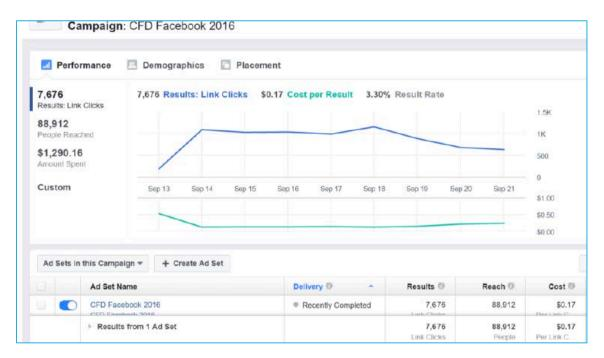
Car Free Day

Car Free Day activity over 25 days August 31 – September 22, 2016

Car Free Day Twitter Analytics



Car Free Day Facebook Analytics



Car Free Day Instagram Analytics



Appendix G

Social media campaigns have had a significant impact on website traffic. After looking at the data from 2015 compared to first half of 2016, the baseline for Commuter Connections traffic is much higher while the campaigns are running. Averaging website visits have gone from about 12,000 - 15,000 visitors a month to about 22,000 - 25,000 visitors a month:

| 🚾 Google Analytics | Home Reporting Customization Admin | | torenderstereden tore question |
|--|--|---------------|--|
| 9, Bearth Indon's & help | Audience Overview | | Jan 1, 2015 - Apr 21, 2016 |
| Dashboards | Email Export + Add to Dashboard Shortcut | | • |
| + Shortcuts | All Users 150.00% Seekline | + Add Segment | |
| Intelligence Events | Overview Session • VS Select a metro | | Hoarty Day Week Mont |
| Ø Real-Time | Sessions 1.00 | | month make anothe |
| Audience Overview Active Users Cohort Analysis (#5%) User Explorer (#1%) | 20000000000000000000000000000000000000 | | Interface Federate 3. 2001 Interface 5. 2001 |
| Demographics Interests Geo | Sessions Users 252,617 204,346 450, | | New Violtor Returning Violtor New Violtor |
| Behavior Tochnology Mobile Custom | % New Sessions 80.34% | | an a |
| Benchmarking | Demographics | Language | Sessions 1% Sessions |
| Users Floe | Language | * 1. er-a | 239,406 94.77% |
| Acquisition | Country | 2. eb.419 | 4,615 1.83% |
| | Cdy | 3. 1948 | 1.727 0.68% |
| Behavior | System | 4 engb | 1,273 0.50% |
| Conversions | Browser | 5 es-es | 674 0.27% |
| Conversions | Operating System | 6 en | 548 0.22% |
| | Service Provider | 7 🗰 | 530 0.21% |
| | Mobile | .B. pt-br | 361 0.14% |

Commuter Connections Rideshare October 3 - November, 2016

| Ad Group: Unlined | YAdS Campaigns v Circatives v Analytics v Tools v Co | mmuter Connectio | ons 🛩 🦉 | * 🔀 He | ip? | |
|--|--|----------------------|---------------------|------------------|------------------|-------------------------------|
| Impressions × 241,010 Ad group details Adg Margine in the long in t | | y show items that de | Rvered in this firm | e frame 🔹 Runnin | g Passe II | 🖹 This quarter 🗸 |
| 241,010 | | | | + Add Filter | Filters: Default | v Save filters |
| Add Ad Audence Desk Add A Audence Desk Display creatives Video: Pre-of & model Desk Display: Creatives Video: Pre-of & model Desk Display: Creatives Video: Pre-of & model Desk Display: Creatives Display: Creatives Display: Creatives Risplay: Pre-of & Model Display: Creatives Display: Creatives Risplay: Pre-of & Model Display: Creatives | | A | d group details | E. | | |
| India mount Dates 201 201 | | A | | | Total budget | |
| Ads At Audence Metric:: Summary v Breakdown: Klow v Export v Ø St Text product Daphary creatives Videos: Pre-col & Indicat Indication | | Bi | d amount | | Dates | |
| Twees Display greatives Videos: Pie-rol & indexed Text prolex Investions Ependix Results rate Cost parts Summary for 1 line 241001 \$12.56.00 \$957 \$2.45% Cost parts Set Costmature Consections (Carlfeethena)CC Fe 09 221001 \$12.56.00 \$221001 \$12.56.00 \$241001 \$12.56.00 \$241001 \$12.56.00 \$241001 \$12.56.00 \$241001 \$12.56.00 \$241001 \$12.56.00 \$241001 \$12.56.00 \$241001 \$12.56.00 \$241001 \$12.56.00 \$241001 \$12.56.00 \$241001 \$12.56.00 \$241001 \$12.56.00 \$241001 \$12.56.00 \$241001 \$12.56.00 \$241001 \$12.56.00 \$241001 \$12.56.00 \$241001 \$12.56.00 \$241001 \$12.56.00 \$241001 \$12.56.00 \$241001 \$12.56.00 \$12.56.00 \$241001 \$12.56.00 \$241001 \$12.56.00 \$241001 \$12.56.00 \$241001 \$12.56.00 \$241001 \$12.56.00 \$241001 \$12.56.00 \$241001 \$12.56.00 \$241001 \$12.56.00 \$241001 \$12.56.00 \$241001 \$12.56.00 | 2817 | | | | | |
| Toted proles impossion Egend is Results rate Cost part Summary for 1 km 241.01 \$1.250.00 \$2.250.00 \$2.250.00 < | Ads 2% Audence | Metrics | : Summary 🛩 | Breakdown: N | one 🗸 🗋 🕹 Esp | ort v |
| Summary for 1 km 241 01 \$1258.00 \$972 \$245.01 1 List closs and List close | | | | | | |
| Commeter Connections (ClaffindhamCC Feb 0) Cont per the Cont per Cont per the Cont per the Cont per Cont per the | | | | | | Cost per result \$2.22 |
| Its new tho early to start good habbs. Lak click a Lak click a Lak click a Cont per link Ridenhave Spring 2115 7 Unitted The data reported on this page is an estimate, and should not be considered official for billing purposes. Cont per link Cont per link | Suttriary for 1 item | 241,010 | \$1,256.07 | | | Cast per link click |
| 6 2016 Writer twittercom About us Contact Blog Status Lopo Bitand API Bushess Holp Jobs TwitterTems Privacy | | 241,010 | \$1,258.03 | | | \$2.22 Cast per link click |
| | The data reported on this page is an estimate, and should not be considered official for billing purposes. | | | | | |
| | | | | | | |
| | | | | | | |
| | | | | | | |
| | | | | | | |

| Go Greenman (- | (7084159) * | | | | | | Create A |
|---|--|------------|----------------------|-------------------|---|--|--------------------|
| | ennan > Campaign: www.commuterconnections.orgWebsite deshare Spring 2016 | | | | Search | h * Filters * Oct 1, 201 | 6 - Nov 30, 2016 🔻 |
| Performance | Demographics Placement | | | | 4 | kd Set 💽 On | / # 8 |
| 7,978 Results: Link Clicks 123,687 People Roached \$1,927.28 Avaount Spent Custom | 7,978 Results: Link Clicks \$0.24 Cost 2.88% | ~ | 2y 13 Nev 20 Nev | × \$0 | 0 0 0 0 0 5 140 5 140 5 140 5 7 140 5 140 | Lideshare Spring 2016 Librery 1 Approxed) are Post 48 mount Spent Today 54 35 45 3120 00 4 375 65 total spent of 15 476 56 bit celcula ab 0, 2016 2:35pm - Dec 04, 2016 Lidelaward for Link 2:05 and 56 Lite | |
| Ads in this Ad Set + | + Create Ad | | | | Columns: I | Performance * Breakdown | Export * |
| Ad Name | | Delivery 0 | Results () | Reach () | Cost () | Amount Spent () | Relevanc () |
| • | acebook Rideshare Spring 2016 - Website Clicks ww.commuterconnections.org Website Clicks IV Rideshare Spr | Active | 7,978 Link Clicks | 123,687 | \$0.24 Per Link Click | \$1,927.28 | 7 |
| Results | from 1 Ad | | 7,978 Link Cildes | 123,687 People | \$0.24 Per Liok Cilck | \$1,927.28 Totat Spent | |
| | | | | | | | |
| | | | | | | | |

| | aign: Instagram Ridesi | hare Spring 2016 | | | | | | | Search * Filters | Oct 1, 2016 – Nov 30, 2016 |
|---|--|--------------------|---------------------|-------|--------------------|------------------|---------------------------|----------------------|---|--|
| Performa | nce 🔝 Demographics | Placement | | | | | | | Campaign 🗨 | On / Ø 8 |
| 41 esuits: Link Click 5,862 eople Reached 1,445.78 mount Spent | | Clicks \$3.28 Cost | 0.27% Result Rate | | ر ح | ~ | 1 | 40 30 20 | Instagram Ride Delivery e Active Objective Traffic See Instagram Pos | share Spring 2016 |
| ustom | Sep 25 Oc | 12 Oct9 O | ct 15 Oct 23 | 0α 30 | Nov 6 Nov 13 | Nov 20 | Nev 27 Dec 4 | 10 56 00 54 00 | Total Schedule | day at of \$3,758.49 budget m – Dec 04, 2016 11.59pm |
| Ad Sets in this | Campaign + Create Ad S | et | | | | | | \$2.00 | Columns: Performance * | Breakdown * Export * |
| A | i Set | | Delivery 0 | | Results () | Reach () | Cost () | Budget () | Amount Spent () | Schedule () |
| | deshare Spring 2016 Itagram Rideshare Spring 2016 | | Active Approved | | 441 Link Clicks | 95,862 | \$3.28 Per Link Click | \$88.00 Daily | \$1,445.78 | Feb 9, 2016 - Dec 4, 2016 300 days |
| | Results from 1 Ad Set | | | | 441 Link Clicks | 95,862 People | \$3.28 Per Link Cilcik | | \$1,445.78 Total Spent | |
| | | | | | | | | | | |

| ∃ Ads Mana | are : | | | | | arch | | ۹. | Go 🕶 🛛 🚱 | Help |
|-------------------------------|-----------------------------------|------------------------|--------|----------------------|------------------|--------------------------|------------------|---------------------------------------|------------------------------|----------------|
| Go Greenman | (47084159) * | | | | | | | | | Create |
| Account: Go G Campaig | reenman n: SafeTrack | | | | | | | Search ¥ Filters | * Sep 1, 2016 | - Sep 30, 2016 |
| Performance | Demographics Demographics | | | | | | | Campaign | On 🧳 | |
| 2,130 Iesults: Link Clicks | 2,130 Results: Link Clicks \$0.11 | Cost 4.91% Result Rate | e | | | | | SafeTrack | | |
| 9,328 | \wedge | | | | | | 500 | Delivery Gompleted | | |
| eople Reached | \sim | | | | | | 400 | Objective Traffic See Post # | | |
| mount Spent | Sep 1 Sep 4 Sep 7 | Sep 10 Sep 12 | Sep 16 | Sep 19 Sep 22 | Sep 25 | Sep 28 Oct 1 | 300 | Amount Spent To \$0.00 spent today | day | |
| | | . dep to | oop in | oop 10 oop 14 | 042.0 | 001 | | 54.653 84 total spe Total Schedule | nt of \$4,653-84 budg | et |
| | \checkmark | | | | | | \$0.10 | | m – Sep 05, 2016 5 | 00pm |
| Ad Sets in this Camp | algn + Create Ad Set | | | | | | | Columns: Performance + | Breakdown * | Export * |
| Ad Set | | Delivery D | | Results () | Reach () | Cost () | Budget () | Amount Spent () | Schedule () | |
| SafeTrai SafeTrai | | Completed | | 2,130 Link Clicks | 19,328 | \$0.11 Per Link Click | \$50.00 Daily | \$235.26 | Jun 2, 2016 – Sej 95 days | p.5, 2016 |
| Result | its from 1 Ad Set | | | 2,130 Link Clicks | 19,328 People | \$0.11 Per Link Click | | \$235.26 Total Spent | | |
| | | | | | | | | | | |
| | | | | | | | | | | |
| | | | | | | | | | | |
| | | | | | | | | | | |
| | | | | | | | | | | |
| | | | | | | | | | | Report a Pro |

SafeTrack Transit Reports ran September 19 – October 16, 2016

'Pool Rewards October 3 – December , 2016

| Ad Set: Pool Rewar Performance Demog 1,548 Results Lint Clicks 33,872 People Reached S493.67 Custom Oc Ads In this Ad Set + + Create Ad Name this Consulter bancet Spect | aphics Placement sults: Link Clicks \$0.32 Cost 3.0 | | lov 20 Nov 27 | 200 100 Dec 4 0 51 50 | P D D D S S S S S S S S S S S S S | Filters Oct 14 Set Off O | , 2016 11:50pm |
|--|---|----------------|----------------------|-----------------------------------|---|--|-----------------------------|
| Ad Set: Pool Rewar Performance Demog 1,548 1,548 R 33,872 Progle Reached 5493.67 Custom Ads in this Ad Set + + Create Ad Name thin consuder Ad Name | s 2016 aphics Placement suits: Link Clicks \$0.32 Cost 3.0 | | lev 20 Nev 27 | 0 Dec 4 | A P D D S S S S S S S S S S S S S S S S S | Ad Set Off Pool Rewards 2016 Nelvery I inactive I inac | 1 nutpet , 2016 11 50pm |
| 1,548 1,548 <td< td=""><td>sults: Link Clicks \$0.32 Cost 3.0</td><td></td><td>lev 20 Nev 27</td><td>0 Dec 4</td><td>P D D D S S S S S S S S S S S S S</td><td>Pool Rewards 2016 Nelivery Insche lee Post @ No Spent Today 1.356 (8 hold spent of \$1.021 Chedule et 00, 2016 11 45am – Nov 27</td><td>51 hudget , 2016 11 59pm</td></td<> | sults: Link Clicks \$0.32 Cost 3.0 | | lev 20 Nev 27 | 0 Dec 4 | P D D D S S S S S S S S S S S S S | Pool Rewards 2016 Nelivery Insche lee Post @ No Spent Today 1.356 (8 hold spent of \$1.021 Chedule et 00, 2016 11 45am – Nov 27 | 51 hudget , 2016 11 59pm |
| Ads in this Ad Set + + Create Ads in this Ad Set + + Create Ads In this Ad Set + the Create Ads In this Ad Set + the Create Ads In this Ad Set + the Create | 1 | | Iov 20 New 27 | 0 Dec 4 | 0 D4 80 9 A2 90 S6 90 S6 90 S6 | Nelivery i Inactive like Post ∰ umount Spent Today 0.00 spect locay 1.326 (I) Insat spent of \$1.527.1 ichedule te 00, 2016 11.45am — Nov 27 Hodding & Optimization | , 2016 11:50pm |
| Ads in this Ad Set + + Create Ad Name Ad Name thin consuders Ad Name thin consuders Ad Name | 16 Oct 23 Oct 30 | Nov 5 Nov 13 1 | kov 20 Nov 27 | Dec 4 0 | 0 Au 50 50 Fe 50 Bi | iee Post ∰ umount Spent Today 0.00 spent loday 1.326 18 total spent of \$1.527 f ichedule ete 09, 2016 11.45am —Nov 27 Midding & Optimization | , 2016 11:50pm |
| Ansart Sport Custom Custom Ads in this Ad Set + Create Ad Name Custom C | 16 Oct 23 Oct 30 | Nov 6 Nov 13 1 | 10v 20 Nov 27 | Dec 4 51 | 20 Fe | 1.326 18 total spent of \$1.527.5 ichedule ieb 00, 2016 11.45am – Nov 27 Ridding & Optimization | , 2016 11:50pm |
| Ads in this Ad Set * + Create Ad Name Ad Name Proc Revails S | 16 Oct 23 Oct 30 | Nov 6 Nov 13 | 10v 20 Nov 27 | 51 | 50 Fe | eb 09, 2016 11.45am - Nov 27 Sidding & Optimization | |
| Ad Name | | | | | | and wheth many another hand there is both 470 | |
| Ad Name | | | | \$0 | | our desivery opposition of the Click four get charged per Link Click | |
| tdm.commutero Poor Rewards S | đ | | | | Columns: P | Performance + Breakdo | own * Export * |
| Pool Rewards S | | Delivery 0 + | Results () | Reach () | Cost () | Amount Spent () | Relevanc 0 |
| Besults from 1 Ad | tim.commuterconnections.org/mwcog/ - Website Clicks Pool Rewards Spring 2316 > Pool Rewards 2016 | | 1,548 Link Clicks | 33,872 | \$0.32 Per Link Click | \$493.67 | 6 |
| Results from 1 Ad | | | 1,548 Link Clicks | 33,872 People | \$0.32 Per Link Cilick | \$493.67 Total Spent | |
| | | | | | | | |
| | | | | | | | |
| | | | | | | | Report a Prob |