National Capital Region
Transportation Planning Board
Technical Committee

January 10, 2020

Item 7

City of San Antonio





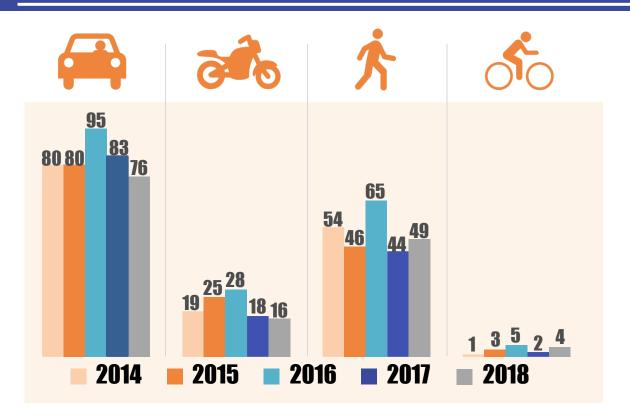
The Driving Force





San Antonio Roadway Fatalities






5-YEAR AVERAGE 2014-2018



San Antonio Roadway Fatalities







ZERO





- **Education**
- **Encouragement**
- Engineering
- **Enforcement**
- Evaluation



Changing Driver Behavior











Unsafe Behaviors









| Phone |
|-------------|
| Distraction |

At-Risk Speeding

Harsh Braking

3.4X

3X

1.8X



Innovation Partners









Contest App



Improve driver & road safety

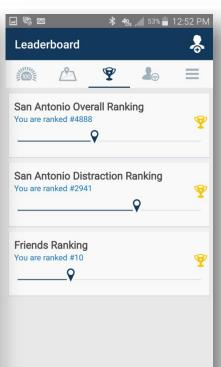
Drivers compete & eligible for prizes

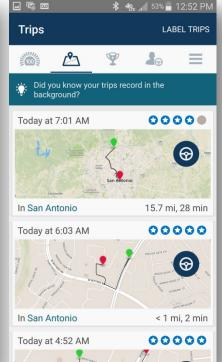
Road condition data captured for City

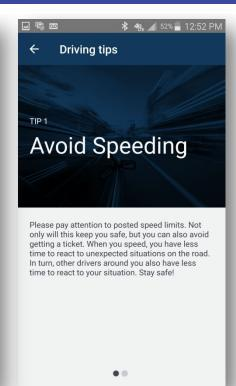


Contest App











Safest Driver Contest Prizes

Sponsored by USAA®

Earned Prizes

Overall Safest Driver Least Distracted Driver Safest Military Driver

3 Grand Prize Winners of \$10,000

54 Bi-Weekly Winners of \$500

Random Drawing of App Users

One Grand Prize Winner of \$2,000

18 Bi-Weekly Prize Winners of \$150

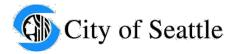


Contestants

Users

CITY of **BOSTON**

5,407



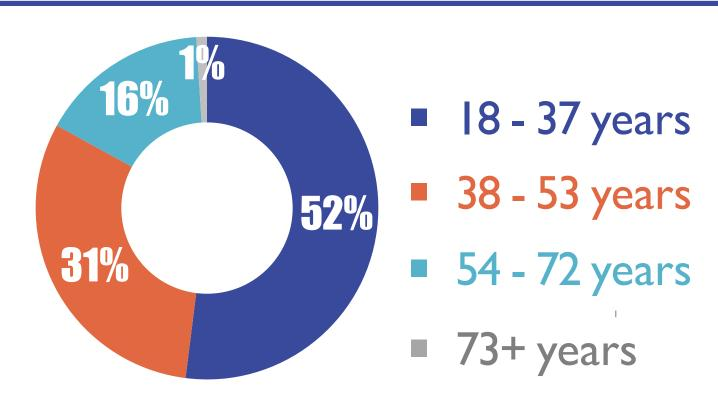
4,150



14,149



Contestant Ages





Contestant Survey

My driving behavior improved

with San Antonio's Safest Driver app...



Distracted Driving



Harsh Braking



Speeding



SAN ANTONI

Initial Contest Results

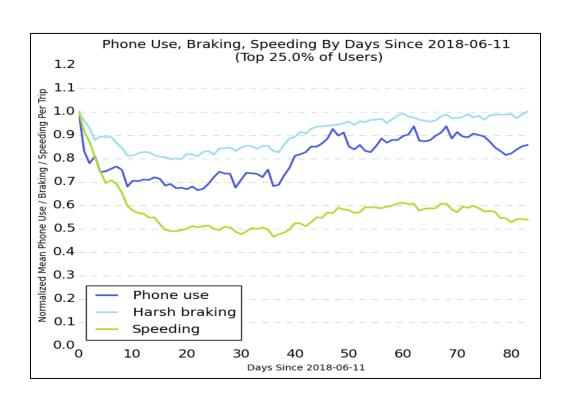
CITY of **BOSTON** City of Seattle Distracted Driving **29%** 47% 35% **17%** Harsh Braking 37% 30% 28% 35% **45%** Speeding

Top 25% of App Users

15



Overall Contest Results





Distracted Driving

15%

Harsh Braking

0%

Speeding

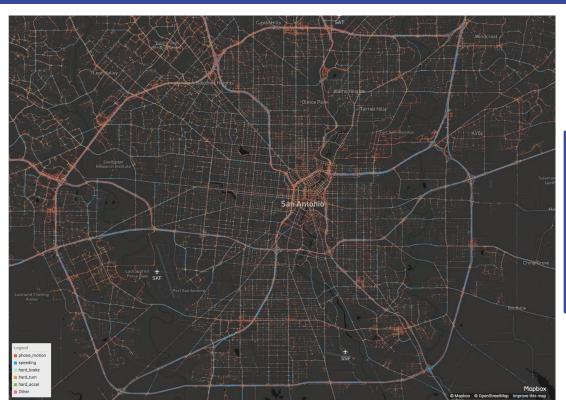
46%

Top 25% of App Users

16



Our Roadways



Blue = Speeding

Red = Phone Distraction

Aqua = Braking

Green = Acceleration

Orange = Cornering



Our Roadways

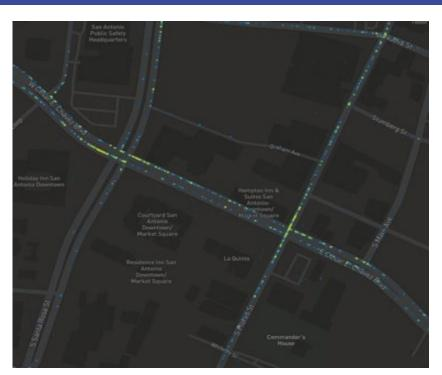




Distracted Driving



Our Roadways



César Chávez Blvd. near Santa Rosa St.



Distracted Driving



Feedback

"Being a father, it's made me aware to drive safer for myself and others in the road."

"My wife likes the way I drive now. Happy wife, happy life."

"It kept me honest on the road. My family saw my new safety awareness not only me but for everyone else on the road."





Feedback



"It was fun and eye opening being in a vanpool and being able to see three results of other driver's habits."

"It improved my gas mileage! I went from filling up once a week to once every 2 weeks. I averaged 31 mpg."





Lessons Learned



Contest
Sponsorship
& Partnership



Engage Business Community





Replace Sweepstakes



TCI

Safer Drivers



Winners Luncheon



Safest Driver & Safest Military Driver

Art Reinhardt, PE, CFM Interim Deputy Director

Art.Reinhardt@sanantonio.gov 210.207.7785

