

# Pilot Transit Initiatives at DDOT

Analysis of Bus Transit Performance



### **Outline**

- 1. Introduction
- 2. Extended Peak Period Parking Restrictions During SafeTrack
  - a. Methodology
  - b. Results
  - c. Limitations
- 3. Temporary Rhode Island Bus Lane
  - a. Bus Performance
  - b. Compliance
  - c. Limitations
- 4. Lessons Learned & Recommendations

### Research Questions

#### 2 projects:

1. SafeTrack: 6/4/16 - 6/25/17

Performance: Did the extended rush hour parking restrictions during SafeTrack improve bus mobility and reliability?

2. Red Line Shutdown: 7/21/18 - 9/3/18

Performance: For the G9, did the bus lanes improve bus operations and increase ridership?

Compliance: Did private motorists follow the lane restrictions and not drive in the bus lane?

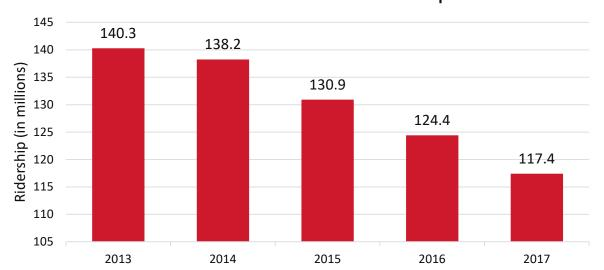
- 1. Introduction
- 2. Parking Restrictions
- 3. Bus Lane
- 4. Lessons Learned & Recommendations



### The New Normal

- Major repairs/shutdowns on Metrorail
  - SafeTrack: 6/4/16 6/25/17
  - Red Line Shutdown: 7/21/18 9/3/18
- Transit ridership is falling
- New tactics, projects and evaluation methodologies are needed to achieve DC's mode share and sustainability goals

#### WMATA Metrobus Ridership



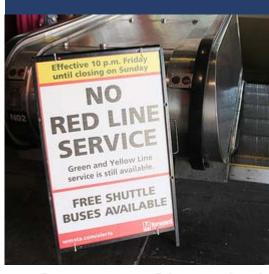
- 1. Introduction
- 2. Parking Restrictions
- 3. Bus Lane
- 4. Lessons Learned & Recommendations



# SafeTrack – Parking Restrictions

- SafeTrack
  - Accelerated track work plan
  - 16 Safety Surges: long duration track outages for major projects in key parts of the system
  - Announced on 5/6/16
  - Surges began on 6/4/16
- One Response to Improve Bus Transit:
  - Selected corridors w/key transit routes & rush hour
     parking restrictions extended no parking hours
  - Sign shop produced and installed thousands of temporary signs

- 1. Introduction
- 2. Parking Restrictions
- 3. Bus Lane
- 4. Lessons Learned & Recommendations



Metro riders face year of 'massive' repairs, shutdowns, service cuts

Metro Unveils Yearlong Track Work Program, Will Shut Down Sections Of Lines

# Parking Restrictions

	AM Peak	PM Peak
Normal Rush Hour Parking Restriction	7-9:30am	4-6:30pm
SafeTrack Rush Hour Parking Restriction	7-10am	4-7pm
WMATA Peak Periods	6-9am	3-7pm

Safe Track Dates: 6/4/16 – 6/25/17

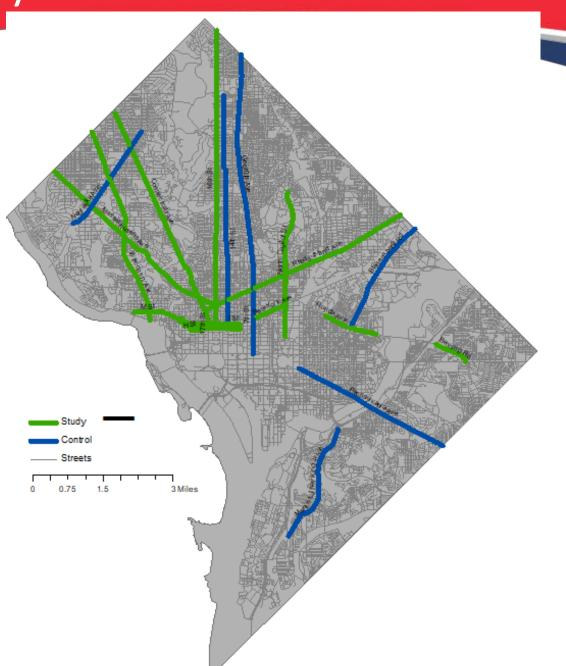


- 1. Introduction
- 2. Parking Restrictions
  - a. Methodology
  - b. Results
  - c. Limitations
- 3. Bus Lane
- 4. Lessons Learned & Recommendations

ס



# **Study & Control Corridors**



- 1. Introduction
- 2. Parking Restrictions
  - a. Methodology
  - b. Results
  - c. Limitations
- 3. Bus Lane
- 4. Lessons Learned & Recommendations

/



# Study & Control Bus Lines

Study Corridors		
No.	Street	Bus Lines
1	16th St NW	S4, S9
2	Benning Rd NE	X2, X9
3	Benning Rd SE	U8
4	Connecticut Ave NW	L2, N4, N6
5	Florida Ave NE	90, X3
6	H St NW	30N, 30S, 32_E, 33_S, 36_E, 39_E, 42_S, S4
7	I St NW	30N, 30S, 32_W, 33_N, 36_W, 38B_W, 39_W, 42_N, S4
8	M St NW	30N, 30S, 31, 33, 38B, D5
9	Massachusetts Ave NW	N4, N6
10	North Capitol St NE/NW	80
11	Pennsylvania Ave NW	31, 32, 36, 39, D5
12	Rhode Island Ave NE to NW	83, 86, G8, T14
13	Wisconsin Avenue NW	30N, 30S, 31, 33

	Control Corridors			
1	14 <sup>th</sup> Street NW	52, 53, 54		
2	Bladensburg Road NE	B2		
3	Georgia Ave/7 <sup>th</sup> Street NW	70, 79		
4	Martin Luther King Jr. Avenue SE/SW	90, A9		
Ę	Nebraska Avenue NW	M4		
•	Pennsylvania Ave SE	30N, 30S, 32, 36, 39		

#### 1. Introduction

- 2. Parking Restrictions
  - a. Methodology
  - b. Results
  - c. Limitations
- 3. Bus Lane
- 4. Lessons Learned & Recommendations



### Data

#### Data:

- AVL bus travel speed & time data from WMATA
  - Unit: timepoint pair segments
- INRIX general travel speed data from RITIS
  - Unit: TMC segments

#### Dates:

- Before: 10/1/15 to 10/22/15
- During: 10/4/16 to 10/20/16
- After: 10/3/17 to 10/26/17

#### Days of the Week

- Tuesday
- Wednesday
- Thursday

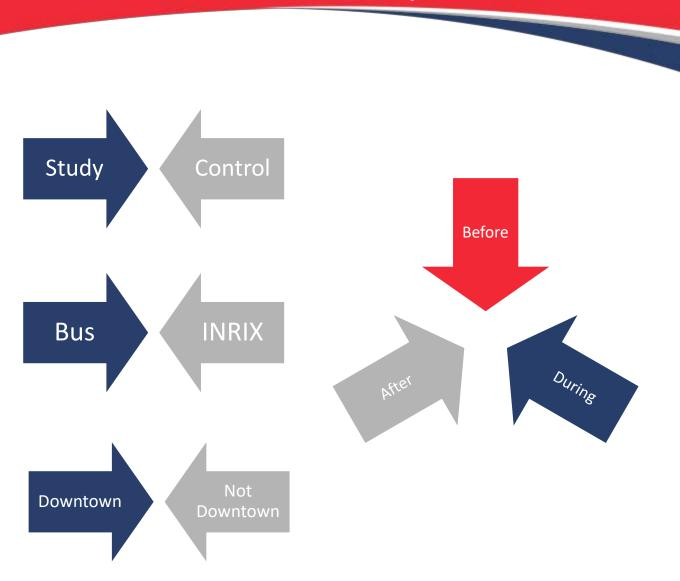
#### 1. Introduction

- 2. Parking Restrictions
  - a. Methodology
  - b. Results
  - c. Limitations
- 3. Bus Lane
- 4. Lessons Learned & Recommendations

#### Times:

- 9:15am-10am
- 6:15pm-7pm

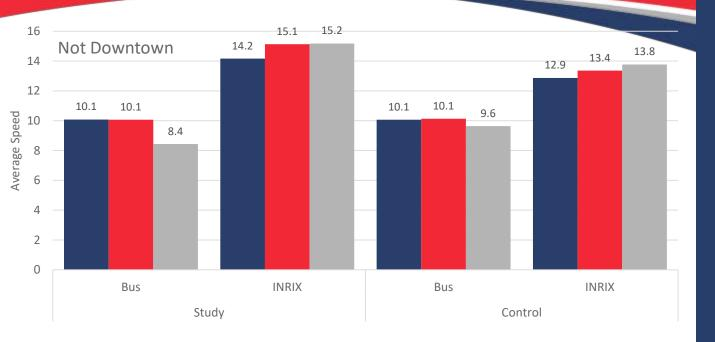
# 4 Dimensions of Comparisons

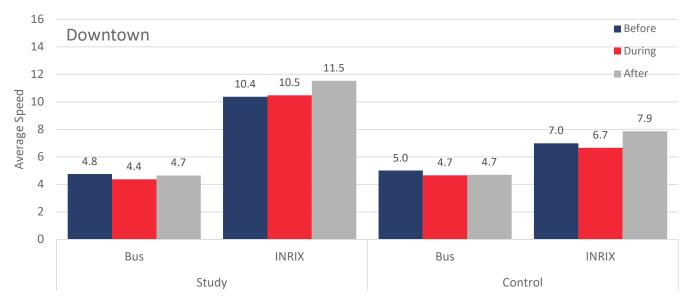


- 1. Introduction
- 2. Parking Restrictions
  - a. Methodology
  - b. Results
  - c. Limitations
- 3. Bus Lane
- 4. Lessons Learned & Recommendations



### Average PM Speeds





#### 1. Introduction

#### 2. Parking Restrictions

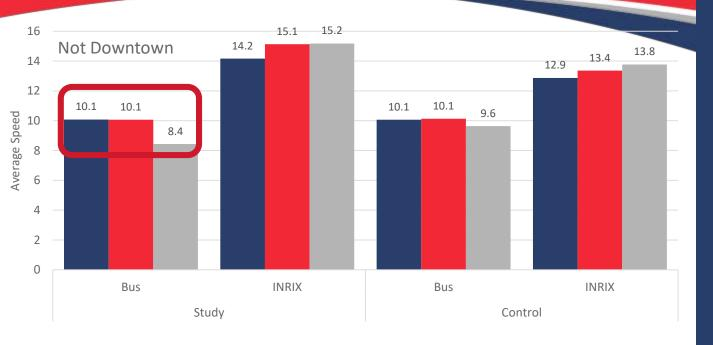
- a. Methodology
  - b. Results
  - c. Limitations

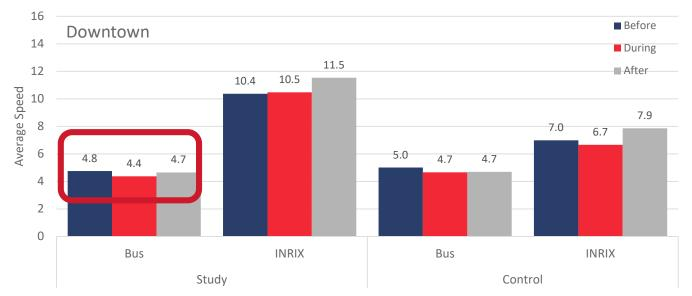
#### 3. Bus Lane

4. Lessons Learned & Recommendations



### Average PM Speeds





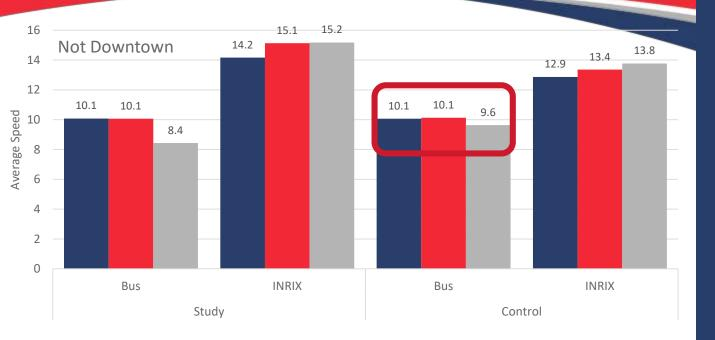
#### 1. Introduction

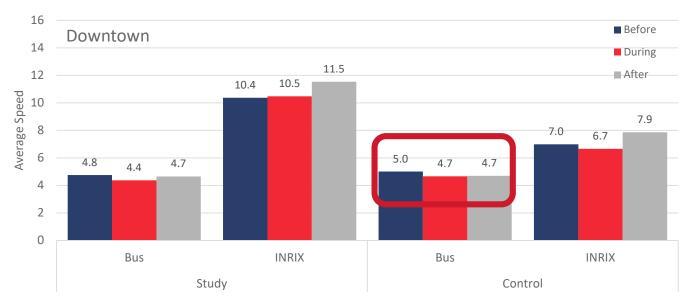
#### 2. Parking Restrictions

- a. Methodology
  - b. Results
  - c. Limitations
- 3. Bus Lane
- 4. Lessons Learned & Recommendations



### Average PM Speeds





#### 1. Introduction

#### 2. Parking Restrictions

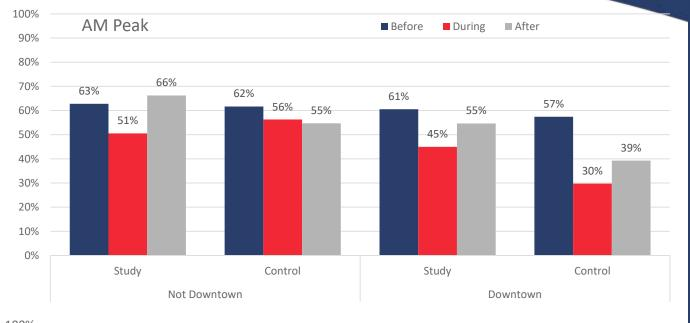
- a. Methodology
  - b. Results
  - c. Limitations

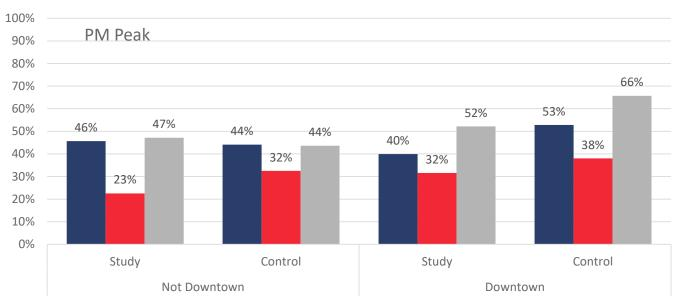
#### 3. Bus Lane

4. Lessons Learned & Recommendations



### Average On Time Percent





- 1. Introduction
- 2. Parking Restrictions
  - a. Methodology
    - b. Results
    - c. Limitations
- 3. Bus Lane
- 4. Lessons Learned & Recommendations



### Limitations & Lessons Learned



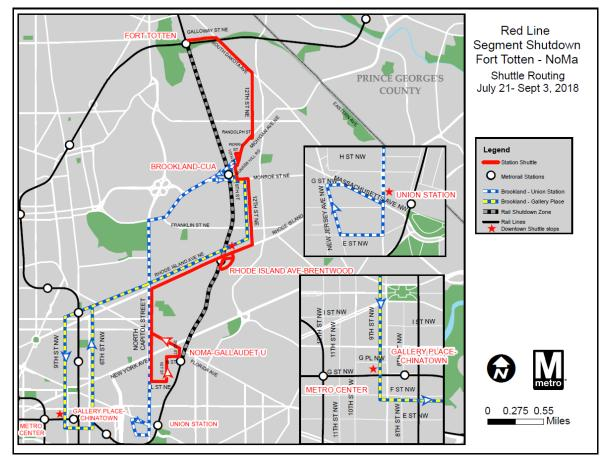
- Difficult to compare year to year – schedule, bus stop & technology changes
- Difficult to find equivalent control corridors
- INRIX TMCs not equivalent to bus timepoint segments
- Unable to verify implementation & enforcement

#### 1. Introduction

- 2. Parking Restrictions
  - a. Methodology
  - b. Results
  - c. Limitations
- 3. Bus Lane
- 4. Lessons Learned & Recommendations

### Red Line Shutdown

- Red Line Shutdown: 7/21/18 9/3/18
  - Rhode Island Ave and Brookland stations closed
  - No Red Line service between Fort Totten and NoMa-Gallaudet U
- 4/2018: WMATA & DDOT begin planning

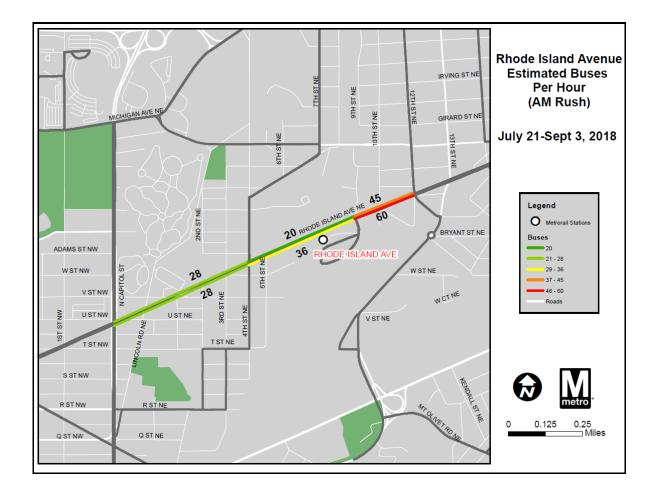


- 1. Introduction
- 2. Parking Restrictions
- 3. Bus Lane
  - a. Bus Performance
  - b. Compliance
  - c. Limitations
- 4. Lessons Learned & Recommendations



### Temporary Bus Lane

- North Capitol Street to 12<sup>th</sup> Street NE
- Additional bus service and shuttle services



- 1. Introduction
- 2. Parking Restrictions
- 3. Bus Lane
  - a. Bus Performance
  - b. Compliance
  - c. Limitations
- 4. Lessons Learned & Recommendations



# Temporary Bus Lane



Bus Lane signs & pavement markings



7am – 7pm parking restrictions, Mon-Sat



- 1. Introduction
- 2. Parking Restrictions
- 3. Bus Lane
  - a. Bus Performance
  - b. Compliance
  - c. Limitations
- 4. Lessons Learned & Recommendations







### Bus Performance - Methodology

#### **G9** Bus Travel Speeds

- WMATA AVL data
- Unit: timepoint pair segments

#### G9 Bus Reliability (On-Time Performance)

WMATA AVL data

#### G9 Ridership

- WMATA APC data
- Unit: bus stop segments

#### General Travel Speeds

- INRIX data
- Unit: TMC segments

#### **Times**

- AM Peak: 6am-9am
- PM Peak: 3pm-7pm

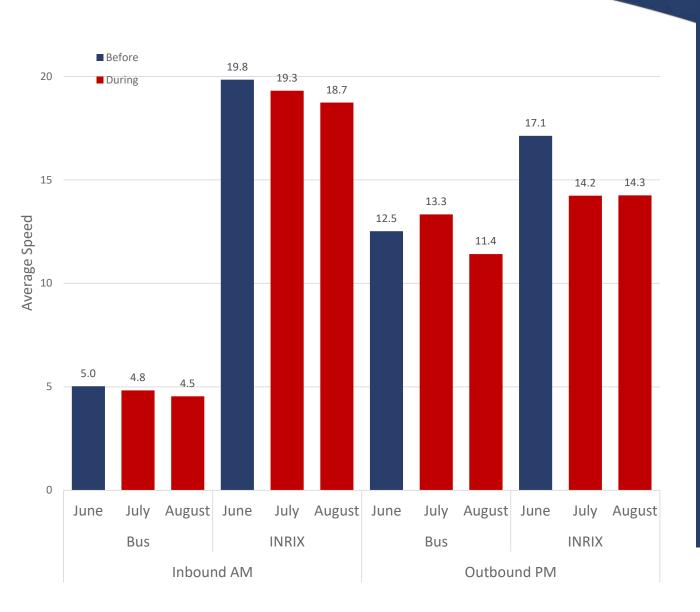
#### Dates

- Before: June 26-28
- During: July 24-26
- During: August 7-9

- 1. Introduction
- 2. Parking Restrictions
- 3. Bus Lane
  - a. Bus Performance
    - Methodology
    - Results
  - b. Compliance
  - c. Limitations
- 4. Lessons Learned & Recommendations



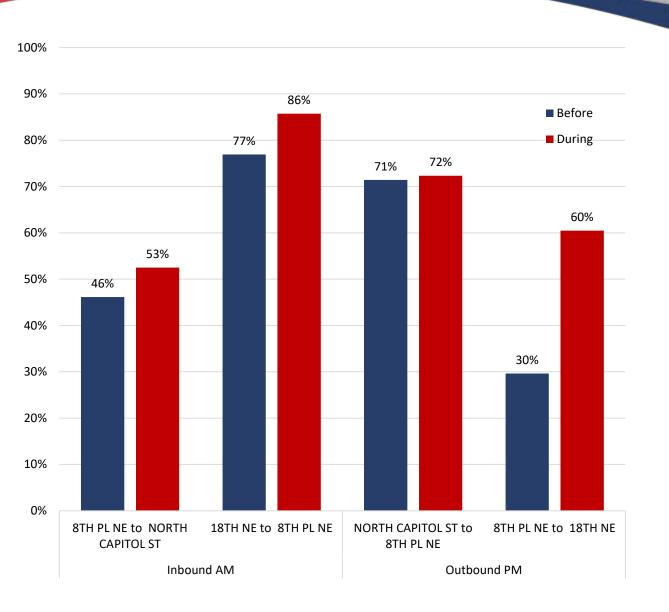
# Bus & General Travel Speeds



- 1. Introduction
- 2. Parking Restrictions
- 3. Bus Lane
  - a. Bus Performance
    - Methodology
    - Results
  - b. Compliance
  - c. Limitations
- 4. Lessons Learned & Recommendations



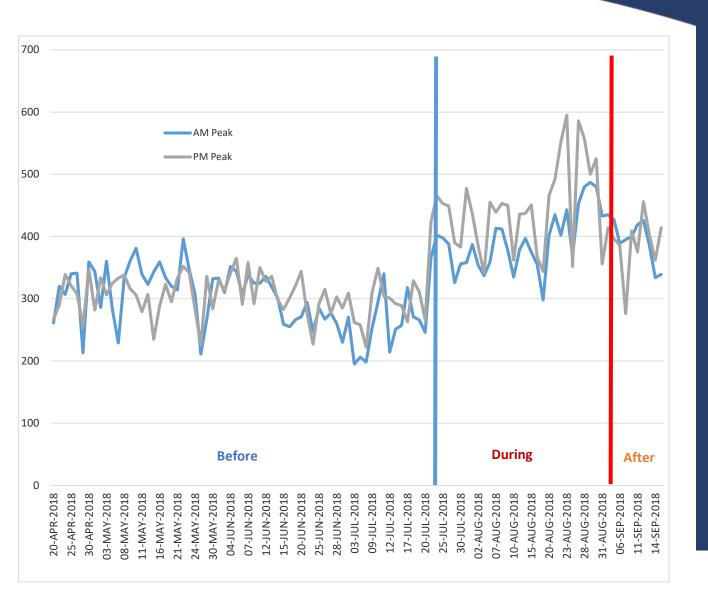
### On Time Performance



- 1. Introduction
- 2. Parking Restrictions
- 3. Bus Lane
  - a. Bus Performance
    - Methodology
    - Results
  - b. Compliance
  - c. Limitations
- 4. Lessons Learned & Recommendations



# Ridership



- 1. Introduction
- 2. Parking Restrictions
- 3. Bus Lane
  - a. Bus Performance
    - Methodology
    - Results
  - b. Compliance
  - c. Limitations
- 4. Lessons Learned & Recommendations

MEAN GOVERNMENT OF THE DISTRICT OF COLUMBIA MAYOR

# Compliance - Methodology

Private vehicles in bus lane, Buses not in bus lane

#### **DDOT**

- Qualitative Observations: 7/31 & 8/1
- Traffic Counts: 8/7 & 8/29
- Locations: Lincoln Avenue NE, North of 5th Street NE, and 10th Street NE
- Times: 8:30am-10:15 am and 11:15am-12:30pm

#### **HUTRC**

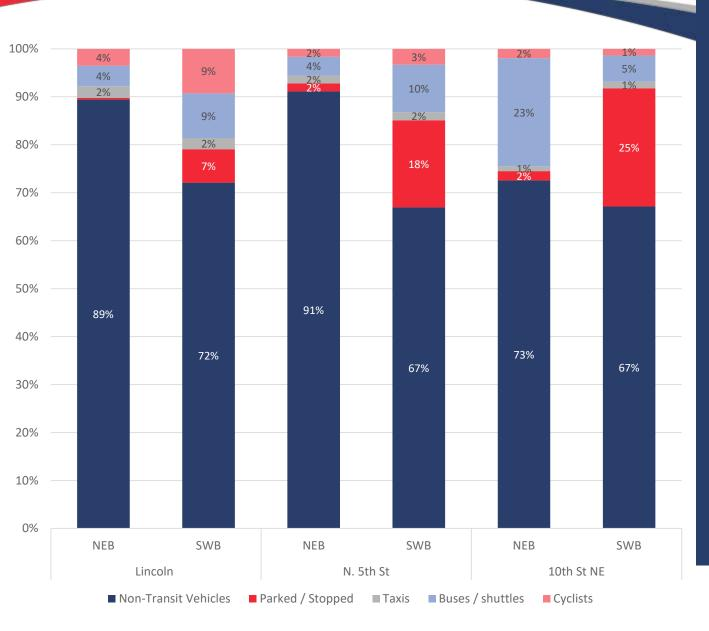
- Traffic Counts: 8/7
- Tube Counters & Cameras
- Times: 6am-7pm
- Locations: 200, 600 & 1000 blocks

- 1. Introduction
- 2. Parking Restrictions
- 3. Bus Lane
  - a. Bus Performance
  - b. Compliance
    - Methodology
    - Results
  - c. Limitations
- 4. Lessons Learned & Recommendations





# Compliance – Bus Lane Usage



- 1. Introduction
- 2. Parking Restrictions
- 3. Bus Lane
  - a. Bus Performance
  - b. Compliance
    - Methodology
    - Results
  - c. Limitations
- 4. Lessons Learned & Recommendations

DISTRICT OF COLUMBIA

MUDIEL ROWSED MAYOR

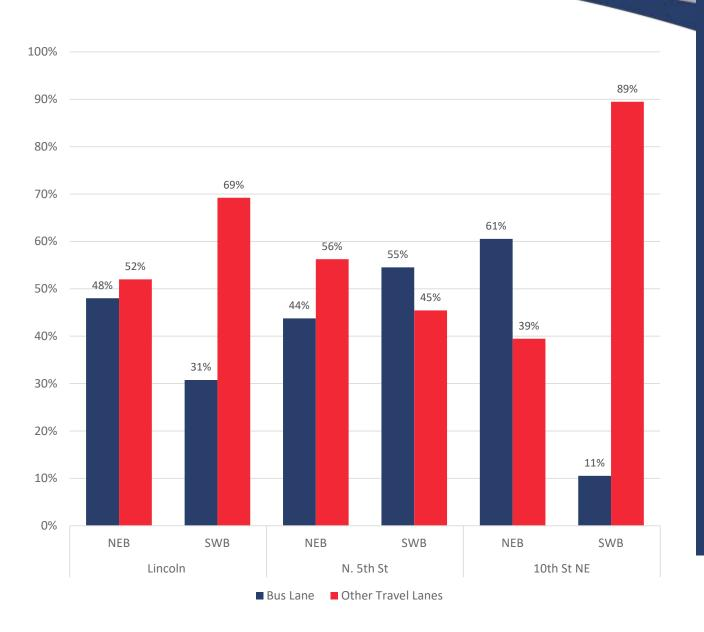
# Compliance – Bus Lane Usage



- 1. Introduction
- 2. Parking Restrictions
- 3. Bus Lane
  - a. Bus Performance
  - b. Compliance
    - Methodology
    - Results
  - c. Limitations
- 4. Lessons Learned & Recommendations

WE ARE GOVERNMENT OF THE DISTRICT OF COLUMBIA

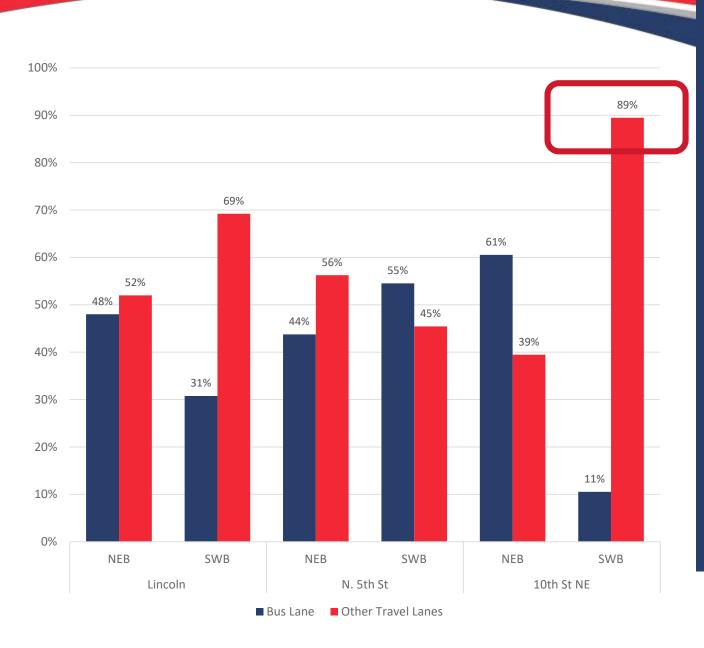
### Compliance – Buses



- 1. Introduction
- 2. Parking Restrictions
- 3. Bus Lane
  - a. Bus Performance
  - b. Compliance
    - Methodology
    - Results
  - c. Limitations
- 4. Lessons Learned & Recommendations

OVERNMENT OF THE DISTRICT OF COLUMBIA

### Compliance – Buses



- 1. Introduction
- 2. Parking Restrictions
- 3. Bus Lane
  - a. Bus Performance
  - b. Compliance
    - Methodology
    - Results
  - c. Limitations
- 4. Lessons Learned & Recommendations



### Limitations

#### **Implementation**

- Pavement markings' visibility/frequency
- DMS locations
- Temporary signage removed
- Bus left turns

Enforcement

New evaluation process





- 1. Introduction
- 2. Parking Restrictions
- 3. Bus Lane
  - a. Bus Performance
  - b. Compliance
  - c. Limitations
- 4. Lessons Learned & Recommendations



### Recommendations

#### **Takeaways**

- Extended Rush Hour Parking Restrictions
  - Unclear results: potential implementation / enforcement issues
- RI Bus Iane
  - Continued higher ridership of G9 after shutdown ended
  - Improved reliability

#### **Recommendations**

- Early, multi-agency coordination
- Enforcement
  - Incorporate incentives for all agencies
  - Deploy increased staff presence
  - Enhanced visibility of markings & signage
  - Automated enforcement
- Evaluation include early in project planning process

- 1. Introduction
- 2. Parking Restrictions
- 3. Bus Lane
- 4. Lessons Learned & Recommendations





### **Outline**

- 1. Introduction
- 2. Extended Peak Period Parking Restrictions During SafeTrack
  - a. Methodology
  - b. Results
  - c. Limitations
- 3. Temporary Rhode Island Bus Lane
  - a. Bus Performance
  - b. Compliance
  - c. Limitations
- 4. Lessons Learned & Recommendations