

# Year-Round Yard Waste Collection: Arlington County's Experience



Phil Bresee, Chief, Environmental Management Office, Arlington County Solid Waste Bureau

> MWCoG Recycling Committee September 15, 2016



Metropolitan Washington **Council of Governments** 



• Land area = 26.2 miles

ARLINGTON

- **Population =** ~230,000
- **Households =** ~96,000
  - ~64% of households are apartments or condos served by private haulers
  - ~36% of households are single family style homes served by the County's residential collection program
- 211,000 at-place employees each day
- Educational Attainment = 71% with BS/BA or higher
- Income Levels = \$110,900 per HH; \$84,400 per capita





# **Residential Solid Waste Services**

- Weekly curbside recycling, yard waste and trash collections to 33,100 homes (contracted)
  - HHSWR = \$307.28

ARLINGTON

- On-call collection fee-based services for E-waste, scrap metals and bulk appliances (contracted)
- On-call brush collection
- Mulch pickup & on-call mulch delivery (SWB)
- Self-haul options for CDD materials (to Earth Products Recycling Yard)
- HHM drop-off events





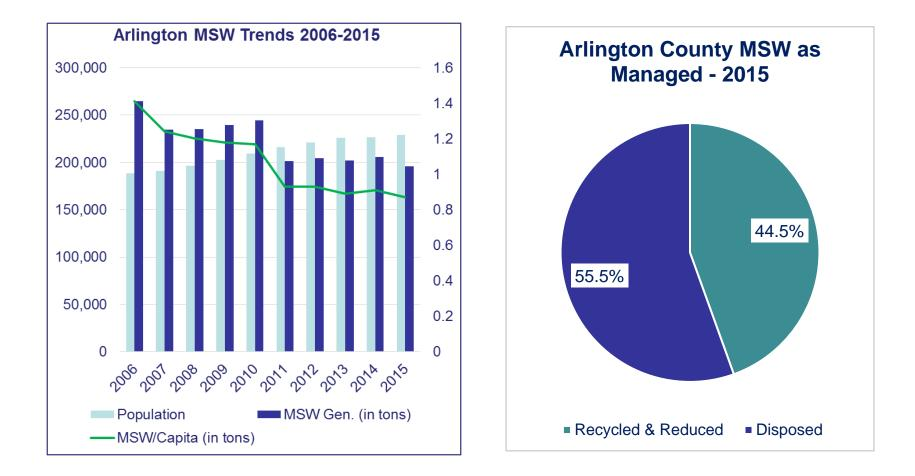
- 20-Year Solid Waste Management Plan (SWMP)
- Adopted by County Board in June of 2004
- 2015 recertification
- Guide for the future growth of the County's solid waste management system
- Provides roadmap for program enhancements over time
- Established recycling rate goals:
  - 37% by 2014
  - 42% by 2019
  - 47% by 2024\*



Department of Environmental Services Solid Waste Bureau 4300 29th Street, South Arlington, Virginia 22206



A R L I N G T O N



~70% of MSW is generated by commercial and multi-family sectors

# **Multi-family & Commercial Recycling**

- Approximately 50% of Arlingtonians live in multi-family housing not eligible for County collections
- Original ordinance became effective 1994 (all businesses)

A R L I N G T O N

- ~1,400 properties required to submit recycling & solid waste plans and be inspected
- Increased to ~6,000 after 2015 code changes, includes:
  - Tenant businesses in multi-unit structures now inspected
  - Co-location requirement
  - Interior bins and exterior bins
- Top compliance challenges:
  - Only 43% with co-location
  - Only 56% with sufficient # of containers
  - 63% meeting education & outreach requirements






Photo courtesy of Portland Oregon Bureau of Planning & Sustainability

#### Multi-family & Commercial Recycling Tools

Recycle



A R L I N G T O N



Developed Online Toolkit Property Managers and Owners:

- Printable sign templates
- Facts sheets
- List of Haulers

Listserv for MF/C property owners/ managers



## **Seasonal Leaf Collections**

ARLINGTON COUNTY, VIRGINIA Leaf Collection Zones (NEW) Stafford.A Old Glebe Bellevue Forest Gulf Branch **Rock Spring** Williamsburg Vorktow eeway Valley Arlington -East Falls Leeway Highland Park - Overlee POTOMAC RIVER Church Heights Knolls Westove Lyon Park Ashton Heights Buckingh Arlington Arlington Fore Glencarlyr Barcroft Aurora Highland Douglas Park Ridge Leaend Leaf Zones Fairlington County Line Potomac River

Leaf Season: -Bag collection (weekly) November-January -Vacuum Collection (2 passes) November-December





#### 2015 Tonnages:

- 659 bagged materials
- 552 vacuum



### **Brush Collection**



- On-call service (paid as part of HSWR)
- Performed by SWB crews
- 5,372 tons in 2015
- Processed at SWB Earth Products Recycling Yard



#### Recycle all organic materials in a closed loop system



#### Recycle and reuse as much inorganic material as possible



Crusher- concrete/asphalt/brick into aggregate



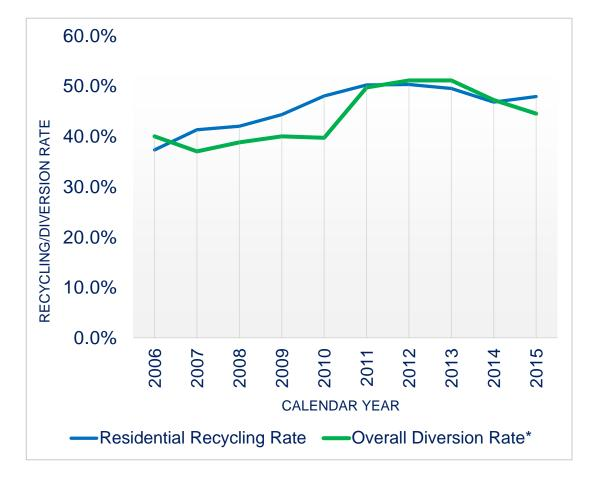
**Trommel- topsoil** 



Dirt shaker-separates clean dirt from aggregate



#### **Recycling & Diversion Rates**

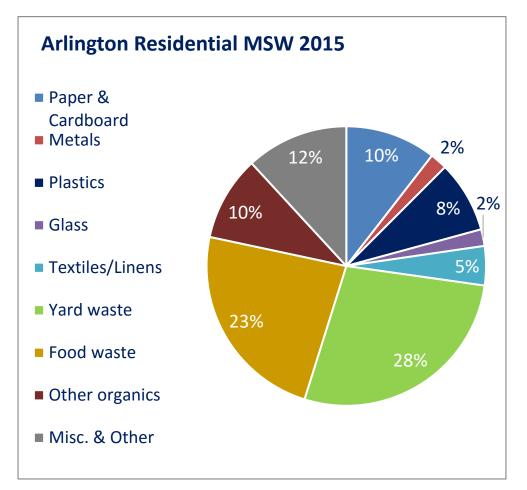


- Leveling off or slight decrease in diversion rates since 2010
- Residential MSW stream changes (light-weighting, less paper, etc.)
- Commercial sector reporting challenges

\*Includes 5% DEQ credits



# **ISO Opportunities**



- Just ~13% of residential MSW made up of bluecart program materials
- Need to target other fractions of waste stream to increase diversion



- Residential collection services contracts rebid in 2014 - yard waste collection pricing sought through RFP
- Pricing from successful proposer (ADS):
  - \$2.83/HH/month

ARLINGTON

- Carts financed through ADS contract (\$57 per cart; \$1.43/HH/year maintenance
- FY 2016 impact of \$33.96 on HSWR
- County Board approval in November, 2015
- Processing contract with Loudoun Composting for \$32 per ton



# **Asking the Customer**

- County surveyed HSWR customers via Survey Monkey:
  - 31,033 customers
  - 4,283 total respondents (evenly spread across County)
  - 70% of respondents indicated increasing recycling rate was important
  - 60 percent supported adding yard waste collections
- Made it easier for County Board to approve program



# **Getting the Word Out**

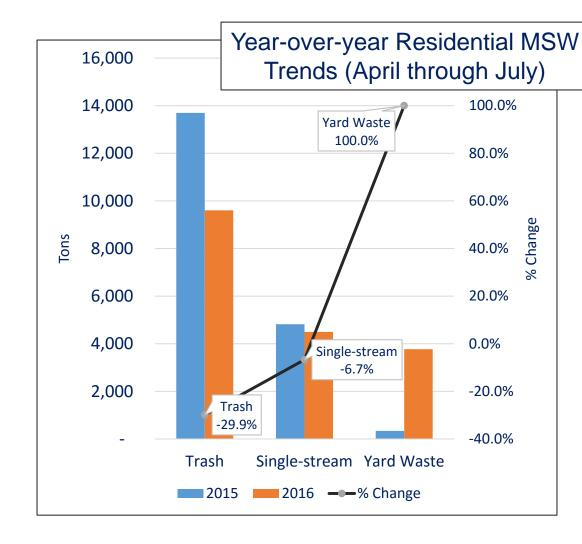
#### ✓ Local press

A R L I N G T O N

- ✓ Direct mail to ratepayers
- ✓ County website
- Direct mail to landscapers & lawn service providers
- February April: carts distribution
- February April: Social media



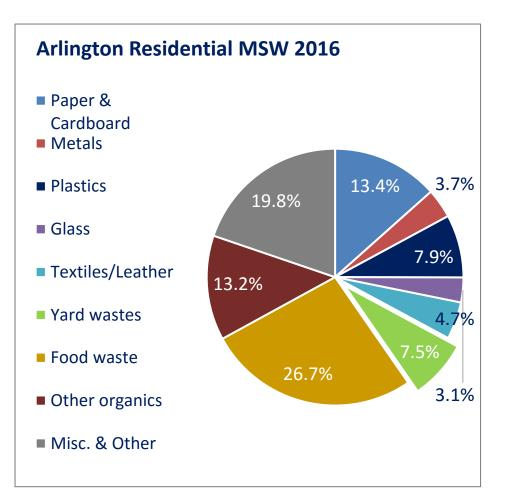
A R L I N G T O N



- 3,430 tons of yard waste collected
  April through July 2016
- Corresponding trash *reduction* of 4,094 tons
- 5.2% reduction in total MSW generation



# **Results Are In!**



- Yard waste now accounts for 7.5% of residential MSW
- Food waste now largest single component
- Projected net fiscal benefit = \$68,300
- Additional tonnages could add 10%+ points to residential diversion rate



## **Next Steps?**

- Success of yard waste program pushing up consideration of food waste collection
- Processing infrastructure & capacity key
- Consideration of other program costs (in-home pails, bags, etc.)
- In-vessel composting unit for special events and schools pilot project



Photo courtesy of Recycling Product News



# **Thank You & Questions!**

Pbresee@arlingtonva.us