

Snow Team Council of Governments

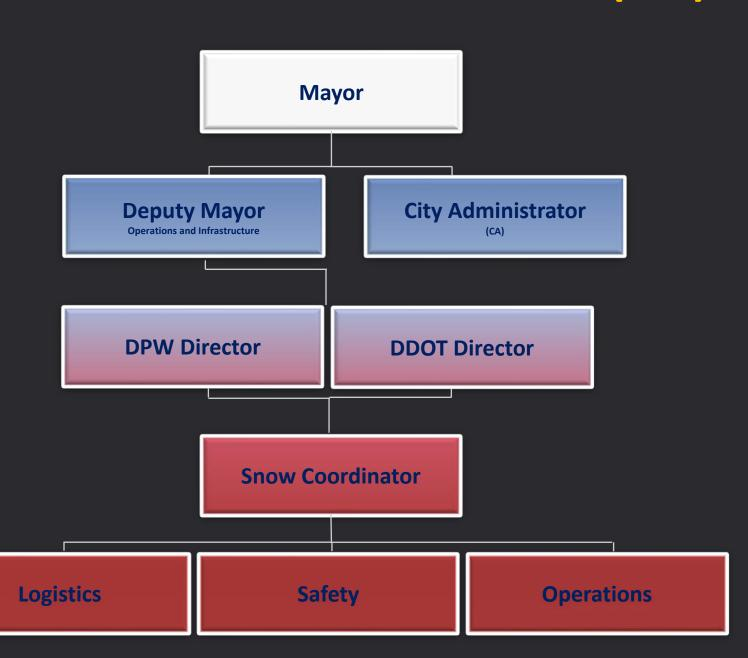
Meeting

Tuesday, October 31, 2023

12:00pm - 2:00pm



Incident Command Structure (ICS)





DPW leads the District Snow Team with support from the **District Department of Transportation** (DDOT) for clearing our streets of snow and ice. We also receive support from multiple District government agencies, including the:

- **Department of General Services** (DGS), which clears snow/ice from around municipal buildings;
- Homeland Security and Emergency Management Agency (HSEMA), which provides coordinative activities for DC government agencies responding to winter storms,
- **Serve DC**, which coordinates volunteer snow shoveling services to homeowners who are seniors and/or living with a disability;
- DC Water and the Office of the State Superintendent of Education, which also provide plow drivers to support the Snow Team.



Snow Operations Key Performance Indicators

		Major Roadways		Major Roadways		Residenti	ial Streets	
Storm Type	Accumulation	SLA (Time from storm end)	Completion Percentage (Passable Streets)	SLA	Completion Percentage (Passable Streets)			
Freezing Rain	Coating	12 Hours	85%	12 Hours	85%			
Snow	0-2 inches	4 Hours	85%	8 Hours	85%			
	2-4 inches	6 Hours	85%	12 Hours	85%			
	4-8 inches	12 Hours	85%	24 Hours	85%			
	8-12 inches	18 Hours	85%	36 Hours	85%			
	12-18 inches	36 Hours	75%	48 Hours	75%			
	Over 18 inches	36 Hours	75%	60 Hours	75%			



Snow Coordination



Snow Mobilization Week

Snow Week 23-24

BATTLE RYTHM DRY RUN

Monday, October 23rd

- Conference Call NWS
- Notification Process
- Email from NWS Graphic to include Graphic by 2 PM

Tuesday, October 24th

- Conference Call NWS
- Snow Team 9:00 AM
- Determine to do Brine Operation
- Reach out to coordinating agencies

Wednesday, October 25th

- Brine Operation Next 24 Hours OPNS
- Final Determination for full activation
- NWS (AM) 9:00 AM
- · CMT call determination
- NWs SNOWTEAM 2:00
 PM

Goal

- Exercise the snow team capabilities from Planning, Execution to Demobilization
- Develop decision point for CMT Calls.

Thursday, October 26th

- Conference Call
- · Brine OPNS Complete
- Operations Plan brief out
- Decision to do a District Snow Emergency
- Snow Call CMT 2:00 PM

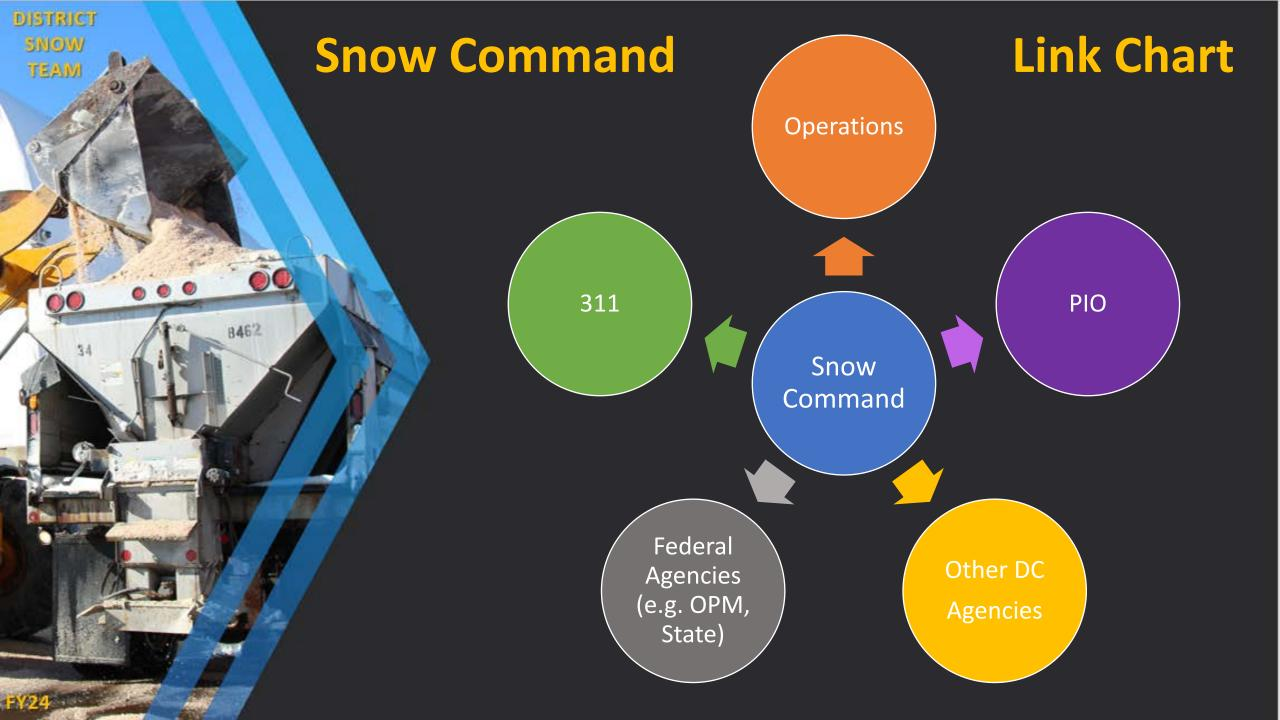
Friday, October 27th

- 0600
- 0700
- 09001100
- 1300
- 1300
- 1500
 NMS 9:00 AM Call

MONDAY TUESDAY WEDNESDAY THURSDAY FRIDAY

Weather Goa

6-8" by Friday with expectation of below freezing temp with an additional 2+ inches predicted for Saturday morning





Operations



Snow Statistics: Mobilization

Legend Heavy Plow- HP Light Plow- LP

Prowl HP 30-35

LP 0

Routes
Serviced:
NHS, Bridges,
Service Roads

Partial HP 43

LP30

Routes Serviced:
DPW: All HP and
2-3 LP routes as
the forecast
dictates

Full HP 93

LP 76

Routes
Serviced:
ALL Routes

Full Augmented

HP 93+TBD

LP 76+TBD

Routes Serviced:

All Routes & based on weather conditions, some routes have multiple trucks on HP routes.



Snow Statistics: DC Vehicles

Snow Fleet Readiness Report

As of: 10/17/2023

DPW Summary					
DPW Vehicle Type w/ Fleet Size	Total Fleet Size	Service d	Remainin g	Need	% Available for Full Deploymen t
DPW: Municipal Heavy Truck (6Wh & 10Wh)	97	78	19	57	137%
DPW: Light Plow Pick-Up	15	14	1	46	30%
DPW: Heavy Front-End Loaders	7	7	0	2	350%
DPW: Backhoe / Bobcat Light Loader	6	6	0	2	300%

DDOT Summary					
Vehicle Type w/Fleet Size	Total Fleet Size	Service d	Remainin g	Need	% Available for Full Deploymen t
DDOT: Municipal Heavy Truck (6Wh & 10Wh)	53	50	3	36	139%
DDOT: Light Plow Pick-Up	26	19	7	30	63%
DDOT: Heavy Front-End Loaders	6	0	6	4	0%
DDOT: Backhoe / Bobcat Light Loader	5	0	5	2	0%

Anti-Icing Program Summary					
Anti-Icing Program Vehicle Type w/ Fleet Size	Total Fleet Size	Service d	Remainin g	Need	% Available for Full Alert
DPW: Liquid Dispensing Truck	5	4	1	9	44%
DDOT: Liquid Dispensing Truck	2	1	1	6	17%
NHS: Liquid Dispensing Truck / Under Contract	5	0	5	5	0%

Total Fleet 227



NON-MOTORIZED TRAILS SECTION







Equipment

- Ventrac SSD Sidewalk
- Ventrac 3400
- Xmark Broom

Bridge/Sidewalks

- DPW 79
- DDOT 79
- NPS 25

Bike Lanes

- 33 miles (protected)
- 76 miles (unprotected)



DC Lane Mile Totals

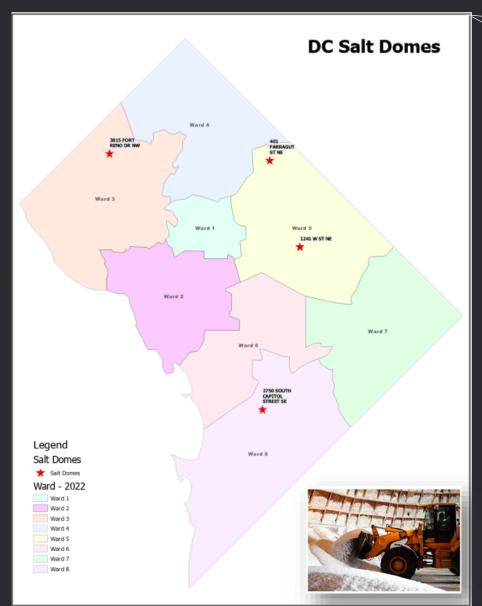
Total Travel Lane Miles 3928

Total Ramp Lane Miles 18

Total Service Road Lane Miles 62

DISTRICT SNOW TEAM B462 FY24

SALT DOMES



Location	Salt Dome Capacity (in tons)
2750 South Capitol St SE	7500
3890 Fort Reno Drive NW	4500
414 Farragut St NE	18,000
Brentwood & W Street NE	12,000
Total	42,000

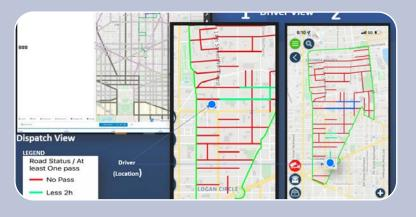


Information Technology



DC Snow Team Technology





Geotab: Municipal Vehicles

Route Completion
Smart Spreaders (Muncie)

EV Streets: Contract Plow Vehicles



DC Executive Snow Team Information Center









Executive Dashboard

 Data from Stormtrak and Geotab

Snow Zone Completion

• Data from Geotab

Snow 311 Requests

• Data from OUC 311

Completion % by Route

 Data from EV Streets and Geotab



DC BIDS



BIDS

Business Improvement Districts will:

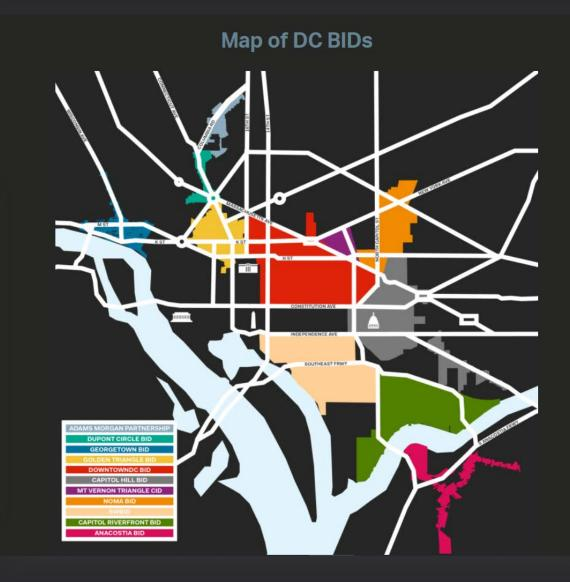
- Pre-treat handicapped ramps, bus stops, curbs and fire hydrants before snow falls
- Clear snow from sidewalks, bus stops and hydrants
- Check storefront and public space, especially of abandoned businesses

The District Snow Team:

Clears streets within the BID areas

DISTRICT SNOW TEAM B462 ADAMS MORGAN PARTNERSHIP **DUPONT CIRCLE BID GEORGETOWN BID GOLDEN TRIANGLE BID** DOWNTOWNDC BID CAPITOL HILL BID MT VERNON TRIANGLE CID **NOMA BID** CAPITOL RIVERFRONT BID **ANACOSTIA BID** FY24 https://www.dcbidcouncil.org/map

BIDs Map





Streateries



STREATERIES

The District Snow Team is working with the Mayor's Office of Nightlife & Culture

and the DC BID Council to ensure streets where Streateries are located are cleared

ot snow and ice.





THE DISTRICT SNOW TEAM IS READY!

Contact information: warnique.west@dc.gov