Item #7

GUARANTEED RIDE HOME

FY 2019 Customer Satisfaction Survey Washington, DC Region

Douglas Franklin Senior Marketing Specialist

Regional TDM Marketing Group December 17, 2019



Survey - Online

	What was the reason for your GRH trip?
	Sick Child
commuter Connections GRH Satisfaction Survey	O Personal Illness
e'd like to know how you feel about our program. Please take a moment to complete this survey. Your sponse is greatly appreciated.	O Unscheduled Overtime
	O Other Emergency
low would you rate the service you received from our iRH trip reservation staff?	Please Provide us with any comments about your
O Poor	experience.
O Fair	
© Good	
© Excellent	
low would you rate the taxi or rental car service?	
O Poor	
D Fair	
D Good	
C Excellent	
	Do you consider your comments to be a: (check all tha
łow would you rate our response time?	apply)
O Poor	
O Fair	Suggestion
O Good	
© Excellent	Complaint
verall how would you rate our GRH service?	General Comment
© Fair	\sim
	Do your comments refer to: (check all that apply)
Good	Taxi or Rental Car Service
O Excellent	Overall Service
Approximately how many minutes did you wait until	Reservation Staff
receiving your ride?	Response Time
	Submit

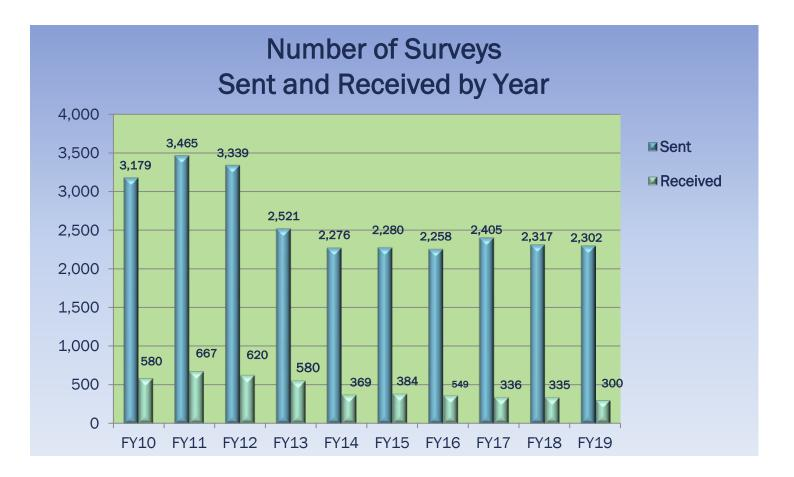


Survey Card

Thank you for using Guaranteed Ride Home (GRH). We'd like to know how you feel about our program. Please take a moment to complete this card and drop it in the mail. Your response is greatly appreciated.								
		Poor	Fair	Good	Excellent			
1.	How would you rate the service you received from our GRH trip reservations staff?					6.	What was the reason for your GRH trip?Sick ChildOvertime	
2.	How would you rate the taxi or rental car service?					7.	 Personal Illness Other Emergency Your name: (optional) 	
3.	How would you rate our response time?					8.	Comments:	
4.	Overall, how would you rate our GRH service?							
5.	Approximately how many minutes did you wait until receiving your ride?			minutes				
1-8	800-745-RIDE • www.commuterconne	ctions.	org	COMM	UTER (CONI	We'll get you home. Guaranteed.	

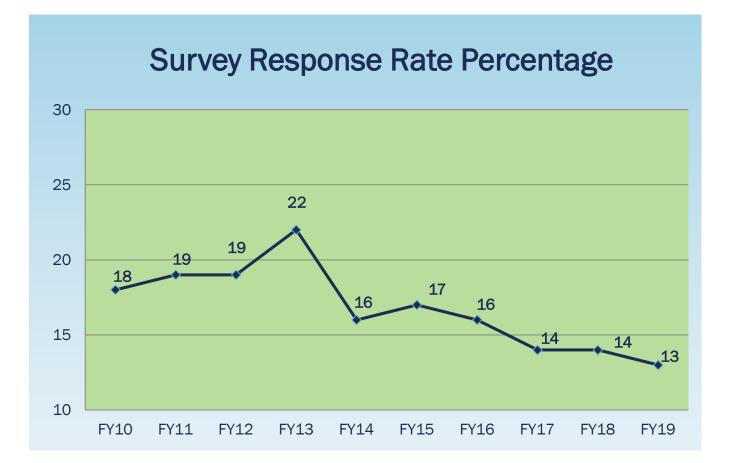


Survey Response Rate





Survey Response Rate



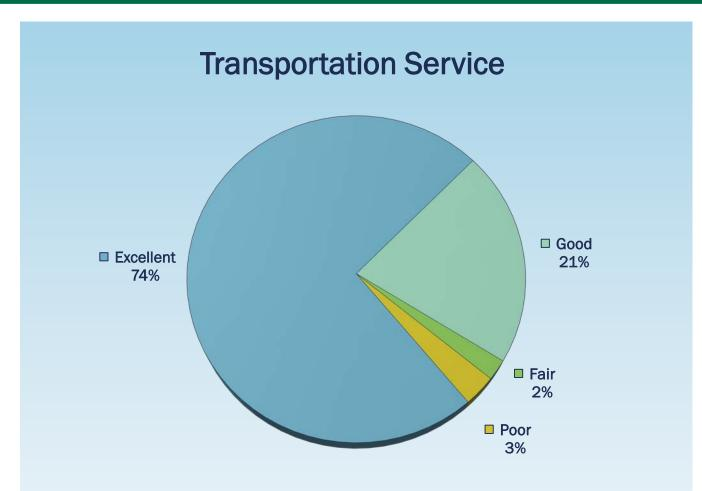


Reservations Staff



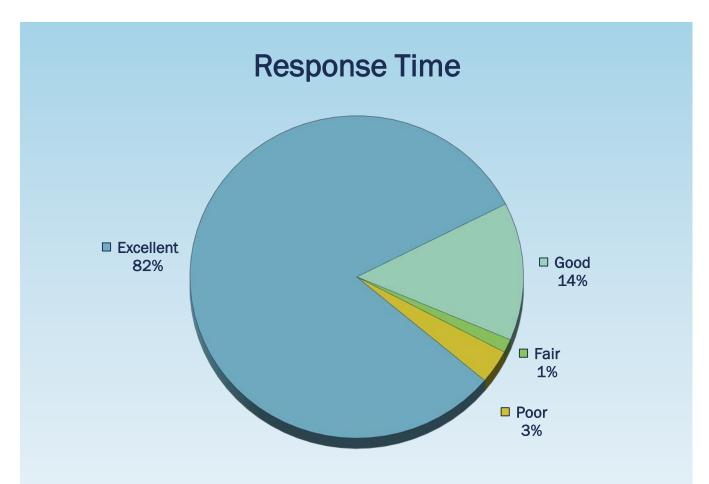


Transportation Service



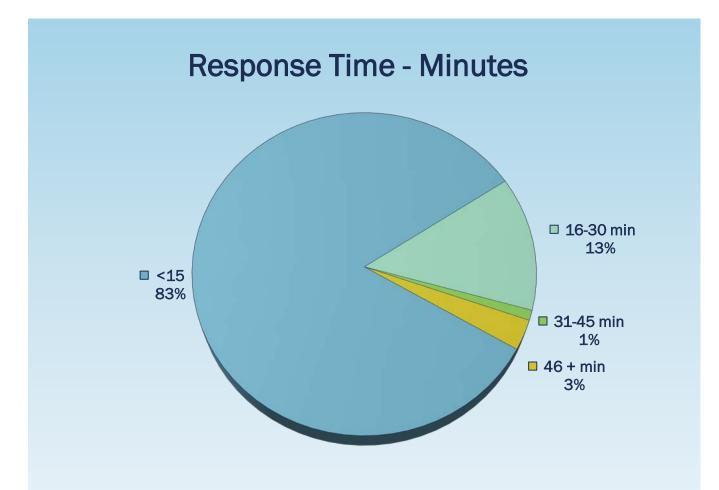


Response Time Rating



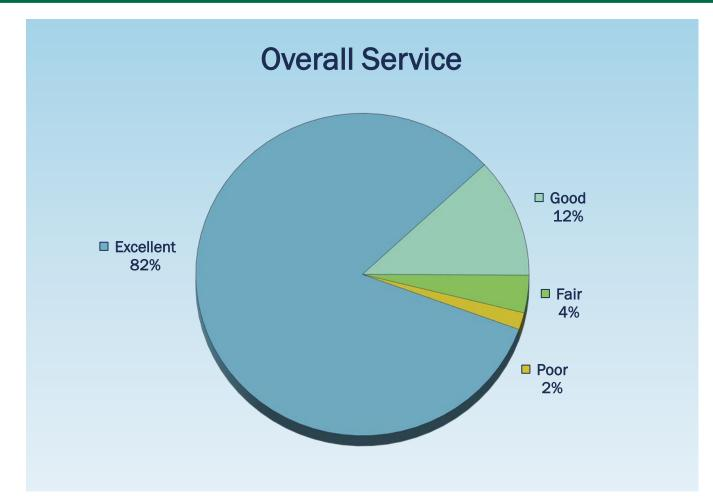


Response Time Minutes



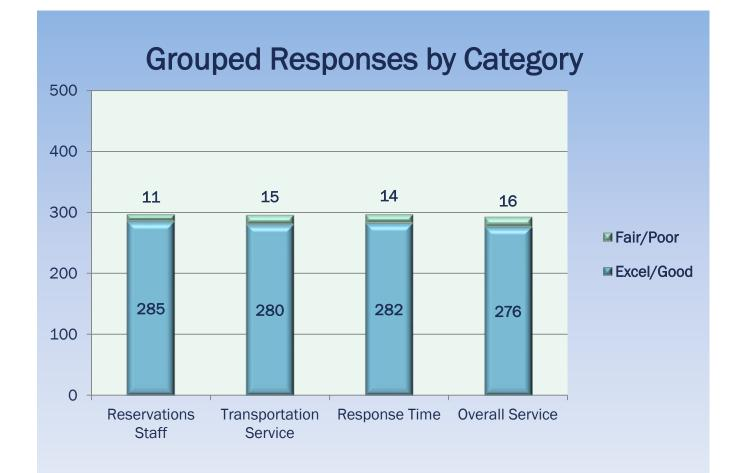


Overall Service



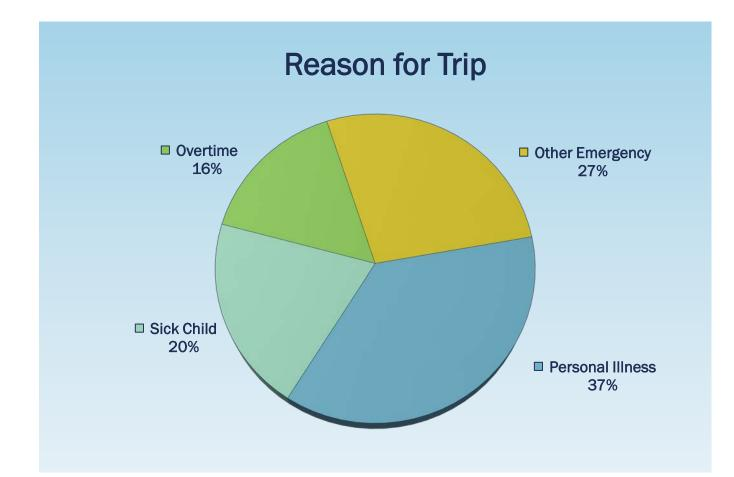


Satisfaction- All Categories





Trip Reason























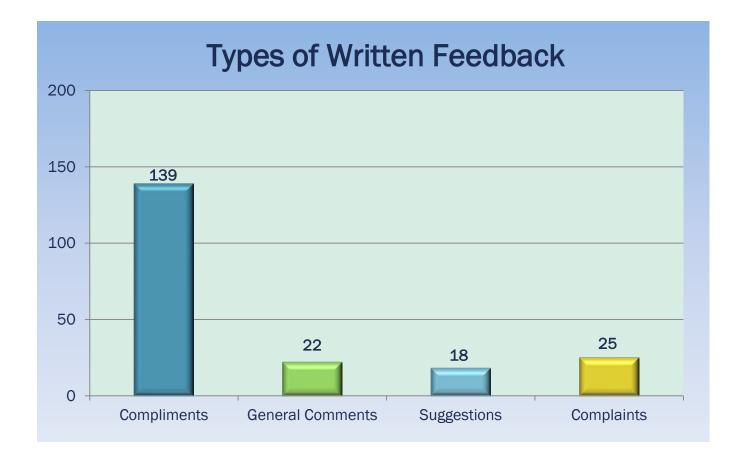




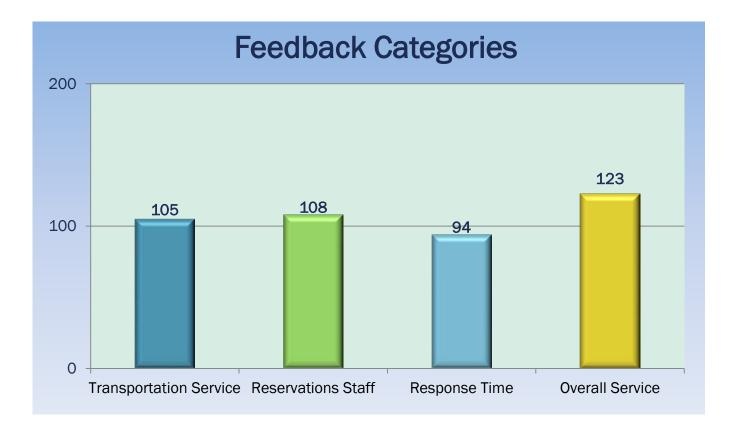


- 208 of 300 respondents (69%) provided written responses
- Vast majority compliments











FY19 Customer Compliments :)

- My experience was excellent, my driver was very courteous and knowledgeable of route. Please keep program.
- Fast, convenient, friendly so happy to have this service available!
- Exceptional customer service and fast response time.
- I was very impressed with the timely response and grateful to be a part of a great service to commuters.
- My daughter was in a horrific auto crash and I had no way to get to my car. Within 10 minutes a taxi was waiting outside. The GRH representative provided outstanding service and offered her sympathy and encouragement.



FY19 Customer Compliments :)

- Absolutely fantastic experience. Having GRH available is a life saver in times like these. The GRH phone rep and taxi driver were both professional, helpful, and expeditious.
- I'm so happy that I signed up for this program. I carpooled and was the not driver and would not have made it to my emergency appointment w/o the program!
- I'm so thankful for this service. I'm very glad it was there for me when I needed it.
- I appreciate the efforts that were taken to ensure that I was provided a ride home during my illness. The timeliness of the service was outstanding.



FY19 Customer Complaints : (

- After picking me up, the driver immediately went to the gas station which caused additional anxiety, as I had received a call from my alarm company about glass breakage at my house.
- Didn't use the E-ZPass lanes (guessing that's too costly for the service.
- Driver was supposed to call me and did not. He left the pickup location and came inside the campus while I ran outside the campus to wait for him at the pickup location. Took 25 minutes longer.
- Driver drove roughly. I was little scared of his driving.



Recap

- 2,302 surveys distributed.
- 13% return rate.
- Overall satisfaction rating 95%.
- Average wait was 13 minutes.
- Personal Illness was most frequent reason for using GRH.
- Written responses from 69% of survey participants.
- Compliments out weighed criticism 5.5 to 1.



Douglas Franklin

Senior Marketing Specialist (202) 962-3792 <u>dfranklin@mwcog.org</u>

commuterconnections.org

Metropolitan Washington Council of Governments 777 North Capitol Street NE, Suite 300 Washington, DC 20002-4290

