

# **Guaranteed Ride Home Customer Satisfaction Survey**

Washington DC Metropolitan Region Fiscal Year 2014

**Draft Report** 

**January 20, 2015** 

We'll get you home. Guaranteed.

National Capital Region Transportation Planning Board Metropolitan Washington Council of Governments



**DATE:** January 20, 2015

**AUTHORS:** Douglas Franklin, TDM Marketing Specialist

Nicholas Ramfos, Director, Commuter Connections

**AGENCY:** The Metropolitan Washington Council of Governments (COG) was

established in 1957 by local jurisdictions to address regional concerns including transportation, growth, housing, environment,

public health and safety. The National Capital Region

Transportation Planning Board (TPB) became associated with COG

in 1966 and serves as the federally designated Metropolitan Planning Organization (MPO) for the region. The TPB prepares plans and programs that the federal government must approve in order for federal-aid transportation funds to flow to the Washington

region.

Commuter Connections is a regional network of transportation organizations coordinated by the TPB. Established in 1974, Commuter Connections offers free commuter services to help both businesses and their employees find the best available commuting options to improve traffic congestion and improve air quality through lower auto emissions. Primary services of Commuter Connections include ridematching for carpools and vanpools, administration of the Guaranteed Ride Home and 'Pool Rewards rideshare incentive programs, marketing of alternative commute options, and coordination of an employer outreach program including telework.

Funding for Commuter Connections is provided by:

District Department of Transportation Maryland Department of Transportation Virginia Department of Transportation United States Department of Transportation

#### **ABSTRACT:**

This report presents results of a survey of all Guaranteed Ride Home trip recipients working in the Washington Metropolitan region during fiscal year 2014 (July 1, 2013 through June 30, 2014). The survey was designed to gauge the level of satisfaction of commuters who utilized the GRH service.

The GRH program was started in 1997 to eliminate a key barrier to using alternative modes; commuter fear of being stranded at the workplace during an unexpected personal or family emergency, or unscheduled overtime.

#### **PUBLICATION:**

The final report once adopted will be published on the Commuter Connections website at <a href="www.commuterconnections.org">www.commuterconnections.org</a> under the About Us, Publications section.

## **TABLE OF CONTENTS**

BACKGROUND AND SURVEY METHODOLOGY	1
SURVEY DESIGN	2
RESPONSE RATES	3
FISCAL YEAR 2014 SURVEY RESULTS	5
WRITTEN RESPONSES	12
COMPARISON TO PREVIOUS FISCAL YEARS	18
RECAP SUMMARY	23
APPENDIX	24

#### **Background**

## **Guaranteed Ride Home Program Description**

The Metropolitan Washington Council of Governments (COG) through its Commuter Connections program, under the auspices of its funders, has operated the Guaranteed Ride Home program (GRH) in the Washington DC Metropolitan region since January 1997. A "commuter insurance" program, GRH is designed to encourage ridesharing and transit usage by providing a way home for qualifying commuters in the case of an unexpected personal/family emergency, or unscheduled overtime when their normal alternative commute mode is not available. Many area workers who consider switching commute modes from Single Occupancy Vehicles to carpools, vanpools, and transit are concerned about being stranded at work if they unexpectedly have to leave before or after standard work hours. GRH eliminates this concern, and encourages carpooling/vanpooling, taking transit, bicycling and walking to work. Commuters who use these transportation modes twice a week are provided with four free GRH rides home per year. Alternative mode commute practices reduce the number of automobiles on the road and help the region toward air quality goals. The GRH program's Participation Guidelines and survey samples used during FY 2014 are provided in the Appendix of this report.

#### **Customer Satisfaction Survey and Methodology**

The Customer Satisfaction Survey for GRH was conducted as an ongoing study each month throughout the fiscal year. All customers who obtained a free ride home through the program during FY14 were provided the opportunity to participate in the survey. Midway through FY09, Commuter Connections began to administer the GRH survey online. Online surveys were employed as they are more expeditious and efficient from an administrative standpoint, and reduce printing and postage costs. Emails are sent on the day following the GRH trip, along with a link to the survey. Customers who have not provided Commuter Connections with an email address, roughly 17%, continue to receive the survey through the U.S. Postal Service. For each ride taken, a postage-paid response card survey along with a cover letter (see Appendix) was sent. The letter informed the commuter of the purpose and voluntary nature of the survey. The online survey email contains a similar message. Both the hard copy and online surveys allow respondents to rate the GRH service and provide comments and suggestions. Some respondents voluntarily provide their name, and with their consent, may be featured in news articles and/or the Commuter Connections web site as testimonials. See appendix for samples of the survey response card and online survey used. Note: some respondents did not answer all questions. As a result, response totals to some questions may not be equal to the total number of survey respondents.

#### **Survey Design**

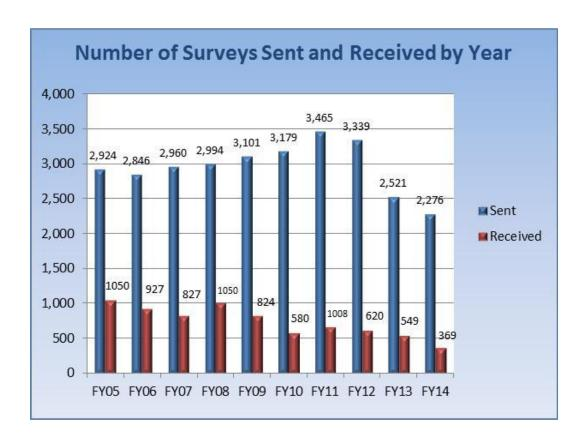
The FY 2014 survey consists of five multiple-choice questions, one fill in the blank and an area for comments. Four questions provide insight into customer opinions regarding various operational functions of GRH and ask respondents to rate aspects of the service by selecting one of four responses—"Poor," "Fair," "Good," or "Excellent." Another multiple choice question asks the reason for the trip, and a fill in the blank question asks respondents to indicate their wait time. The comments area provides an open ended forum to offer specific or general feedback, whether positive or negative.

The performance areas of GRH were addressed by four multiple-choice questions pertaining to: reservations staff; transportation service; response time and overall service. "Reservations staff" refers to the operators who answered telephone calls from commuters requesting GRH service, verified the request in accordance with the official GRH participation guidelines, and arranged the ride for the commuter. These contracted staff are employees of Diamond Transportation Services, Inc., which provided such services under an arrangement with COG. "Transportation service" refers to the modes of transportation (e.g. taxi, rental car service) and the affiliated organizations (e.g. xyz cab company, Enterprise Rent-a-car) that provided the trips from the workplace to the final destination. The types of transportation modes used for the GRH trips were selected by Diamond Transportation based on the type and severity of the emergency, distance traveled, and customer preferences.

## **Response Rates**

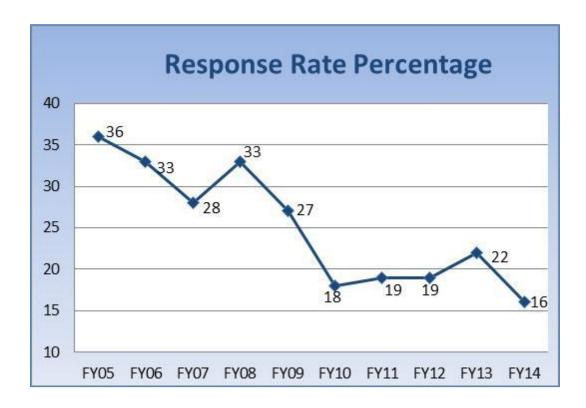
## **Number of Surveys Sent and Received Since Program Inception**

Of the 2,276 surveys distributed in fiscal year 2014, 369 completed surveys were received.



#### **Response Rates in Percentages - All Fiscal Years.**

The response rate in FY14 was 16%, a decrease of 6 points compared to the previous year and at the lowest level ever. The precipitous nine point drop from FY09 to FY10 occurred when the survey changed to an online system. Online surveys are easier to ignore and may be tied up in spam/junk filters. Physical survey cards tend to have more impact. In many households, the volume of emails received has surpassed traditional postal delivery mail. Another plausible reason why there are significantly fewer online responses may be due to the fact that many GRH customers realize that online surveys no longer provide anonymity.



## **Fiscal Year 2014 Survey Results**

This section indicates survey results from the 369 respondents for fiscal year 2014. Combined response numbers for each question may be less than the total number of surveys returned, as not all respondents answered every question.

#### **Reservation Staff**

## **Percentage of Responses Received**

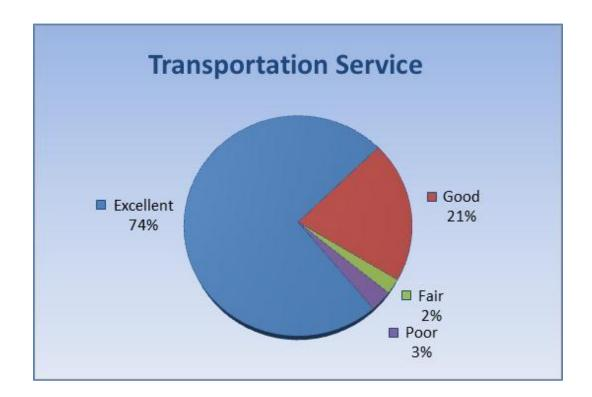
How would you rate the service you received from our GRH trip reservation staff?



## **Transportation Service**

## **Percentage of Responses Received**

How would you rate the taxi or rental car service?



## **Response Time - Rating**

## **Percentage of Responses Received**

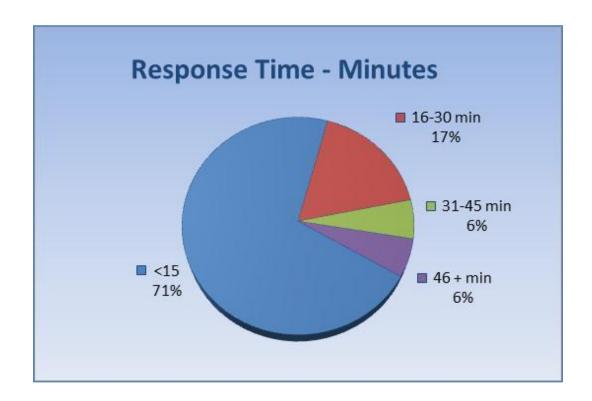
How would you rate our response time?



## **Response Time – Minutes**

## **Percentages of Responses Received**

Approximately how many minutes did you wait until your ride?



Average response wait in FY14 was 17 minutes. The percentage of customers with a wait time of 30 minutes or less was 88%.

## **Overall Service**

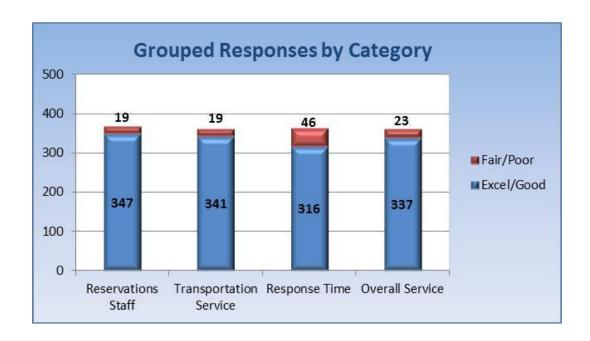
## Percentages of Responses Received

Overall, how would you rate our GRH service?



## **Excellent/Good vs. Fair/Poor: All Questions**

#### **Number of Responses Based on Combined Satisfaction Levels**

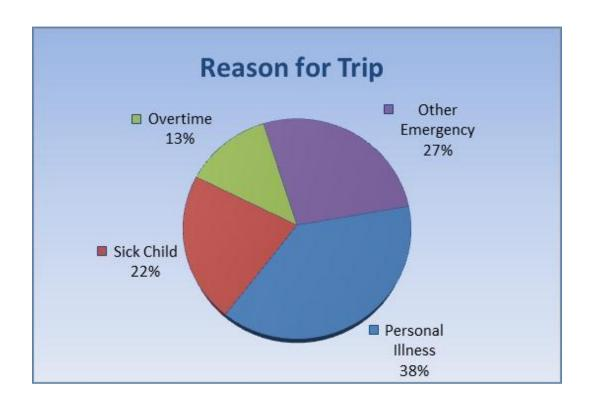


This chart emphasizes the overwhelming favorable ratings (excellent & good) compared to the less favorable ratings (fair & poor). For example, in the first column, 347 respondents gave the Reservations Staff category a favorable rating of either Excellent or Good, noted in the blue area. In contrast, only 19 respondents, shown on top in red, rated the reservations staff with a less favorable "Fair or Poor" response.

## **Reason for Trip**

## **Percentages of Responses Received**

What was the reason for your GRH Trip?

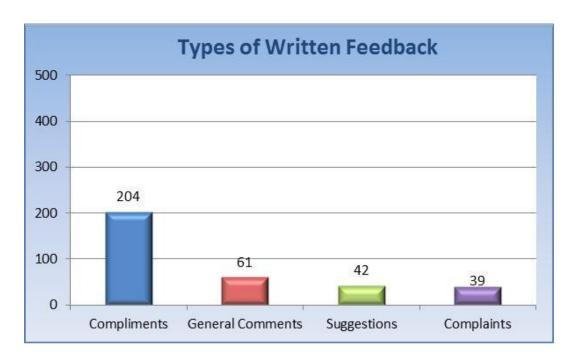


#### Written Responses

In addition to the multiple-choice questions, survey respondents were offered the option of providing written comments. All feedback is valuable for assessing customer attitudes regarding specific service areas, and helps to gauge the general pulse of the program. The total number of written responses equaled 266 out of 369 returned surveys, more than two-thirds (72%) of survey participants.

The open-ended written responses included compliments, suggestions, complaints, and comments. Respondents were allowed to check all that applied, so a significant amount of feedback fell into more than one type of written response category, hence the below chart adds up to more than 266. A respondent may have given a compliment about a specific aspect of the experience coupled with a complaint about a completely separate aspect. For example, "The taxi was quick to arrive but the driver was not hospitable". This example is both a compliment and complaint.

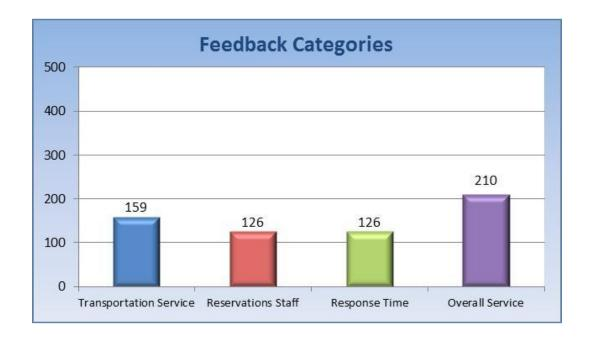
#### **Types of Feedback**



Compliments were given by 204 respondents out of 266 written comments, 77 percent. Compliments were as simple as "thank you", or were lengthy and specific. General Comments were the second most common type of written feedback, followed by Suggestions and Complaints.

#### **Written Feedback Categories**

The vast majority of respondent feedback fell into more than one category, as respondents were allowed to check all that apply, hence the below chart adds up to far more than the 266 who provides written feedback. Respondents were prone to comment about multiple aspects of the service provided. For example, "The reservations staff and taxi driver were kind and helpful, and the driver was already waiting for me outside my office building, it's a wonderful program!" This type of written feedback touches on all four areas; reservations staff, transportation service, response time, and overall service.



Most respondents, 210 who provided written feedback did so by mentioning the service in an overall manner. This was reflective of 79% of the 266 written responses. The transportation service received the second greatest amount of written feedback at 159 (60%). At 126, the reservations staff and response time received an equal number of written response (47%).

## **Compliments**

With 204 survey respondents who provided compliments, positive feedback was overwhelmingly (77 percent) the most prevalent type out of the total 266 written responses received; this measured more than 5 times the rate of complaints. Many were expressions of gratitude for the GRH service. Some commuters explicitly listed GRH as the main reason which allows them to utilize an alternative commute mode. Many of the respondents provided personal stories about how GRH helped them during a crisis situation.

Respondents were permitted to (and frequently did) compliment more than one area of service, therefore the combined response numbers for each area will be more the total number of surveys with compliments.

For example a respondent in the same survey may in their written feedback, compliment both the reservations staff and the taxi cab driver, this is counted as one response for each category.

The vast majority compliments were about Overall Service, followed by the Transportation Service. The breakdown of compliments by category are as follows: 135 of 167 compliments were made about the Overall Service, 81 percent; 90 compliments were made about the Transportation Service, 54 percent; 72 were made about Response Time, 43 percent 70 were made about the Reservations Staff, 42 percent; and. It should also be noted that compliments received regarding the Transportation Service almost exclusively pertained to taxi trips, as only a small percentage of the trips used the rental car service.

Samples of actual compliments from FY14:

- Amazing Service. I do not think you can even describe to people who have not used GRH how great it is.
- I appreciate the fact that there is a GRH program that commuters that take the VRE such as myself can use in case of an emergency.
- I am so grateful! I'm redoubling efforts to encourage fellow bus riders and friends to sign up!
- My daughter is living with type 1 diabetes and it gives me great reassurance to know I can count on the very speedy process you have to ease my mind! Thank you!
- Was very pleased with the response. Everything worked out perfect. I appreciate everyone's help in making this work.
- This was the most amazing service, just as advertised, I had never used it before, but have been yelling from the roof tops since.
- When feeling ill, it's nice to have your service to fall back on.
- Whenever I use this service it is always excellent.

- The guaranteed ride home really saved me. I was home in 1/2 hour to get a sick child.
- Thank you! Without this service I would probably have to drive to work every day just in case I need to get home unexpectedly.
- This was a lifesaver. I was so sick today at work, and it really helped that I was able to go home immediately. Thank you.
- This is the best service for commuters who find themselves stranded. I am so grateful for this arrangement. I don't what I would have done.
- This is an excellent service and has been so helpful to me when needed.
- It gives me the peace of mind that I don't have to drive to work, in case of emergencies, since I have a younger child.
- The phone operator and the cab driver were extremely pleasant and helpful. My husband and child were in a car accident and I had to get to back quickly and safely. The program allowed that to happen.
- The GRH was helpful. I have taken bus, train for a long time, but I recently, registered the program. Thank you.
- An injured child and I am at work, in DC. Too soon for the MARC commuter train. We remembered your service and within 20 minutes I was in a taxi headed back to get to the hospital.

#### **Complaints**

A total of 36 survey respondents provided complaints about the GRH service; 14% out of the 266 written responses. Respondents who complained may have also provided written feedback of other types. For example of respondents who cited a complaint, five also gave a compliment.

Most complaints were about the Transportation Service and Response Time, each receiving 16, 44 percent of the total respondents who provided a complaint; followed by Overall Service and Reservations Staff, each receiving 14 complaints, 39 percent. Complaints received under the Transportation Service category almost exclusively pertained to taxi trips, as a small percentage of trips used the rental car service.

Due to budgetary reasons, some commuters are asked to augment their GRH trip by using transit if available. For example, they may have been asked to take Metrorail to the end of the line and get a taxi from that point. This reduced the distance of the taxi ride and consequently, the cost of the taxi service. Of those who lodged a complaint, this topic was widely unpopular and resulted in having a negative impact on customer satisfaction. This is evident based on the multitude of comments received on the subject.

Sample of actual complaints from FY14:

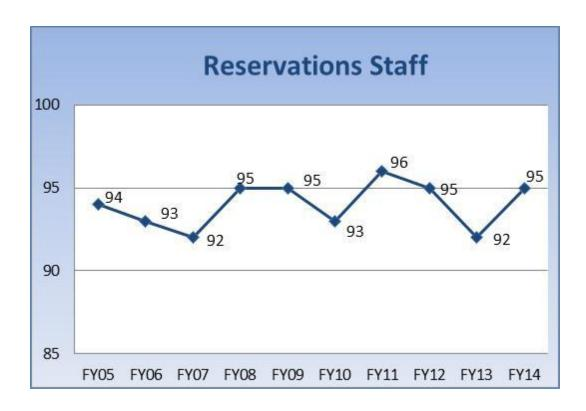
- Pam from GRH was awesome, but the taxi serviced used was terrible. It took them 1 hour to pick me up.
- The driver that Enterprise Car Rental sent to come pick me up could not find my work location. After waiting for over an hour, I made other ride arrangements.
- I don't understand why a taxi cab service from my current work location is not available? Having to use a rental car is not very convenient.
- The taxi smelled very bad from cigarettes and was dirty.
- The driver did not take the HOV lanes as he was advised. We were stuck in more than an hour worth of traffic, it was hot in the vehicle.
- I was taken aback that the driver did not know where he was going, did not have GPS or a traffic monitor in his vehicle?
- being asked to get on Metro at 2:30 and take a train to Springfield and then call Commuter Connections to then order me a taxi takes much too long when you are dealing with potentially a serious problem.
- My driver had neither a GPS nor an EZ-Pass, so I had to keep giving him directions. I was quite ill, so this wasn't too good. However, he tried hard.

- I have used this service in the past and its always been an acceptable experience. The cab battery died. I called the service rep again and I had to explain to her numerous times the situation till she finally agreed that I shouldn't be charged an extra ride since the cab that was sent out to me was disabled.
- I should have been put in a cab and not a rental car. Sometimes in an emergencies people are too upset to be able to drive themselves.
- The dispatcher requested I call back when at the metro station. When I did that, I was told that the taxi would arrive at Greenbelt Metro within 15 minutes. The taxi finally arrived after 45 minutes.
- The taxi driver was a nightmare. He drove looking over his shoulder talking to me almost getting into an accident at least 3 times. The last one right before the turn into the park and ride area when he wasn't paying attention and slammed on his breaks.
- The driver told me he drove a cab because he was convicted of selling drug and that was all he could do then preceded to hand me his business card for his personal insurance business.

## **Comparison to Previous Fiscal Years**

#### **Reservations Staff**

Percentage of Responses with Favorable Ratings (Excellent and Good) How would you rate the service you received from our GRH trip reservations staff?



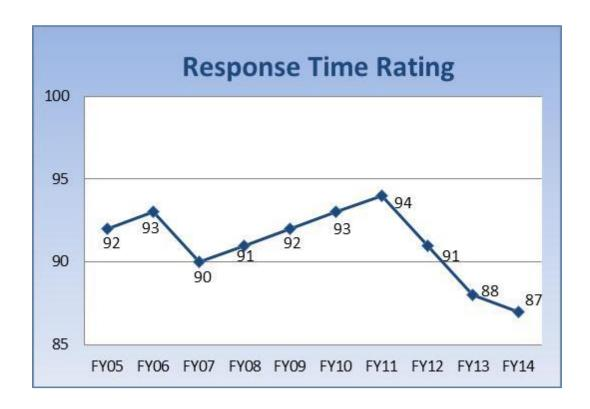
## **Transportation Service**

How would you rate the taxi or rental car service?

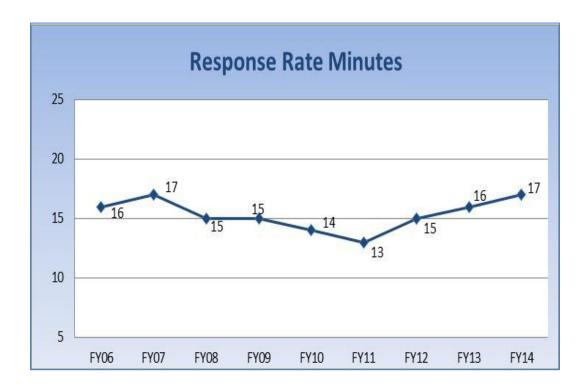


## **Response Time**

Percentage of Responses with Favorable Ratings (Excellent and Good) How would you rate our response time?



## **Average Response Time – Minutes**



FY06 was the first year Average Response Time was added to the survey.

#### **Overall Service**

Percentage of Responses with Favorable Ratings (Excellent and Good) Overall, how would you rate our GRH service?



The theory behind the drop of five percentage points in the overall satisfaction rating from FY12 to FY13 is attributed to a strict short-term enforcement of a long standing GRH program policy. Due to budgetary reasons at the time, GRH customers were required to augment their trips by using Metrorail for the first leg of their journey. This time inconvenience was felt as a significant downgrade and had a negative effect on customer satisfaction.

Although in FY14 customers were still asked to use transit in tandem with a taxi, it was not enforced to the extent that it was previously. Relaxing this requirement had a significant positive effect on customer satisfaction.

## **Recap Summary**

Of the 2,276 surveys distributed in fiscal year 2014, 369 or nearly 16 percent of surveys were completed. The vast majority, 94% of the survey respondents were pleased with the overall GRH service. Written responses were entered on more than two-thirds (72%) of the returned surveys, the overwhelming majority of which (77%) contained compliments. Compliments outweighed criticism more than 5 to 1. For every category, good or above ratings were given by 87% or more of the respondents. Average response wait was 17 minutes and 88% waited 30 minutes or less.

## **Appendix**

### Sample Cover Letter Sent with Survey Card



#### Dear Commuter:

Thank you for using the Commuter Connections Guaranteed Ride Home (GRH) program in September. As a standard practice, we send out survey cards to all of our customers, in order to determine their level of satisfaction with this free service. Your feedback will help us gauge the program's continued value and also help improve and better serve commuters in the Washington metropolitan area.

Please take just a moment to complete the enclosed survey card and simply drop it in the mail within 10 days, no postage necessary!

Please note, your answers to the survey should only reflect your <u>September 2008</u> GRH trip. If you have again used the GRH service after September 30, 2008, you will receive a separate survey card for that trip.

For the latest Guaranteed Ride Home participation guidelines, or if you would like information about other Commuter Connections services, please visit our web site at www.commuterconnections.org, or call us at 1-800-745-7433.

Thank you for using an alternative method of transportation to get to work and for supporting the Guaranteed Ride Home program. Your efforts help to reduce traffic congestion and improve the air we breathe.

Please be sure to tell your co-workers and neighbors to sign up for the free Guaranteed Ride Home program at <a href="https://www.commuterconnections.org">www.commuterconnections.org</a>.

Happy Commuting!

#### **COMMUTER CONNECTIONS**



METICIPATION WASHINGTON COUNCIL OF GOVERNMENTS 227 NORTH CAPITOLITYFET NET SIJE 900 WASHINGTON D.C. 20002-2239

THE COMMUTER INFORMATION SOURCE FOR MARYLAND, VIRGINIA AND THE DISTRICT OF COLUMBIA





#### Sample Survey Response Card





## **Sample Online Survey**

	ections GRH Satisfaction Survey feel about our program. Please take a moment to complete this survey. Your ated.
How would you rate th GRH trip reservation st	ne service you received from our taff?
O Poor	
O Fair	
○ Good	
O Excellent	
How would you rate th	e taxi or rental car service?
O Poor	
O Fair	
Good	
O Excellent	
How would you rate o	ur response time?
O Poor	
O Fair	
Good	
O Excellent	
Overall how would you	ı rate our GRH service?
OPoor	
O Fair	
Good	
O Excellent	

What was the reason for your GRH trip?	
O Sick Child	
O Personal Illness	
O Unscheduled Overtime	
Other Emergency	
Please Provide us with any comments abo	out your GRH
experience.	A
	<u>\\</u>

Do you consider your comments to be a: (check all that apply)
Compliment
□ Suggestion
Complaint
General Comment
Do your comments refer to: (check all that apply)
☐ Taxi or Rental Car Service
Overall Service
Reservation Staff
Response Time
Submit

## **Survey Response Table**

Survey Questions	Responses	FY08	FY09	FY10	FY11	FY12	FY13	FY14
GRH Trip Reservations Staff	Excellent	78%	80%	81%	84%	80%	71%	76%
	Good	17%	15%	12%	12%	15%	20%	19%
	Fair	3%	3%	4%	2%	3%	6%	3%
	Poor	2%	2%	4%	2%	2%	3%	2%
Taxi or Rental Car Service	Excellent	71%	74%	72%	75%	71%	70%	74%
	Good	22%	20%	21%	20%	23%	20%	21%
	Fair	5%	3%	4%	3%	4%	7%	2%
	Poor	2%	3%	2%	2%	2%	3%	3%
Response Time	Excellent	74%	78%	76%	82%	77%	70%	73%
	Good	17%	14%	16%	12%	14%	18%	14%
	Fair	4%	4%	4%	4%	5%	7%	7%
	Poor	5%	4%	4%	2%	4%	5%	6%
Overall GRH Service	Excellent	77%	79%	81%	84%	80%	73%	73%
	Good	18%	17%	14%	12%	16%	18%	20%
	Fair	4%	3%	3%	3%	2%	5%	4%
	Poor	1%	1%	2%	1%	2%	4%	3%

In some cases, rounding may cause categories to not add up to 100%.

## WASHINGTON METROPOLITAN AREA GUARANTEED RIDE HOME PROGRAM PARTICIPATION GUIDELINES

Guidelines are subject to change without notice.

Call 1-800-745-7433 or visit www.commuterconnections.org for current Participation Guidelines.

- 1. Commuters must be officially registered with Commuter Connections before using the Guaranteed Ride Home service. Commuters must provide the supervisor name and phone number and at least two (2) phone numbers (home/cell and work) in order to register for GRH service. Registered commuters are those who have received an official registration letter and GRH ID card from Commuter Connections. Commuters who have not been officially registered may use the GRH service one time, providing they meet all other eligibility criteria. This is referred to as a "one-time exception." Any commuter granted a one-time exception must officially register *before* additional GRH trips are granted. Registered and one-time exception commuters must be carpooling, vanpooling, taking transit, bicycling, or walking to their site of employment at least two (2) days per week <u>and</u> on the day they use the GRH service. GRH is only available to people commuting to and from work.
- 2. Commuters must call Commuter Connections and receive authorization from Commuter Connections prior to using the GRH service. Commuter Connections will issue an authorization number(s) to the commuter to approve a GRH trip. Commuters will not be reimbursed for trips not authorized by Commuter Connections. After approval, Commuter Connections will make the GRH trip arrangements for the commuter and, if necessary, provide instructions on how and where the GRH transportation provider will pick up the commuter. Commuter Connections is equipped to provide wheelchair accessible transportation as part of the GRH service as needed.
- 3. Registered commuters may use the GRH program up to four (4) times annually from their official registration date. Commuters who received a one-time exception then officially register with Commuter Connections may use the GRH service three (3) more times within 12 months from the date of their one-time exception GRH trip. The GRH trip credits are non-transferable.
- 4. Commuters must re-register annually to maintain their GRH registration. Commuters must contact Commuter Connections to re-register and update their registration information.
- 5. The GRH program may only be used in cases of <u>unexpected</u> personal or family emergency, <u>unexpected</u> illness, or <u>unscheduled</u> overtime. Cases in which the GRH program <u>cannot</u> be used include, but are not limited to the following: previously scheduled medical appointments, trips to the hospital or emergency room for a commuter that needs medical attention, personal errands, transit service disruptions and/or delays, business related travel, working late without a supervisor's request, weather emergencies, any type of building closings or evacuations, and natural disasters.

- 6. Requests to use the GRH program because of unscheduled overtime must be made *before* the commuter's registered work end time, *and* a supervisor's verification will be required at the time of the request.
- 7. GRH service is available between 6:00 a.m. and 10:00 p.m., Monday through Friday, except designated program holidays and any planned and/or unplanned Federal Government office closings. *GRH TRIPS MUST BE TAKEN BEFORE 10:00 P.M* to ensure that the commuter has received their ride. Designated program Holidays include: New Year's Eve, New Year's Day, Birthday of Martin Luther King Jr., Washington's Birthday, Memorial Day, Independence Day, Labor Day, Columbus Day, Veteran's Day, Thanksgiving Day, Day after Thanksgiving, Christmas Eve, and Christmas Day.
- 8. To be eligible, a commuter must be physically working in the following areas in Washington, D.C. or Baltimore, MD. The area includes the District of Columbia, the Maryland counties of Anne Arundel, Baltimore, Calvert, Carroll, Cecil, Charles, Frederick, Harford, Howard, Montgomery, Prince George's, and St. Mary's; the City of Baltimore, and the Virginia counties of Arlington, Fairfax, Loudoun, and Prince William; and the City of Alexandria as well as all cities within the aforementioned counties.
- 9. Eligible commuters can live anywhere inside the areas listed in Guideline #8 or in any of the following areas: Allegany, Caroline, Dorchester, Kent, Queen Anne's, Talbot or Washington counties in Maryland; and Caroline, Clarke, Culpeper, Fauquier, Frederick, King George, Lancaster, Madison, Northumberland, Orange, Page, Rappahannock, Richmond, Shenandoah, Stafford, Spotsylvania, Warren, or Westmoreland counties, the City of Fredericksburg, or the City of Winchester in Virginia; and Berkeley, Hampshire, or Jefferson County in West Virginia; and Adams, Franklin, or York counties in Pennsylvania. Any residence outside of the above-mentioned areas will be considered on a case-by-case basis.
- 10. All GRH trips must originate from the commuter's <u>work location</u>. Depending on the nature of the emergency, and home and work locations, a commuter using the GRH service may be required to use a taxi, car rental, transit, or any combination of these services to reach their destination point. Commuter Connections will determine the type of service used and will issue a valid GRH authorization number at that time.
- 11. Commuter Connections will pay for one vendor service and/or one transit service per request. If the GRH trip uses a taxi, Commuter Connections will pay for all charges, excluding gratuity, to the destination. **The commuter is responsible only for tipping the taxi driver.** Cancellation on the part of the commuter of a GRH trip may count as one of the four annual trips.

If a transit option is used for part of the GRH trip, the commuter will be mailed a transit reimbursement voucher. The transit reimbursement voucher must be submitted back to Commuter Connections within thirty days of transit use in order for payment to be made. Please allow 45 days for reimbursement. A commuter's supervisor must sign the transit

voucher for any trip granted because of unscheduled overtime in order for the reimbursement to be issued.

If the GRH trip is made by rental car, the commuter is responsible for signing a standard rental agreement, showing a valid driver's license, proof of insurance, providing a credit card number for collateral, returning the rental car within a 24-hour period, and the following charges: gasoline refueling charges, taxes, purchase of insurance (if necessary), and additional rental charges if auto is not returned within a 24-hour period (unless Commuter Connections has given prior approval for additional rental time). The commuter will be responsible for any loss or damage to the rental car.

12. GRH is a free service provided by Commuter Connections at the Metropolitan Washington Council of Governments (COG). COG will use its best efforts to provide the Guaranteed Ride Home in accordance with the guidelines shown above. By requesting assistance from the Guaranteed Ride Home program, the participant in the program explicitly acknowledges that COG assumes no liability for the timeliness of the GRH participating vendor(s) or any accidents that may occur on the conveyance.

07/16/10