

# Overview of the 2002 Periodic Emissions Inventory

MWAQC Technical Advisory Committee May 14, 2004

#### Overview

- Background of PEI
- Contents of 2002 PEI
- Comparison to 1990 Base Year Inventory
- Comparison to 2002 Projection Inventory (Severe Area SIP)
- Next Steps

## Background

- PEI A Clean Air Act requirement for Nonattainment areas
- Actual emissions inventories developed on a three-year cycle for submission to EPA.
- Last PEI for Washington, DC-MD-VA NNA was submitted in 1999.
- These inventories include emissions of ozone precursor compounds (VOC & NOx) and carbon monoxide.
- Data submitted in NIF3.0 format to EPA.

## Purpose

 States of Maryland, Virginia and the District and EPA will be using the 2002 emissions inventories as the baseline inventories for 8-hour ozone and PM2.5 air quality standards attainment plans and attainment demonstration modeling purposes.

#### **Estimated Actual Emissions**





MOBILE 6.2 and Travel Demand Model v. 2.1C

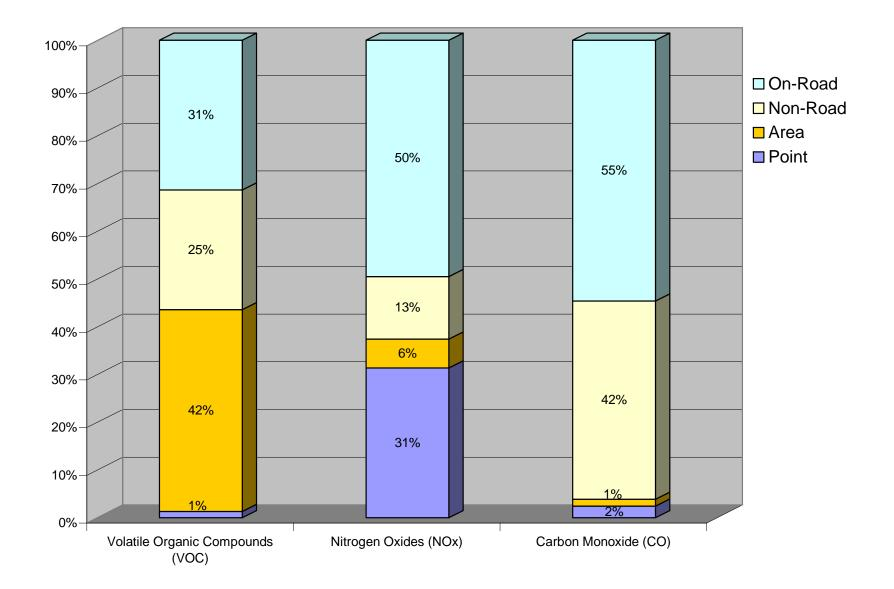


Per Capita Emission Factors Round 6.3 Forecasts

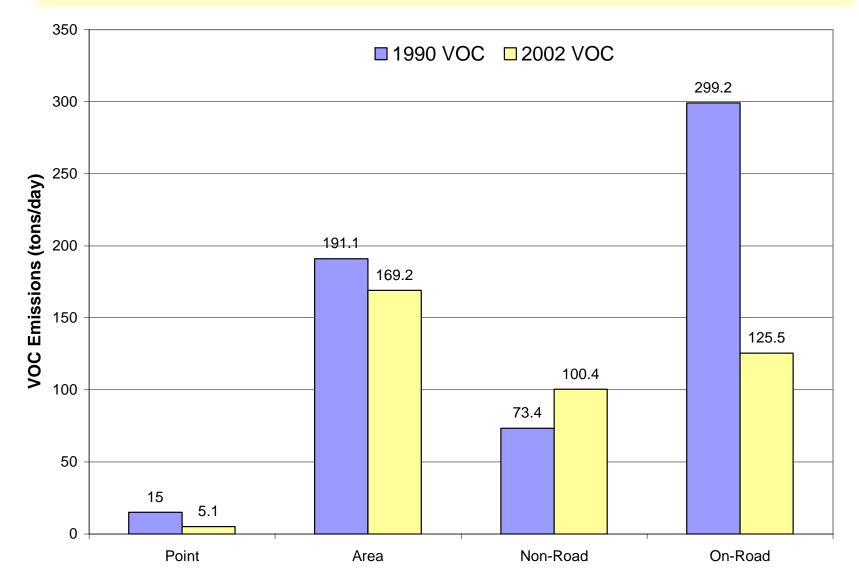


EPA NONROAD Model

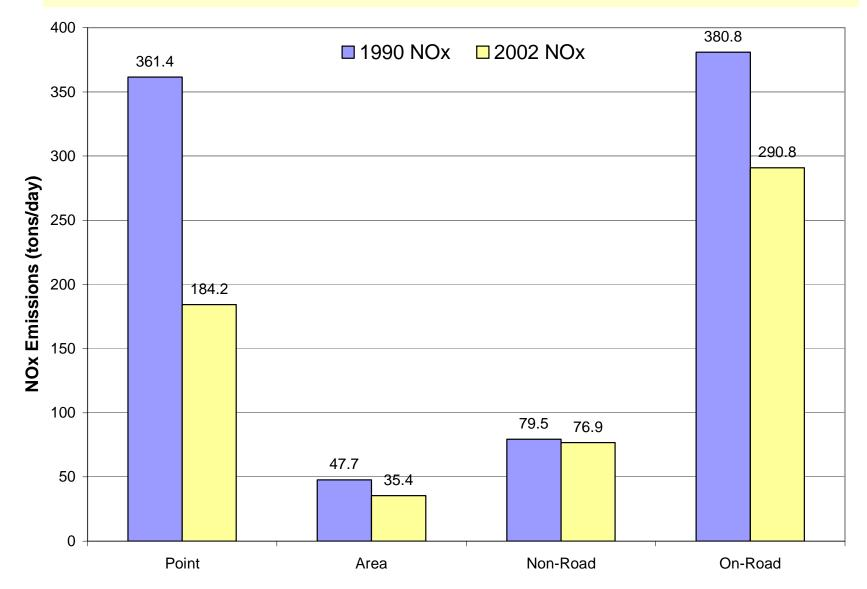
### 2002 Emissions by Source Sector



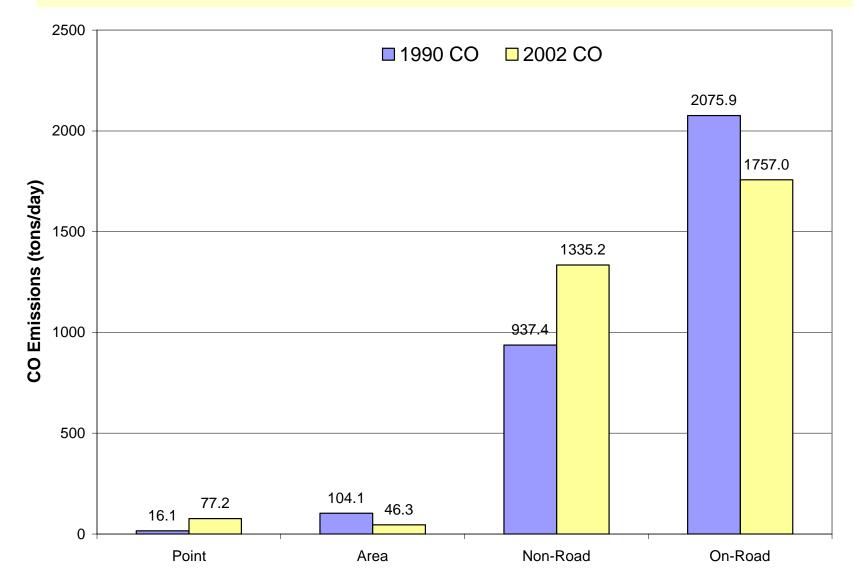
#### VOC Emissions: 1990 vs. 2002



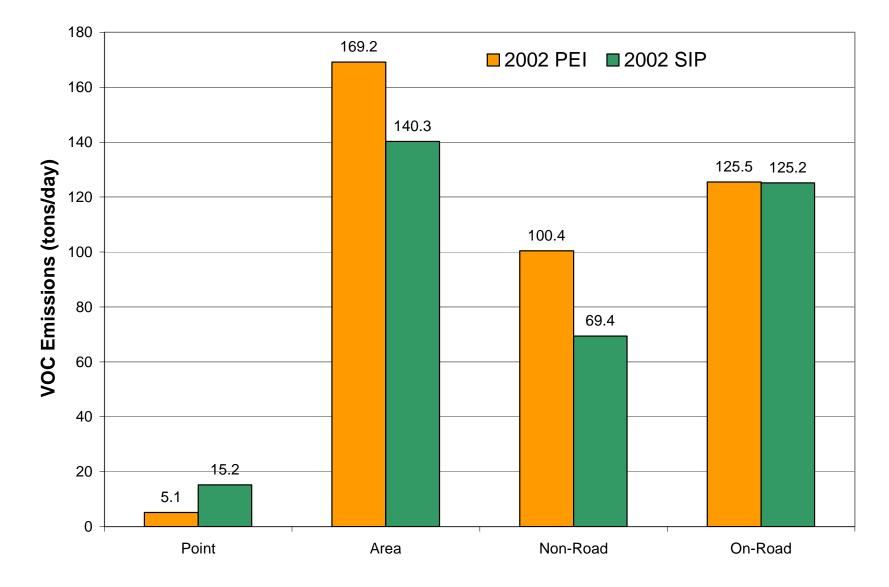
#### NOx Emissions: 1990 vs. 2002



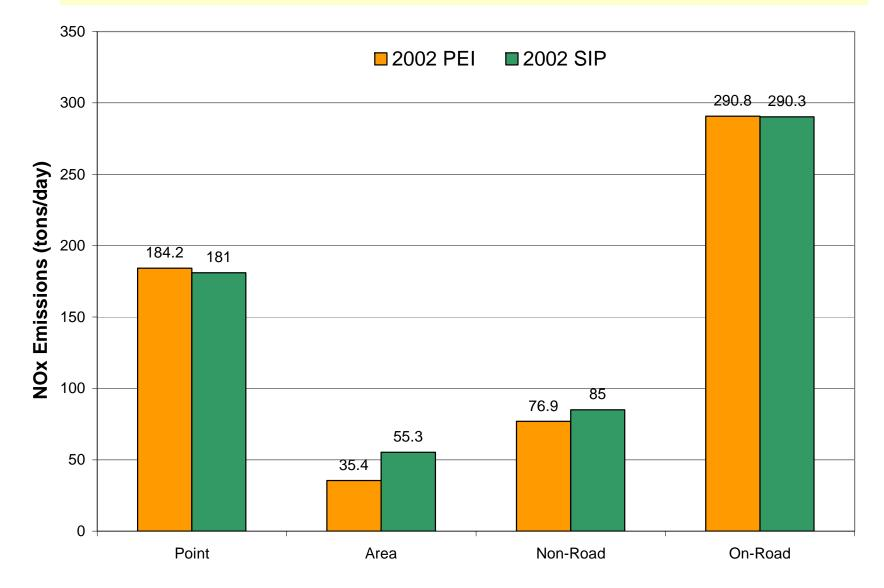
#### CO Emissions: 1990 vs. 2002



# VOC Emissions in the SIP and PEI



## NOx Emissions in the SIP and PEI



#### Next Steps

#### MWAQC review May 26

#### States submit to EPA by June 1

